Who do Canadians want to lead their party in the next election: Poilievre 31 per cent, Trudeau 20 per cent.





The research gauged views on preferred leaders for the Liberal and Conservative parties in the next federal election.

Nanos conducted an RDD dual frame (land- and cell-lines) hybrid telephone and online random survey of 1044 Canadians, 18 years of age or older, between September 2^{nd} to 4^{th} , 2023 as part of an omnibus survey. The margin of error for this survey is ± 3.0 percentage points, 19 times out of 20.

The research was commissioned by the Globe and Mail and was conducted by Nanos Research.

Key Findings



Canadians continue to prefer that the Liberals have a different leader than Justin Trudeau in the next election

Canadians are over twice as likely to prefer someone else (55%) rather than Justin Trudeau (20%) to lead the Liberals in the next federal election (51% and 22%, respectively in December 2022). Close to one in five had no preference (19%, 17% in December 2022).



Under one in two Canadians prefer that the conservatives have a different leader in the next election

Over four in ten Canadians (48%, 45% in December 2022) prefer that the Conservatives have someone other than Pierre Poilievre leading them in the next election, while just over three in ten prefer Pierre Poilievre (31%, 30% in December 2022). Under one in five have no preference (16%).

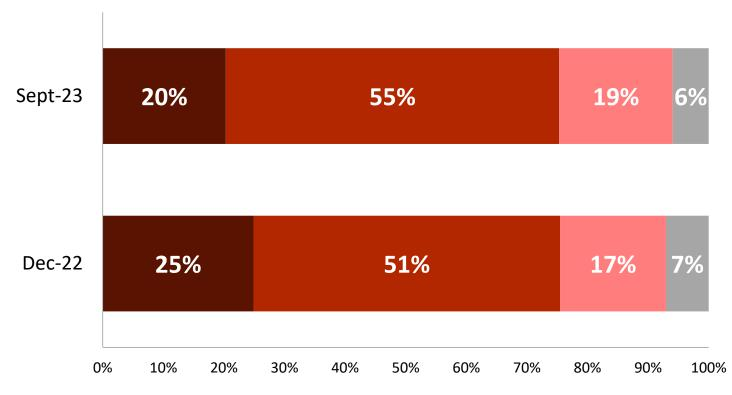


Canadians continue to be over twice as likely to prefer someone else rather than

Justin Trudeau to lead the

Liberals in the next federal election.

Preferred leader of the Liberal Party for next election



- That Justin Trudeau be the leader of the federal Liberal Party in the next election
- That the Liberals have someone other than Justin Trudeau leading them in the next election
- No preference
- Unsure

Source: Nanos Research, RDD dual frame hybrid telephone and online random survey, September 2nd to 4th, 2023, n=1044, accurate 3.0 percentage points plus or minus, 19 times out of 20.



^{*}Weighted to the true population proportion.

^{*}Charts may not add up to 100 due to rounding.

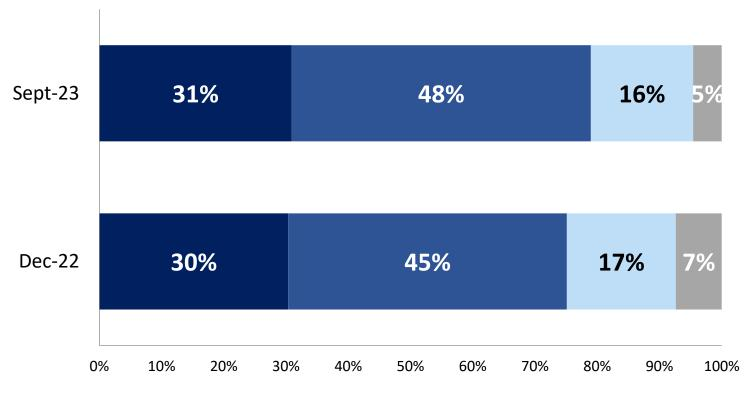
Preferred leader of the Liberal Party for next election – By demographics

That Justin Trudeau be the leader of the federal Liberal Party in the next election										
Atlantic (n=90)	Quebec (n=252)	Ontario (n=350)	Prairies (n=209)	BC (n=143)						
18.9%	24.2%	17.3%	19.6%	23.8%						
Men (n=504)	Women (n=537)	18 to 34 (n=174)	35 to 54 (n=396)	55 plus (n=474)						
19.1%	21.4%	18.6%	22.5%	19.7%						
Tha	t the Liberals have someone o	ther than Justin Trudeau lead	ling them in the next electior	1						
Atlantic (n=90)	Quebec (n=252)	Ontario (n=350)	Prairies (n=209)	BC (n=143)						
60.5%	50.3%	57.7%	59.1%	47.5%						
Men (n=504)	Women (n=537)	18 to 34 (n=174)	35 to 54 (n=396)	55 plus (n=474)						
58.4%	51.9%	55.5%	55.0%	54.7%						



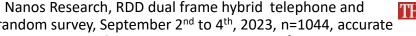
Consistent with December 2022, just under one in two Canadians prefer someone else to lead the Conservatives in the next election, while just about three in ten prefer Pierre Poilievre to be the leader.

Preferred leader of the Conservative Party for next election



- That Pierre Poilievre be the leader of the federal Conservative Party in the next election
- That the Conservatives have someone other than Pierre Poilievre leading them in the next election
- No preference
- Unsure

Source: Nanos Research, RDD dual frame hybrid telephone and online random survey, September 2nd to 4th, 2023, n=1044, accurate 3.0 percentage points plus or minus, 19 times out of 20.







^{*}Weighted to the true population proportion.

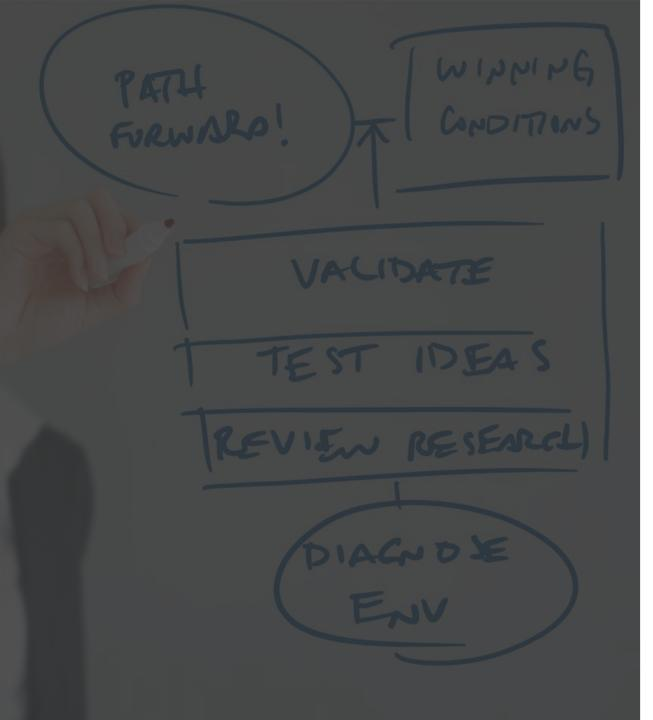
^{*}Charts may not add up to 100 due to rounding.

Preferred leader of the Conservative Party for next election – By demographics

Q – Thinking of the next federal election and the leadership of the Conservative Party of Canada what would you prefer? [ROTATE]

Atlantic	Quebec	Ontario	Prairies	ВС
(n=90)	(n=252)	(n=350)	(n=209)	(n=143)
26.7%	18.5%	29.8%	50.1%	32.3%
Men	Women	18 to 34	35 to 54	55 plus
(n=504)	(n=537)	(n=174)	(n=396)	(n=474)
40.5%	21.9%	34.5%	31.6%	28.0%
That th	e Conservatives have someon	e other than Pierre Poilievre	leading them in the next elec	tion
Atlantic	Quebec	Ontario	Prairies	ВС
(n=90)	(n=252)	(n=350)	(n=209)	(n=143
55.7%	49.3%	53.9%	33.5%	44.5%
Men	Women	18 to 34	35 to 54	55 plus
(n=504)	(n=537)	(n=174)	(n=396)	(n=474)





Nanos conducted an RDD dual frame (land- and cell-lines) hybrid telephone and online random survey of 1,044 Canadians, 18 years of age or older, between September 2nd and 4th, 2023 as part of an omnibus survey. Participants were randomly recruited by telephone using live agents and administered a survey online. The sample included both land- and cell-lines across Canada. The results were statistically checked and weighted by age and gender using the latest Census information and the sample is geographically stratified to be representative of Canada.

Individuals randomly called using random digit dialling with a maximum of five call backs.

The margin of error for this survey is ± 3.0 percentage points, 19 times out of 20.

This study was commissioned by the Globe and Mail and the research was conducted by Nanos Research.

Note: Charts may not add up to 100 due to rounding

Element	Description	Element	Description					
Research sponsor	The Globe and Mail	Weighting of Data	The results were weighted by age and gender using the latest Census information (2021) and the sample is geographically					
Population and Final Sample Size	1044 Randomly selected individuals.	o o	stratified to ensure a distribution across all regions of Canada. See tables for full weighting disclosure					
Source of Sample	Nanos Hybrid Panel	Screening	Screening ensured potential respondents did not work in the market research industry, in the advertising industry, in the media or a political party prior to administering the survey to					
Type of Sample	Probability		ensure the integrity of the data.					
Margin of Error	± 3.0 percentage points, 19 times out of 20.	Excluded Demographics	Individuals younger than 18 years old; individuals without land or cell lines, and individuals without internet access could not					
Mode of Survey	RDD dual frame (land- and cell-lines) hybrid telephone and online omnibus survey	zaciaded zemeg.apmes	participate.					
Sampling Method Base	The sample included both land- and cell-lines RDD (Random Digit Dialed) across Canada.	Stratification	By age and gender using the latest Census information (2021) and the sample is geographically stratified to be representative of Canada. Smaller areas such as Atlantic Canada were marginally oversampled to allow for a minimum regional sample.					
Demographics (Captured)	Atlantic Canada, Quebec, Ontario, Prairies, British Columbia; Men and Women; 18 years and older. Six digit postal code was used to validate geography.	Estimated Response Rate	10 percent, consistent with industry norms.					
Fieldwork/Validation	Individuals were recruited using live interviews with live supervision to validate work, the research questions were administered online	Question Order	Question order in the preceding report reflects the order in which they appeared in the original questionnaire.					
Number of Calls	Maximum of five call backs to those recruited.		Topics on the omnibus ahead of the survey content included:					
Time of Calls	Individuals recruited were called between 12-5:30 pm and 6:30-9:30pm local time for the respondent.	Question Content	views on political issues, views on economic issues, housing, immigration and the carbon tax.					
Field Dates	September 2 nd and 4 th , 2023.	Question Wording	The questions in the preceding report are written exactly as they were asked to individuals.					
Language of Survey	The survey was conducted in both English and French.	Research/Data Collection Supplier	Nanos Research					
Standards	Nanos Research is a member of the Canadian Research Insights Council (CRIC) and confirms that this research fully complies with all CRIC Standards including the CRIC Public Opinion Research Standards and Disclosure Requirements. https://canadianresearchinsightscouncil.ca/standards/	Contact	Contact Nanos Research for more information or with any concerns or questions. http://www.nanos.co Telephone:(613) 234-4666 ext. 237 Email: info@nanosresearch.com.					



As one of North America's premier market and public opinion research firms, we put strategic intelligence into the hands of decision makers. The majority of our work is for private sector and public facing organizations and ranges from market studies, managing reputation through to leveraging data intelligence. Nanos Research offers a vertically integrated full service quantitative and qualitative research practice to attain the highest standards and the greatest control over the research process. www.nanos.co

nanos dimap analytika

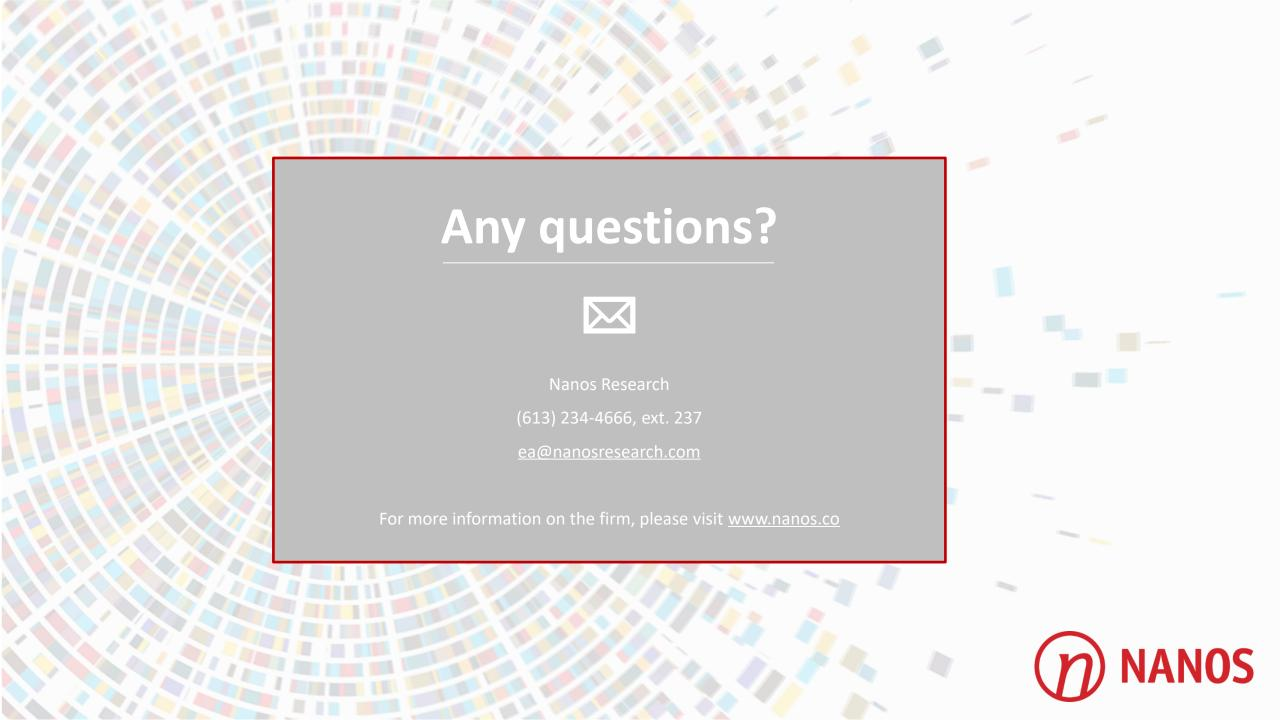


dimap

This international joint venture between <u>dimap</u> and <u>Nanos</u> brings together top research and data experts from North American and Europe to deliver exceptional data intelligence to clients. The team offers data intelligence services ranging from demographic and sentiment microtargeting; consumer sentiment identification and decision conversion; and, data analytics and profiling for consumer persuasion. www.nanosdimap.com

EthicStratēgies

Ethic Strategies was created by the founding partners of <u>PAA Advisory</u> and the <u>Nanos</u> <u>Research Corporation</u>, both recognized leaders in research, advocacy, and advisory. Ethic provides bespoke strategic counsel, advice, and communications strategies to organizations facing serious issues. <u>www.ethicstrategies.com</u>





NANOS IS YOUR GO-TO HIGH-STAKES RESEARCH PARTNER.

Delivering world-class solutions since 1987, we are the leader in high velocity data insights and visualization.

Market | Consumer | Reputation | Policy | Insight

For more information about our services, please visit us at: www.nanos.co





NANOS THE GLOBE AND MAIL*

2023-2450 Globe and Mail/Nanos Survey – August Omni - STAT SHEET – Federal Leaders

			Region						Gender			Age		
			Canada 2023-09	Atlantic	Quebec	Ontario	Prairies	British Columbia	Male	Female	Other	18 to 34	35 to 54	55 plus
Question - Thinking of the next federal	Total	Unwgt N	1044	90	252	350	209	143	504	537	3	174	396	474
election and the leadership of the		Wgt N	1003	69	231	388	176	139	490	510	3	269	322	412
Liberal Party of Canada what would you prefer? [ROTATE]	That Justin Trudeau be the leader of the federal Liberal Party in the next election	%	20.3	18.9	24.2	17.3	19.6	23.8	19.1	21.4		18.6	22.5	19.7
	That the Liberals have someone other than Justin Trudeau leading them in the next election	%	55.0	60.5	50.3	57.7	59.1	47.5	58.4	51.9		55.5	55.0	54.7
	No preference	%	18.7	14.2	19.0	17.4	18.4	24.8	19.9	17.6		19.5	17.1	19.5
	Unsure	%	5.9	6.5	6.5	7.7	2.9	3.9	2.6	9.2		6.4	5.4	6.0

			Region						Gender			Age		
			Canada 2023-09	Atlantic	Quebec	Ontario	Prairies	British Columbia	Male	Female	Other	18 to 34	35 to 54	55 plus
Question - Thinking of the next federal	Total	Unwgt N	1044	90	252	350	209	143	504	537	3	174	396	474
election and the leadership of the Conservative Party		Wgt N	1003	69	231	388	176	139	490	510	3	269	322	412
of Canada what would you prefer? [ROTATE]	That Pierre Poilievre be the leader of the federal Conservative Party in the next election	%	30.9	26.7	18.5	29.8	50.1	32.3	40.5	21.9		34.5	31.6	28.0
	That the Conservatives have someone other than Pierre Poilievre leading them in the next election	%	48.1	55.7	49.3	53.9	33.5	44.5	41.0	54.6		41.1	47.5	53.1
	No preference	%	16.4	13.1	26.7	11.4	12.7	19.8	16.3	16.7		18.4	16.2	15.3
	Unsure	%	4.6	4.5	5.5	4.9	3.7	3.4	2.3	6.8		6.0	4.7	3.6