A majority of Canadians are in favour of ending the Canada Recovery Benefit; want to extend subsidies only for targeted businesses in the hardest hit sectors of the economy.



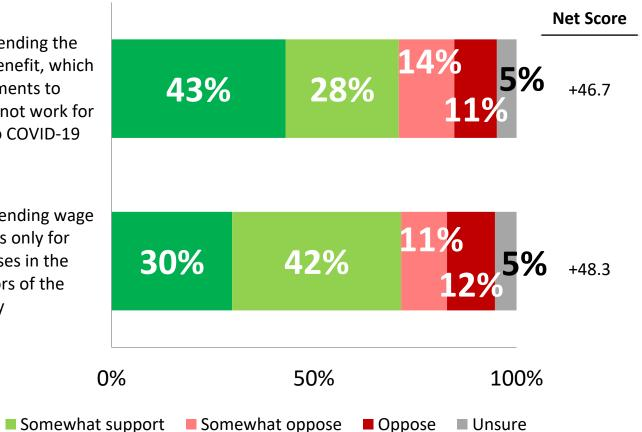
# Support for government benefits and subsidies



Do you support, somewhat support, somewhat oppose or oppose the following: [ROTATE QUESTIONS]

The government ending the Canada Recovery Benefit, which was direct payments to individuals who cannot work for reasons related to COVID-19

The government extending wage and rent subsidies only for targeted businesses in the hardest hit sectors of the economy



A majority of Canadians support or somewhat support the government ending the Canada Recovery Benefit and extending wage and rent subsidies only for targeted businesses in the hardest hit sectors.

Support

Source: Nanos Research, RDD dual frame hybrid telephone and online random survey, November 27<sup>th</sup> to 29<sup>th</sup>, 2021, n=1008, accurate 3.1 percentage points plus or minus, 19 times out of 20.



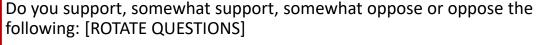


<sup>\*</sup>Weighted to the true population proportion.

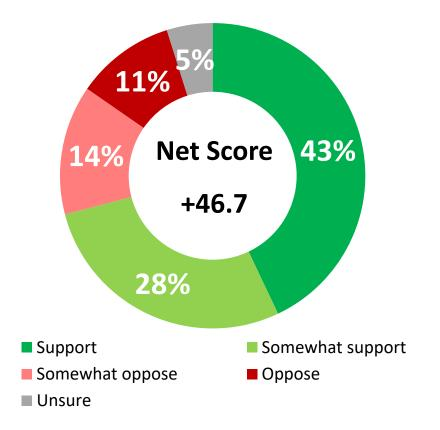
<sup>\*</sup>Charts may not add up to 100 due to rounding.

<sup>\*</sup>The net score is the difference between all positive and negative numbers in a question.

# **Support for the government ending the Canada Recovery Benefit**



The government ending the Canada Recovery Benefit, which was direct payments to individuals who cannot work for reasons related to COVID-19



Over seven in ten Canadians support or somewhat support the government ending the Canada Recovery Benefit, which was direct payments to individuals who cannot work for reasons related to COVID-19. Residents of Quebec are most likely to support (51%) or somewhat support this (30%).

THE GLOBE AND MAIL\*



Source: Nanos Research, RDD dual frame hybrid telephone and online random survey, November 27<sup>th</sup> to 29<sup>th</sup>, 2021, n=1008, accurate 3.1 percentage points plus or minus, 19 times out of 20.

<sup>\*</sup>Weighted to the true population proportion.

<sup>\*</sup>Charts may not add up to 100 due to rounding.

<sup>\*</sup>The net score is the difference between all positive and negative numbers in a question.

### Support for the government ending the Canada Recovery Benefit by demographic



Do you support, somewhat support, somewhat oppose or oppose the following: [ROTATE QUESTIONS]

The government ending the Canada Recovery Benefit, which was direct payments to individuals who cannot work for reasons related to COVID-19

	Su	pport/ Somewhat support		
Atlantic (n=87)	Quebec (n=250)	Ontario (n=322)	Prairies (n=207)	BC (n=142)
65.9%	80.8%	69.0%	66.8%	67.3%
Men (n=256)	Women (n=482)	18 to 34 (n=273)	35 to 54 (n=338)	55 plus (n=397)
71.7%	70.2%	65.3%	70.6%	75.2%
	Oį	ppose/ Somewhat oppose		
Atlantic (n=87)	Quebec (n=250)	Ontario (n=322)	Prairies (n=207)	BC (n=142)
27.3%	11.8%	28.0%	26.4%	30.6%
Men (n=256)	Women (n=482)	18 to 34 (n=273)	35 to 54 (n=338)	55 plus (n=397)
23.7%	24.7%	28.0%	24.9%	20.9%

<sup>\*</sup>Weighted to the true population proportion.

Source: Nanos Research, RDD dual frame hybrid telephone and online random survey, November 27<sup>th</sup> to 29<sup>th</sup>, 2021, n=1008, accurate 3.1 percentage points plus or minus, 19 times out of 20.





<sup>\*</sup>Charts may not add up to 100 due to rounding.

## Support for government extending wage and rent subsidies



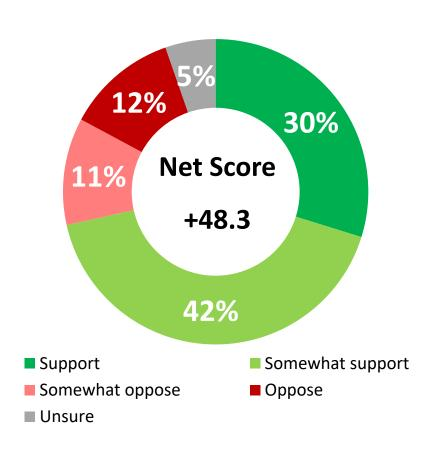
Do you support, somewhat support, somewhat oppose or oppose the following: [ROTATE QUESTIONS]

The government extending wage and rent subsidies only for targeted businesses in the hardest hit sectors of the economy.



More than seven in ten Canadians support or somewhat support the government extending wage and rent subsidies only for targeted businesses in the hardest hit sectors of the economy.

Residents of Quebec are more likely to support or somewhat support this (78%) than residents of the Prairies (62%).



<sup>\*</sup>Weighted to the true population proportion.





<sup>\*</sup>Charts may not add up to 100 due to rounding.

<sup>\*</sup>The net score is the difference between all positive and negative numbers in a question.

# Support for government extending wage and rent subsidies by demographic



Do you support, somewhat support, somewhat oppose or oppose the following: [ROTATE QUESTIONS]

The government extending wage and rent subsidies only for targeted businesses in the hardest hit sectors of the economy.

	Su	pport/ Somewhat support		
Atlantic (n=87)	Quebec (n=248)	Ontario (n=322)	Prairies (n=207)	BC (n=142)
69.9%	77.9%	72.4%	61.6%	72.3%
Men (n=525)	Women (n=481)	18 to 34 (n=273)	35 to 54 (n=337)	55 plus (n=396)
66.1%	76.6%	68.1%	70.1%	75.1%
	Oį	ppose/ Somewhat oppose		
Atlantic (n=87)	Quebec (n=248)	Ontario (n=322)	Prairies (n=207)	BC (n=142)
24.8%	15.4%	24.0%	30.8%	23.0%
Men (n=525)	Women (n=481)	18 to 34 (n=273)	35 to 54 (n=337)	55 plus (n=396)
29.0%	17.6%	24.3%	24.3%	21.3%

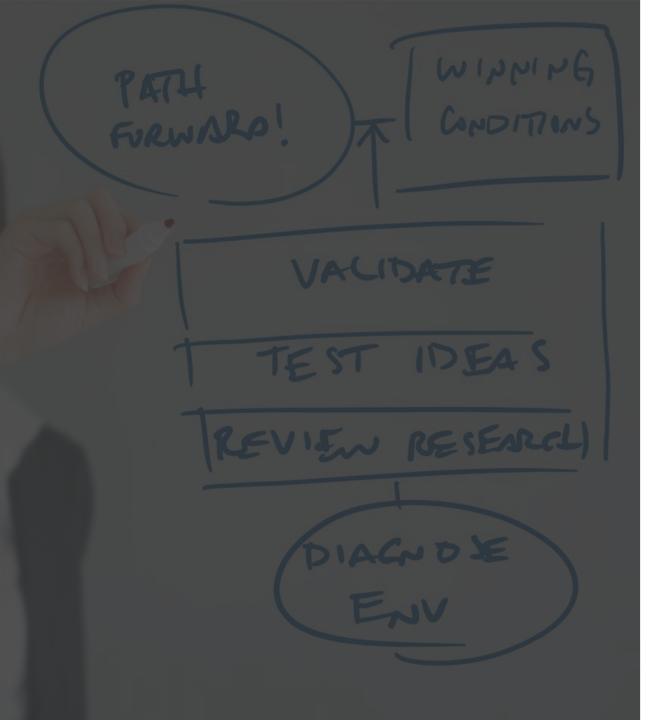
<sup>\*</sup>Weighted to the true population proportion.

Source: Nanos Research, RDD dual frame hybrid telephone and online random survey, November 27<sup>th</sup> to 29<sup>th</sup>, 2021, n=1006, accurate 3.1 percentage points plus or minus, 19 times out of 20.





<sup>\*</sup>Charts may not add up to 100 due to rounding.



Nanos conducted an RDD dual frame (land- and cell-lines) hybrid telephone and online random survey of 1,010 Canadians, 18 years of age or older, between November 27<sup>th</sup> and 29<sup>th</sup>, 2021 as part of an omnibus survey. Participants were randomly recruited by telephone using live agents and administered a survey online. The sample included both land- and cell-lines across Canada. The results were statistically checked and weighted by age and gender using the latest Census information and the sample is geographically stratified to be representative of Canada.

Individuals randomly called using random digit dialling with a maximum of five call backs.

The margin of error for this survey is  $\pm 3.1$  percentage points, 19 times out of 20.

This study was commissioned by the Globe and Mail and the research was conducted by Nanos Research.

Note: Charts may not add up to 100 due to rounding

Element	Description	Element	Description				
Research sponsor	The Globe and Mail	Weighting of Data	The results were weighted by age and gender using the latest Census information (2016) and the sample is geographically stratified to ensure a				
Population and Final Sample Size	1010 Randomly selected individuals.		distribution across all regions of Canada. See tables for full weighting disclosure				
Source of Sample	Nanos Hybrid Probability Panel	Screening	Screening ensured potential respondents did not work in the market research industry, in the advertising industry, in the media or a political				
Type of Sample	Probability		party prior to administering the survey to ensure the integrity of the data.				
Margin of Error	$\pm 3.1$ percentage points, 19 times out of 20.	Excluded Demographics	Individuals younger than 18 years old; individuals without land or cell lines, and individuals without internet access could not participate.				
Mode of Survey	RDD dual frame (land- and cell-lines) hybrid telephone and online omnibus survey		By age and gender using the latest Census information (2016) and the				
Sampling Method Base	The sample included both land- and cell-lines RDD (Random Digit Dialed) across Canada.	Stratification	sample is geographically stratified to be representative of Canada.  Smaller areas such as Atlantic Canada were marginally oversampled to allow for a minimum regional sample.				
Demographics (Captured)	Atlantic Canada, Quebec, Ontario, Prairies, British Columbia; Men and Women; 18 years and older. Six digit postal code was used to validate geography.	Estimated Response Rate	Thirteen percent, consistent with industry norms.				
Fieldwork/Validation	Individuals were recruited using live interviews with live supervision to validate work, the research questions were administered online	Question Order	Question order in the preceding report reflects the order in which they appeared in the original questionnaire.				
Number of Calls	Maximum of five call backs to those recruited.		Topics on the omnibus ahead of the survey content included: views on				
Time of Calls	Individuals recruited were called between 12-5:30 pm and 6:30-9:30pm local time for the respondent.	Question Content	political issues, views on economic issues, work status and issues of concern.				
Field Dates	November 27 <sup>th</sup> to 29 <sup>th</sup> , 2021.	Question Wording	The questions in the preceding report are written exactly as they were asked to individuals.				
Language of Survey	The survey was conducted in both English and French.	Research/Data Collection Supplier	Nanos Research				
Standards	Nanos Research is a member of the Canadian Research Insights Council (CRIC) and confirms that this research fully complies with all CRIC Standards including the CRIC Public Opinion Research Standards and Disclosure Requirements. https://canadianresearchinsightscouncil.ca/standards/	Contact	Contact Nanos Research for more information or with any concerns or questions. <a href="http://www.nanos.co">http://www.nanos.co</a> Telephone:(613) 234-4666 ext. 237 Email: info@nanosresearch.com.				



As one of North America's premier market and public opinion research firms, we put strategic intelligence into the hands of decision makers. The majority of our work is for private sector and public facing organizations and ranges from market studies, managing reputation through to leveraging data intelligence. Nanos Research offers a vertically integrated full service quantitative and qualitative research practice to attain the highest standards and the greatest control over the research process. <a href="https://www.nanos.co">www.nanos.co</a>

### nanos dimap analytika



dimap

This international joint venture between <u>dimap</u> and <u>Nanos</u> brings together top research and data experts from North American and Europe to deliver exceptional data intelligence to clients. The team offers data intelligence services ranging from demographic and sentiment microtargeting; consumer sentiment identification and decision conversion; and, data analytics and profiling for consumer persuasion. www.nanosdimap.com

NANOS RUTHERFORD McKAY & Co.

NRM is an affiliate of Nanos Research and Rutherford McKay Associates. Our service offerings are based on decades of professional experience and extensive research and include public acceptance and engagement, communications audits, and narrative development. www.nrmpublicaffairs.com



#### 2021-2026 – Globe and Mail/Nanos Survey – November – Government Benefits – STAT SHEET

Do you support, somewhat support, somewhat oppose or oppose the following: [ROTATE]

		_			Re	gion			Ge	nder		Age	
			Canada 2021-11	Atlantic	Quebec	Ontario	Prairies	British Columbia	Male	Female	18 to 34	35 to 54	55 plus
Question – The government ending	Total	Unwgt N	1008	87	250	322	207	142	526	482	273	338	397
the Canada Recovery		Wgt N	999	67	233	383	182	133	488	510	273	341	384
Benefit, which was direct payments to	Support	%	43.0	39.5	51.2	40.7	42.2	37.9	44.8	41.2	39.6	44.6	43.9
individuals who	Somewhat support	%	28.0	26.3	29.6	28.4	24.7	29.3	26.8	29.1	25.7	26.0	31.3
cannot work for	Somewhat oppose	%	13.7	17.5	7.5	18.1	10.4	14.8	11.6	15.8	15.8	12.6	13.3
reasons related to	Oppose	%	10.5	9.8	4.3	9.9	16.0	15.9	12.1	9.0	12.2	12.4	7.6
COVID-19	Unsure	%	4.9	6.8	7.3	3.0	6.8	2.1	4.6	5.1	6.7	4.5	3.9

#### Do you support, somewhat support, somewhat oppose or oppose the following: [ROTATE]

		_		Region					Gender		Age		
			Canada 2021-11	Atlantic	Quebec	Ontario	Prairies	British Columbia	Male	Female	18 to 34	35 to 54	55 plus
Question – The government	Total	Unwgt N	1006	87	248	322	207	142	525	481	273	337	396
extending wage and		Wgt N	996	67	232	383	182	133	488	509	273	340	383
rent subsidies only for targeted	Support	%	29.8	24.9	33.2	32.5	25.0	25.1	29.6	30.0	26.0	31.5	31.0
businesses in the	Somewhat support	%	41.7	45.0	44.7	39.9	36.6	47.2	36.5	46.7	42.1	38.6	44.1
hardest hit sectors of	Somewhat oppose	%	11.3	10.3	10.4	10.8	15.3	9.8	12.2	10.5	12.5	10.8	11.0
the economy	Oppose	%	11.8	14.5	5.0	13.2	15.4	13.3	16.8	7.1	11.8	13.5	10.3
	Unsure	%	5.3	5.3	6.7	3.6	7.6	4.7	4.9	5.8	7.6	5.5	3.6