Girls in Canada: Perceptions of gender equality, leadership and stereotypes

Plan International Canada | Summary

Conducted by Nanos for Plan International Canada, October 2019 Submission 2019-1488









PLAN ITCIMO **ICGIRI NANOS**

Overall Canadian girls agree or somewhat agree that women and girls have the natural qualities to be good leaders and feel confident in their leadership abilities, although six in ten say they occasionally doubt they have what it takes to be a good leader. In terms of what makes a good leader, Canadian girls most often say the words confident and organized describe a good leader, and most often describe boys with the word strong, and girls with the words smart and caring.

Canadian girls feel more encouraged by their female peers than their male peers to pursue their leadership aspirations and are twice as likely to report they never, rather than regularly, talk about their leadership aspirations with family or trusted adults.

Canadian girls find women in positions of power more approachable than men in positions of power, and are three times more likely to picture a CEO as a man rather than a woman. Among those who report having a mentor, the majority of girls say their mentor is a woman, rather than a man.

The "what": stereotypes, beliefs and perceptions

- Canadian girls say 'confident' and 'organized' are the adjectives that best describe a good leader Asked to select which adjectives best describe a good leader, Canadian girls most often selected confident (76%) and organized (76%), followed by supportive (69%), smart (67%), patient (64%), passionate (62%), helpful (62%), caring (57%), strong (56%), decisive (53%), calm (51%), and empathetic (50%).
- **Canadian girls say 'smart' and 'caring' are the adjectives that best describe girls** Asked to select which adjectives best describe girls, Canadian girls most often selected smart (62%), followed by caring (60%), passionate (57%), emotional (55%), strong (52%), confident (52%), supportive (52%), gentle (52%), and empathetic (50%).
- **Canadian girls say 'strong' is the adjective that best describes boys** Asked to select which adjectives best describe boys, Canadian girls most often selected strong (62%), followed by confident (55%), bold (51%), fearless (47%), assertive (44%), smart (42%), and decisive (38%).
 - More than eight in ten Canadian girls believe achieving gender equality benefits all genders equally – Asked who they believe achieving gender equally benefits the most, a majority of Canadian girls say all genders equally (84%), while eight per cent say only/mostly women, and two per cent each say no one or only/mostly men. Five per cent are unsure.

More than eight in ten Canadian girls believe achieving gender equality benefits all genders equally

More Canadian girls agree or somewhat agree that girls and women have the natural abilities needed to be good leaders than agree or somewhat agree that boys and men do Over seven in ten Canadian girls think the girls and women do more or somewhat more household chores than the boys and men in their home – A majority of Canadian girls say they think girls and women do more (36%) or somewhat more (36%) household chores than the boys and men in their home, while 21 per cent think they do the same amount, three per cent say somewhat less and one per cent say they do less household chores. Three per cent are unsure.

Girl (

NANOS

- Nearly six in ten Canadian girls say they occasionally feel pressure to change how they act in order to achieve their leadership aspirations A majority of Canadian girls say they occasionally feel pressure to change how they act to achieve their leadership aspirations (57%), while 19 per cent say they have experienced this pressure regularly, and 16 per cent say never. Eight per cent are unsure.
- More than eight in ten Canadian girls agree or somewhat agree that people thought of them as smart growing up – A majority of Canadian girls agree (50%) or somewhat agree (34%) that people thought of them as smart growing up, while nine per cent somewhat disagree and four per cent disagree. Three per cent are unsure.
- A majority of Canadians girls agree or somewhat agree that girls and women have the natural abilities needed to be good leaders More than eight in ten Canadian girls agree (44%) or somewhat agree (37%) that girls and women have the natural abilities required to be good leaders, while nine per cent somewhat disagree and four per cent disagree. Five per cent are unsure.
- Over seven in ten Canadians girls agree or somewhat agree that their opinions are or were valued when they were in school A majority of Canadian girls agree (28%) or somewhat agree (44%) that their opinions are/were valued when they were in school, while 16 per cent somewhat disagree and seven per cent disagree. Five per cent are unsure. Girls 14-17 years of age are more likely to agree (36%) with this than girls 18-24 years of age (25%).
- Seven in ten Canadians girls agree or somewhat agree that boys and men have the natural abilities required to be good leaders Seven in ten Canadian girls agree (33%) or somewhat agree (37%) that boys and men have the natural abilities required to be good leaders, while 15 per cent somewhat disagree and 10 per cent disagree. Five per cent are unsure.

leadership abilities;

occasionally doubt

takes to be a leader

they have what it

although eight in

ten regularly or

th pe Three in four Canadian girls say they are confident or somewhat confident in their Canadian their

• Nearly six in ten Canadians girls disagree or somewhat disagree that their gender holds back their ability to be a leader – More than half of Canadian girls disagree (41%) or somewhat disagree (17%) that their gender holds back their ability to be a leader, while 29 per cent somewhat agree and eight per cent agree. Six per cent are unsure.

Tama IGirl NANOS

The "why": Barriers - knowledge, skills, context

- Three in four Canadian girls say they are confident or somewhat confident in their leadership abilities A majority of Canadian girls say they are confident (27%) or somewhat confident (48%) in their leadership abilities, while over two in ten say they are somewhat not confident (15%) or not confident (seven per cent). Three per cent are unsure.
- Canadian girls most often rank family first as the place where they have had the best opportunities to become a leader Asked to rank where they feel they have/have had the best opportunities to become a leader, Canadian girls most often rank family first (20%), followed by within peer groups (16%), educational institutions (16%), sports and activities (13%), in a workplace (11%), and clubs and community groups (eight per cent).
- Six in ten Canadian girls say they occasionally doubt they have what it takes to be a good leader A majority of Canadian girls say they occasionally (61%) doubt that they have what it takes to be a good leader, while 20 per cent say they regularly doubt they have what it takes, and 14 per cent say they never do. Five per cent are unsure.
- Canadian girls most often say education is the tool they need their leadership goals Asked which tools they think they need to achieve their leadership goals, Canadian girls most often select education (20%), followed by family support (18%), gender equality (14%), community support (14%), a mentor (13%), access to leadership courses (10%), and money (10%). One per cent are unsure.
- Canadian girls most often say they have access to education and family support as tools to achieve their leadership goals Asked which tools they currently have access to what they need to achieve their leadership goals, Canadian girls most often select education (23%), followed by family support (22%), community support (11%), a mentor (nine per cent), access to leadership courses (nine per cent), and gender equality (eight per cent). Eight per cent select they have the tools they need.

Canadian girls find women in positions of power more approachable than men in positions of power

- Canadian girls say they have an average of 5 women in their lives who are in a position of power Asked how many people in their immediate circle who are in a position of power are women, Canadian girls say an average of 4.7 of them are women, with a median of 4.0. Girls ages 14 to17 report a higher average of women in their immediate circle in positions of power (5.8) than girls 18 to 24 (mean of 4.3).
- Canadian girls say they have an average of 4 men in their lives who are in a position of power Asked how many people in their immediate circle who are in a position of power are men, Canadian girls say an average of 4.2 of them are men, with a median of 3.0.
- **Canadian girls are slightly more likely to report having a mentor than not having one** Asked if they have a mentor, 48 per cent of Canadian girls report they do, while 42 per cent report they do not. Ten per cent are unsure.
- A majority of Canadian girls who report having a mentor, report their mentor is female Among those who report having a mentor, more than three in four report their mentor is female (76%), while 24 per cent report their mentor is male. One per cent report their mentor is another gender.
- More than eight in ten Canadian girls agree or somewhat agree that they expect to be given personally challenging and interesting work early in their career – A majority of Canadian girls agree (37%) or somewhat agree (45%) that they expect to be given personally challenging and interesting work early in their career/professional life, while over one in ten somewhat disagree (nine per cent) or disagree (three per cent). Seven per cent are unsure.
- Just under eight in ten Canadian girls agree or somewhat agree that they find women in positions of power to be approachable – A majority of Canadian girls agree (37%) or somewhat agree (42%) that they find women in positions of power to be approachable, while 13 per cent somewhat disagree and three per cent disagree. Five per cent are unsure.
- Less than six in ten Canadian girls agree or somewhat agree that they find men in positions of power to be approachable – A slight majority of Canadian girls agree (19%) or somewhat agree (38%) that they find men in positions of power to be approachable, while 27 per cent somewhat disagree and 10 per cent disagree. Six per cent are unsure.



- PLAN STORE NANOS
- Canadian girls are three times more likely to picture a CEO as a man than a woman Asked what gender they think of when thinking of a CEO, over four in ten say they would not assume either gender (44%), while 40 per cent say they picture a man, and 12 per cent picture a woman. Four per cent are unsure.

How: Action (Use your power, talk about it, donate)

- Canadian girls are twice as likely to report they never talk about their leadership aspirations with family or trusted adults, rather than regularly Just under one in two Canadian girls say they talk about their leadership aspirations with their family or trusted adults occasionally (49%), while 32 per cent say they never do this and 15 per cent say they do this regularly. Five per cent are unsure.
- Nearly eight in ten Canadian girls say their female peers encourage or somewhat encourage their leadership aspirations A majority of Canadian girls say their female peers encourage (41%) or somewhat encourage (37%) their leadership aspirations, while over one in ten say their female peers do not encourage (four per cent) or somewhat do not encourage (eight per cent) this. Ten per cent are unsure.
- Almost two in three Canadian girls say their male peers encourage or somewhat encourage their leadership aspirations – Over six in ten Canadian girls say their male peers encourage (26%) or somewhat encourage (39%) their leadership aspirations, while over two in ten say their male peers do not encourage (eight per cent) or somewhat do not encourage (14%) this. Fifteen per cent are unsure.
- Canadian girls most often say the boys' sports teams at their current or previous high school were treated better and had a higher status than the girls' teams Just under half of Canadian girls say the boys' teams are/were treated better and had a higher status than the girls' teams (49%), while 35 per cent say they were both treated equally and have the same status. Six per cent say the girls' teams are/were treated better and have a higher status, and 11 per cent are unsure.

Nanos conducted an online survey of 1,145 Canadian girls, between 14 and 24 years of age, between September 15th and 24th 2019. Participants were randomly administered a survey online. The results were statistically checked and weighted by age using the latest Census information and the sample is geographically stratified to be representative of Canada. No margin of error applies to this research. The research was commissioned by Plan International Canada and was conducted by Nanos Research.

Canadian girls are three times more likely to picture a CEO as a man than a woman

TABLE OF CONTENTS



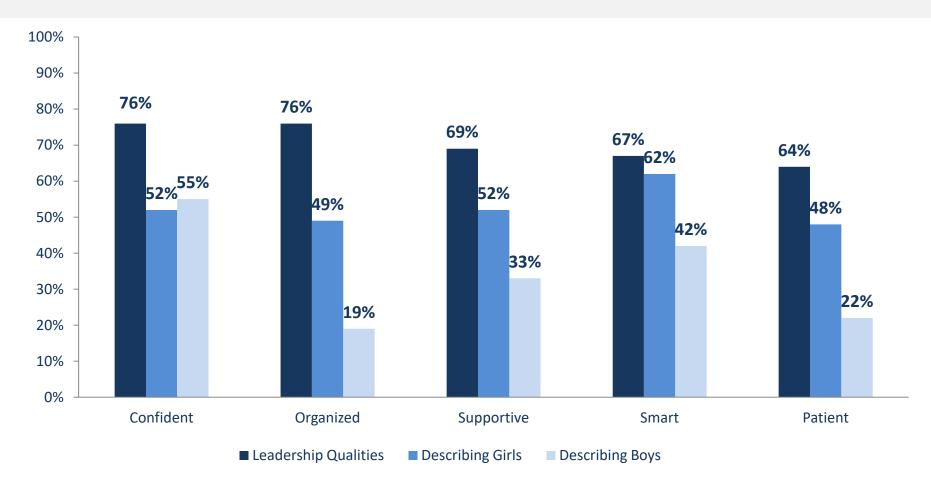


The "what": stereotypes, beliefs and perceptions





More Canadian girls agree or somewhat agree that girls and women have the natural abilities needed to be good leaders than agree or somewhat agree that boys and men do

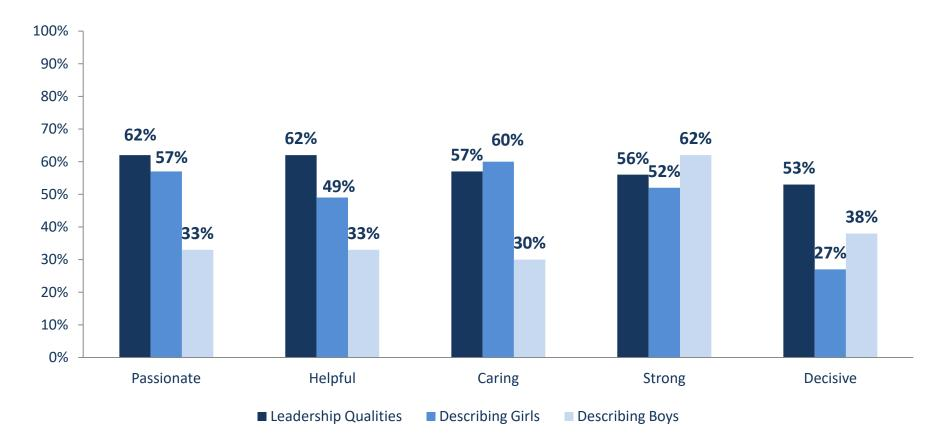


QUESTION – Which adjectives most describe a good leader (choose all that apply).[RANDOMIZE] QUESTION – Which adjectives describe girls (choose all that apply):[RANDOMIZE] QUESTION – Which adjectives describe boys (choose all that apply):[RANDOMIZE]

Source: Nanos Research, online survey September 15th to 24th 2019, n=1144 girls 14-24 years of age.

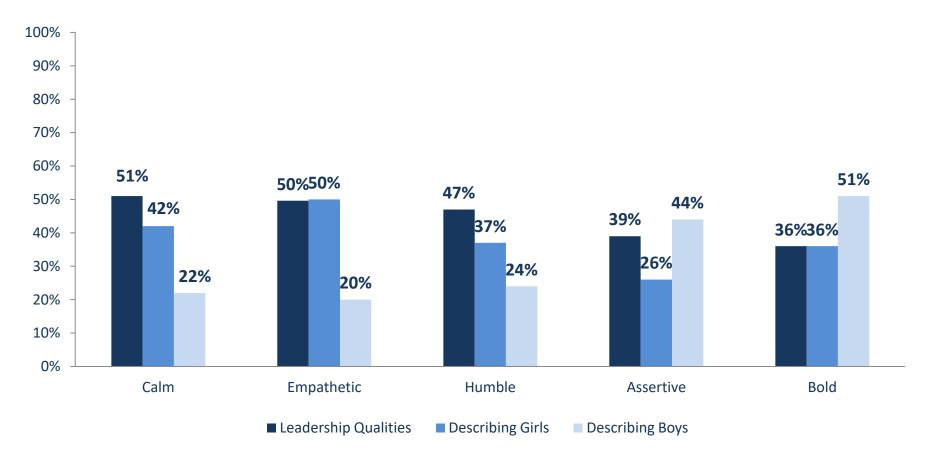
9

NANOS



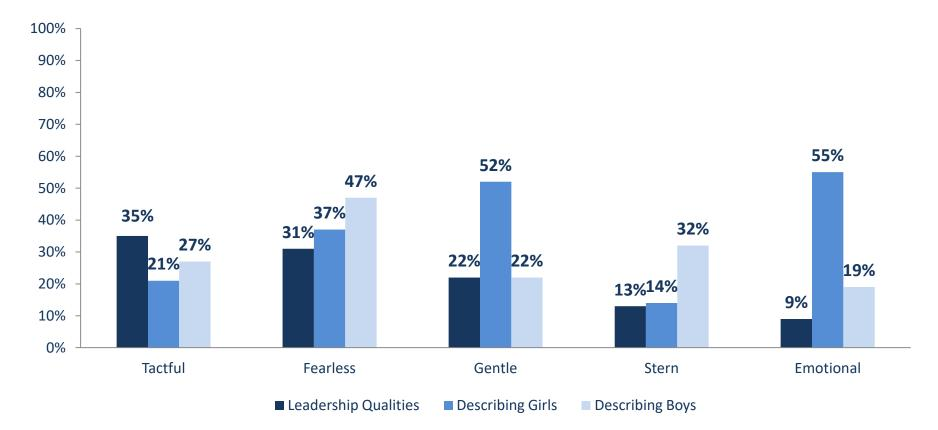
QUESTION – Which adjectives most describe a good leader (choose all that apply).[RANDOMIZE] QUESTION – Which adjectives describe girls (choose all that apply):[RANDOMIZE] QUESTION – Which adjectives describe boys (choose all that apply):[RANDOMIZE]

Source: Nanos Research, online survey September 15th to 24th 2019, n=1144 girls 14-24 years of age.



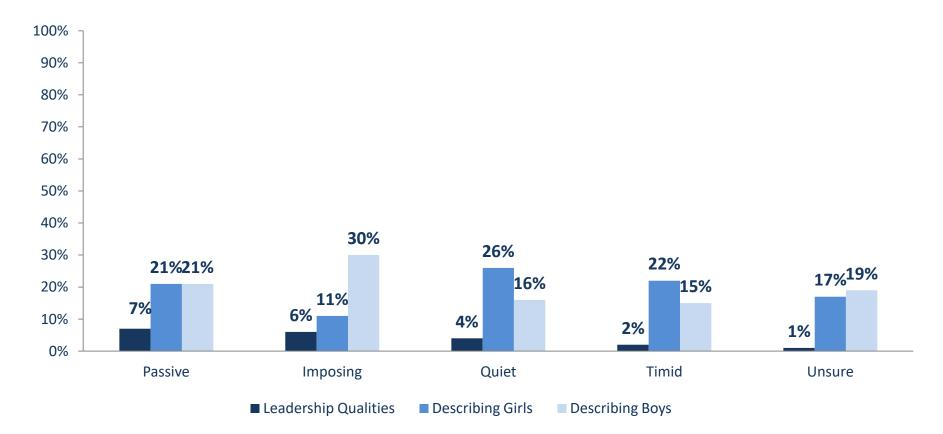
QUESTION – Which adjectives most describe a good leader (choose all that apply).[RANDOMIZE] QUESTION – Which adjectives describe girls (choose all that apply):[RANDOMIZE] QUESTION – Which adjectives describe boys (choose all that apply):[RANDOMIZE]

Source: Nanos Research, online survey September 15th to 24th 2019, n=1144 girls 14-24 years of age.



QUESTION – Which adjectives most describe a good leader (choose all that apply).[RANDOMIZE] QUESTION – Which adjectives describe girls (choose all that apply):[RANDOMIZE] QUESTION – Which adjectives describe boys (choose all that apply):[RANDOMIZE]

Source: Nanos Research, online survey September 15th to 24th 2019, n=1144 girls 14-24 years of age.



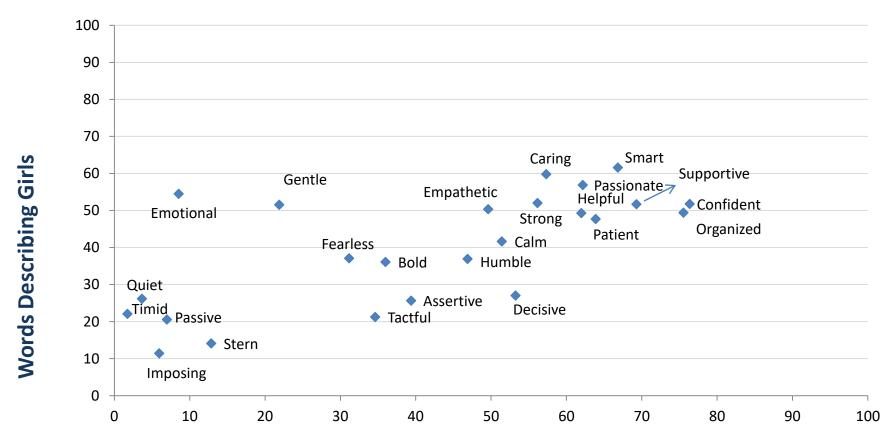
QUESTION – Which adjectives most describe a good leader (choose all that apply).[RANDOMIZE] QUESTION – Which adjectives describe girls (choose all that apply):[RANDOMIZE] QUESTION – Which adjectives describe boys (choose all that apply):[RANDOMIZE]

Source: Nanos Research, online survey September 15th to 24th 2019, n=1144 girls 14-24 years of age.

Describing a good leader versus describing girls



2 15



Words Describing a Good Leader

QUESTION – Which adjectives most describe a good leader (choose all that apply).[RANDOMIZE] **QUESTION** – Which adjectives describe girls (choose all that apply):[RANDOMIZE]

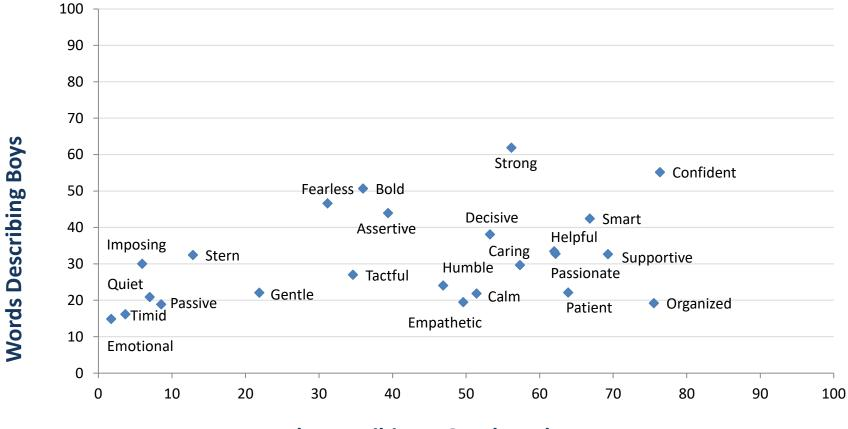
Source: Nanos Research, online survey September 15th to 24th 2019, n=1144 girls 14-24 years of

age.

Describing a good leader versus describing boys



2 6



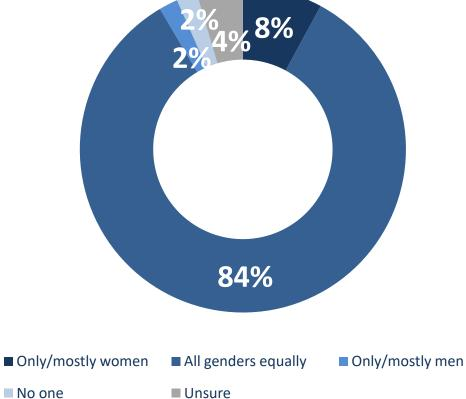
Words Describing a Good Leader

QUESTION – Which adjectives most describe a good leader (choose all that apply).[RANDOMIZE] **QUESTION** – Which adjectives describe boys (choose all that apply):[RANDOMIZE]

Beneficiaries of gender equality



		All genders equally
	14 to 15 years old (n=123)	81.5%
8%	16 to 17 years old (n=190)	85.8%
	18 to 19 years old (n=244)	83.3%
	20 to 21 years old (n=226)	82.3%
	22 to 24 years old (n=362)	84.4%
	*Weighted to the true population p *Charts may not add up to 100 due	



QUESTION – Do you believe that achieving gender equality benefits:

Source: Nanos Research, online survey September 15th to 24th 2019, n=1145 girls 14-24 years of age.

Completing household chores





■ More ■ Somewhat more ■ The same ■ Less ■ Somewhat less ■ Unsure

QUESTION – In general do you think girls/women do more, somewhat more, the same, somewhat less or less household chores as boys/men in your home?

Pressure to change behaviour to achieve leadership aspirations



Occasionally

	14 to 15 years old (n=123)	55.8%
8% 19%	16 to 17 years old (n=190)	54.6%
16%	18 to 19 years old (n=244)	60.2%
	20 to 21 years old (n=226)	60.5%
Net score	22 to 24 years old (n=362)	54.8%
+3.1	*Weighted to the true population pro *Charts may not add up to 100 due to	-
57%		
■ Regularly ■ Occasionally ■ Never ■ Uns	ure	

QUESTION – Do you regularly, occasionally or never feel pressure to change how you act in order to achieve your leadership aspirations?

Source: Nanos Research, online survey September 15th to 24th 2019, n=1145 girls 14-24 years of age.

Agreement with statements about leadership



_							Net score
People thought of me as smart growing up		49%		34	9	% 4 <mark>% 3</mark> %	+70.3
Girls and women have the natural abilities required to be good leaders		44%		37%	6 9 <mark>9</mark>	%4 <mark>%</mark> 5%	+68.3
Boys and men have the natural abilities required to be good leaders		33%	3	7%	15%	10% 5%	+44.6
My opinions are/were valued when I was in school	2	28%	4	4%	16%	<mark>7% 5</mark> %	+49.0
My gender holds back my ability to be a leader.	8%	29%	17%		41%	<mark>6</mark> %	-20.8
	0% Agree	20% Somewhat ag	40% ree Somewh	60% at disagree 🗖	80% Disagree ∎ Ur	100 Isure	% *Charts may not add up to 100 due to rounding

QUESTION – Do you agree, somewhat agree, somewhat disagree or disagree with the following statements [RANDOMIZE]

Source: Nanos Research, online survey September 15th to 24th 2019, n=1145 girls 14-24 years of age.

Perceived intelligence growing up



2.04		Agree/ Somewhat agree
5%	14 to 15 years old (n=123)	82.9%
9% 4%	16 to 17 years old (n=190)	82.4%
	18 to 19 years old (n=244)	83.4%
Net score	20 to 21 years old (n=226)	82.0%
50%	22 to 24 years old (n=362)	85.4%
+70.3	*Weighted to the true population p	roportion.
34%	*Charts may not add up to 100 due	to rounding.



QUESTION – Do you agree, somewhat agree, somewhat disagree or disagree with the following statements [RANDOMIZE] People thought of me as smart growing up

Women and girls as natural leaders



				Agree/ Somewhat agree
10/	5%		14 to 15 years old (n=123)	80.3%
9%			16 to 17 years old (n=190)	82.8%
576			18 to 19 years old (n=244)	84.0%
N	et score	44%	20 to 21 years old (n=226)	77.9%
			22 to 24 years old (n=362)	83.3%
37%	+68.3		*Weighted to the true population p *Charts may not add up to 100 due	

■ Agree ■ Somewhat agree ■ Somewhat disagree ■ Disagree ■ Unsure

QUESTION – Do you agree, somewhat agree, somewhat disagree or disagree with the following statements [RANDOMIZE] Girls and women have the natural abilities required to be good leaders

Opinions being valued in school



			Agree/ Somewhat agree
	5%	14 to 15 years old (n=123)	78.2%
	28%	16 to 17 years old (n=190)	73.8%
1 00/	20/0	18 to 19 years old (n=244)	68.5%
16%	Net score	20 to 21 years old (n=226)	69.0%
	. 40.0	22 to 24 years old (n=362)	72.4%
	+49.0	*Weighted to the true population po *Charts may not add up to 100 due t	-
	44%		



QUESTION – Do you agree, somewhat agree, somewhat disagree or disagree with the following statements [RANDOMIZE] My opinions are/were valued when I was in school

Men and boys as natural leaders



		Agree/ Somewhat agree
5%	14 to 15 years old (n=123)	68.8%
	16 to 17 years old (n=190)	69.5%
33%	18 to 19 years old (n=244)	71.5%
Net score	20 to 21 years old (n=226)	68.7%
	22 to 24 years old (n=362)	69.8%
+44.6	*Weighted to the true population p *Charts may not add up to 100 due	-
	5%) 33% Net score +44.6	16 to 17 years old (n=190) 18 to 19 years old (n=244) 20 to 21 years old (n=226) +44.6



QUESTION – Do you agree, somewhat agree, somewhat disagree or disagree with the following statements [RANDOMIZE] Boys and men have the natural abilities required to be good leaders

Source: Nanos Research, online survey September 15th to 24th 2019, n=1145 girls 14-24 years of age.

Gender as a barrier to being a leader



				Disagree/ Somewhat disagree
	6% 8%		14 to 15 years old (n=123)	62.0%
			16 to 17 years old (n=190)	62.2%
			18 to 19 years old (n=244)	57.4%
	Net score	29%	20 to 21 years old (n=226)	51.0%
41%	20.0		22 to 24 years old (n=362)	56.9%
	-20.8		*Weighted to the true population p *Charts may not add up to 100 due	-
	17%			



QUESTION – Do you agree, somewhat agree, somewhat disagree or disagree with the following statements [RANDOMIZE] My gender holds back my ability to be a leader

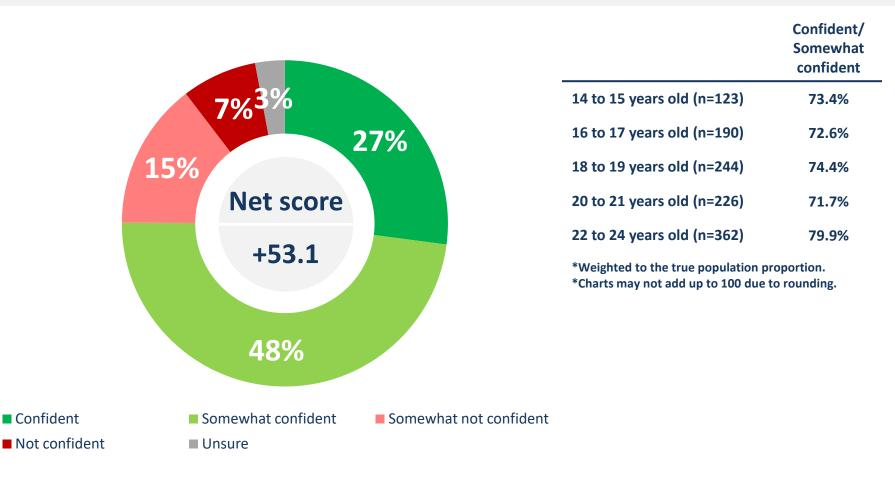
The "why": Barriers – knowledge, skills, context



Three in four Canadian girls say they are confident or somewhat confident in their leadership abilities, although eight in ten regularly or occasionally doubt they have what it takes to be a leader

Confidence in leadership abilities





QUESTION – In general, are you confident, somewhat confident, somewhat not confident or not confident in your leadership abilities?

Opportunities to become a leader



	First ranked (n=1114)	Second ranked (n=1001)	Third ranked (n=885)
Family	19.1%	17.0%	14.8%
Within peer groups	15.2%	21.2%	16.8%
Educational institutions	15.1%	13.7%	15.8%
Sports and Activities	12.1%	12.2%	11.0%
In a workplace	10.8%	9.9%	11.9%
Volunteerism and activism	9.6%	10.1%	15.0%
I have had no opportunities to become a leader	7.6%	2.2%	2.0%
Clubs and Community Groups	7.4%	13.3%	12.6%
Other	0.1%	-	0.1
Unsure	2.8%	0.4%	-

QUESTION – Where do you feel that you had/have opportunities to become a leader? Please rank the following where 1 is the place where you had the best opportunities to become a leader, 2 the second best place to become a leader and so on. [RANDOMIZE]

Doubting capability to be a good leader



Occasionally

	F 0/			14 to 15 years old (n=123)	67.4%
1	5% 4%	20%		16 to 17 years old (n=190)	57.9%
	470			18 to 19 years old (n=244)	63.0%
	Not coo			20 to 21 years old (n=226)	58.9%
	Net sco	re		22 to 24 years old (n=362)	60.4%
	+6.3			*Weighted to the true population pr *Charts may not add up to 100 due t	
	61%				
Regularly	Occasionally	Never	Unsure		

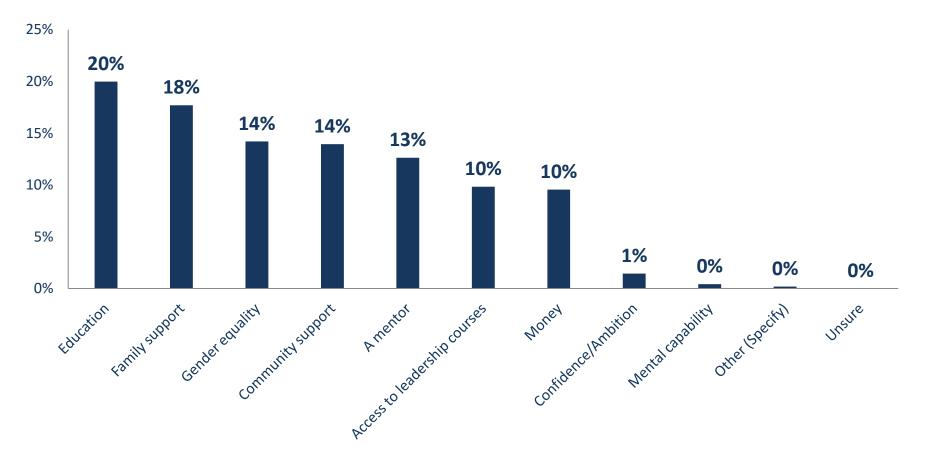
QUESTION – Do you regularly, occasionally or never doubt that you have what it takes to be a good leader?

Source: Nanos Research, online survey September 15th to 24th 2019, n=1145 girls 14-24 years of

age.

Tools needed to achieve leadership goals

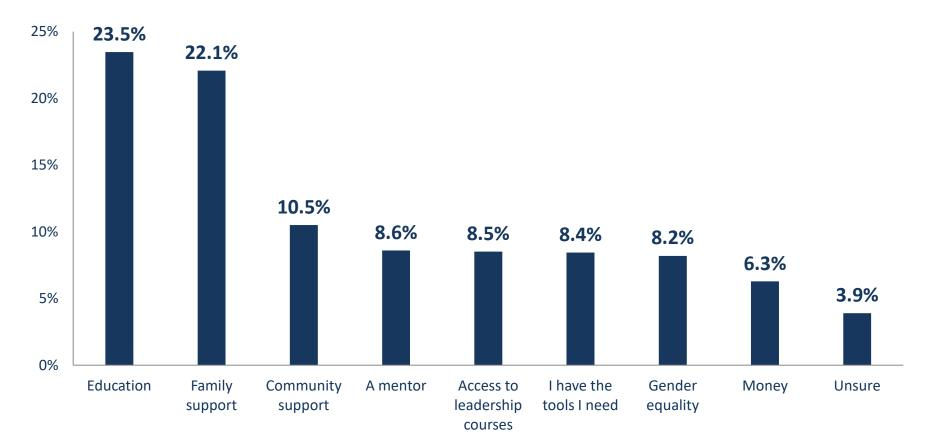




QUESTION – What tools do you think you need to achieve your leadership goals? (choose all that apply)

Access to tools needed to achieve leadership goals





QUESTION – Do you have access to all the tools you need to achieve your leadership goals? (choose all the tools you currently have access to)



Mean	Median		Frequency (n=1139)
4.7	4.7 4.0	0-5	46.0%
	6-10	10.9%	
		11-15	2.0%
	16-20	0.6%	
	21-25	0.3%	
		Over 25	0.5%
		Unsure	39.7%

QUESTION – Please reflect for a moment on those in your immediate circle, excluding family who are in a position of power. This means a person who has authority or influence in your life (for example: teachers, coaches, and bosses).

How many of those are women: _____ (enter number)



Mean	Median		Frequency (n=1120)
4.2	4.2 3.0	0-5	46.7%
		6-10	10.1%
		11-15	1.3%
		16-20	0.2%
	21-25	0.1%	
		Over 25	0.6%
		Unsure	41.0%

QUESTION – Please reflect for a moment on those in your immediate circle, excluding family who are in a position of power. This means a person who has authority or influence in your life (for example: teachers, coaches, and bosses).

How many of those are men: _____ (enter number)

age.

Having a mentor

Yes



			Yes
100/		14 to 15 years old (n=123)	51.6
10%		16 to 17 years old (n=190)	50.4
		18 to 19 years old (n=244)	43.2
Net score		20 to 21 years old (n=226)	46.4
Net score	48%	22 to 24 years old (n=362)	49.4
42% +5.9		*Weighted to the true population pr *Charts may not add up to 100 due t	-

QUESTION – Do you have a mentor(s)? (Examples of mentors can be people you consider leaders who have provided guidance, leadership, advice, inspiration, counselling, or personal or professional insight)

Unsure

Source: Nanos Research, online survey September 15th to 24th 2019, n=1145 girls 14-24 years of age.

No

Yes

51.6%

50.4%

43.2%

46.4%

49.4%

Gender of mentor



Female

76%	1%	26
Male	Female	Other

14 to 15 years old (n=59)	76.6%
16 to 17 years old (n=97)	71.8%
18 to 19 years old (n=113)	75.6%
20 to 21 years old (n=105)	77.2%
22 to 24 years old (n=172)	77.1%

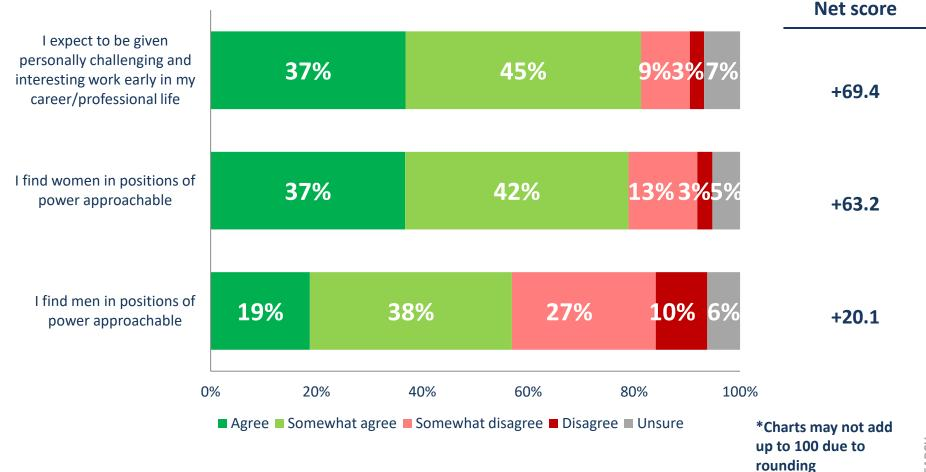
*Weighted to the true population proportion. *Charts may not add up to 100 due to rounding.

QUESTION – If yes, what is the gender of your mentor?

Source: Nanos Research, online survey September 15th to 24th 2019, n=546 girls 14-24 years of age. Who report having a mentor.

Professional life and positions of power





QUESTION – Do you agree, somewhat agree, somewhat disagree or disagree with the following? [RANDOMIZE]

Source: Nanos Research, online survey September 15th to 24th 2019, n=1145 girls 14-24 years of

Expectation of interesting work early in professional life

44%



		Agree/ Somewhat agree
20/7%	14 to 15 years old (n=123)	79.1%
9%	16 to 17 years old (n=190)	85.0%
37%	18 to 19 years old (n=244)	82.3%
Net score	20 to 21 years old (n=226)	79.6%
	22 to 24 years old (n=362)	80.7%
+69.4	*Weighted to the true population p *Charts may not add up to 100 due	-



QUESTION – Do you agree, somewhat agree, somewhat disagree or disagree with the following? [RANDOMIZE]

I expect to be given personally challenging and interesting work early in my career/professional life

Approachability of women in positions of power



	agree
14 to 15 years old (n=123)	75.0%
16 to 17 years old (n=190)	80.9%
18 to 19 years old (n=244)	78.9%
20 to 21 years old (n=226)	78.0%
22 to 24 years old (n=362)	80.5%
	16 to 17 years old (n=190) 18 to 19 years old (n=244) 20 to 21 years old (n=226)



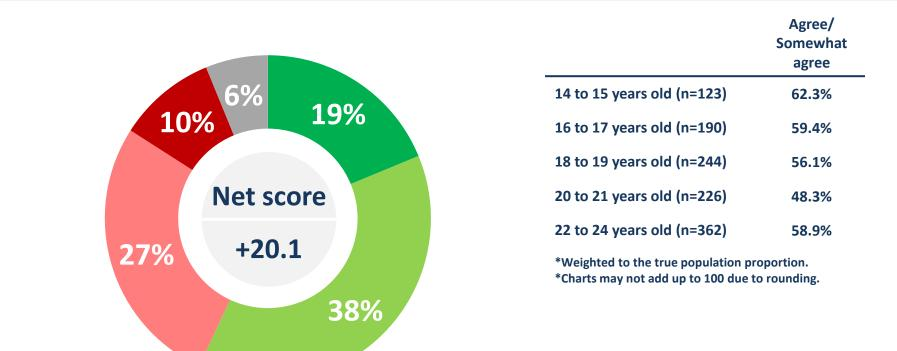
QUESTION – Do you agree, somewhat agree, somewhat disagree or disagree with the following? [RANDOMIZE]

I find women in positions of power approachable

Source: Nanos Research, online survey September 15th to 24th 2019, n=1145 girls 14-24 years of age.

Approachability of men in positions of power







QUESTION – Do you agree, somewhat agree, somewhat disagree or disagree with the following? [RANDOMIZE]

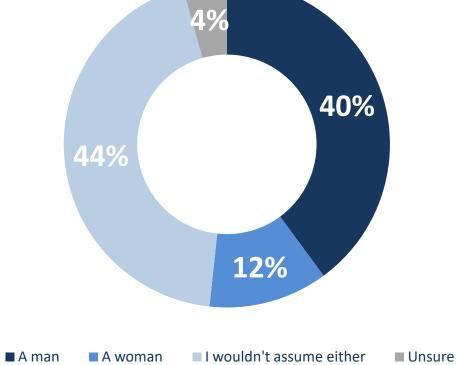
I find men in positions of power approachable

Source: Nanos Research, online survey September 15th to 24th 2019, n=1145 girls 14-24 years of age.

Perceived gender of CEO



		l wouldn't assume either
	14 to 15 years old (n=123)	42.4%
	16 to 17 years old (n=190)	40.2%
400/	18 to 19 years old (n=244)	37.8%
40%	20 to 21 years old (n=226)	49.8%
	22 to 24 years old (n=362)	46.8%
	*Weighted to the true population pr *Charts may not add up to 100 due t	



QUESTION – Think of a CEO, did you picture:

age.

Source: Nanos Research, online survey September 15th to 24th 2019, n=1145 girls 14-24 years of

How: Action (Use your power, talk about it, donate)

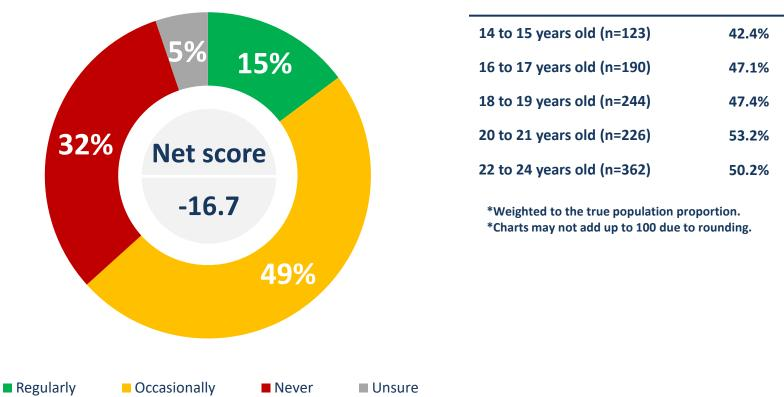


Canadian girls are more likely to say their female peers encourage or somewhat encourage their leadership aspirations than their male peers

Talking about leadership aspirations with family



Occasionally



QUESTION – Do you talk about your leadership aspirations with your family or other trusted adults regularly, occasionally or never?

Source: Nanos Research, online survey September 15th to 24th 2019, n=1145 girls 14-24 years of age.

41

Female peers encouraging leadership aspirations



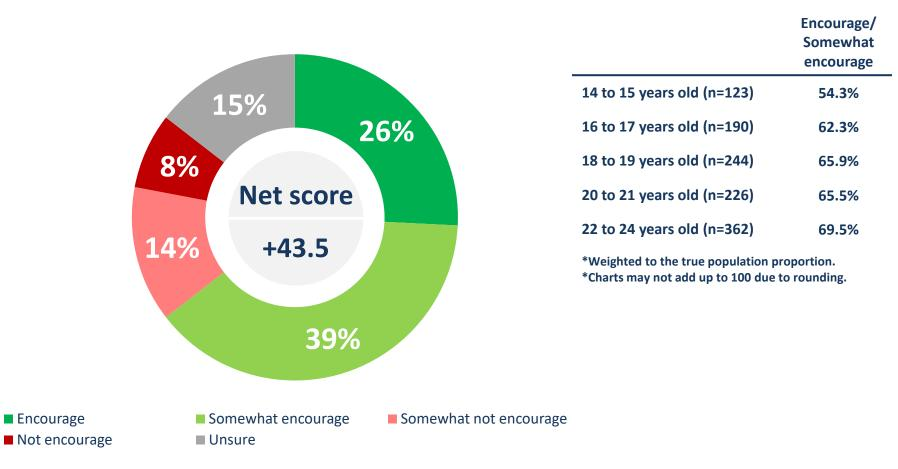
			Encourage/ Somewhat encourage
10%	1	14 to 15 years old (n=123)	77.2%
4%	1	16 to 17 years old (n=190)	81.5%
8%		18 to 19 years old (n=244)	80.1%
Net so	core 41% 2	20 to 21 years old (n=226)	73.4%
		22 to 24 years old (n=362)	79.1%
+66 37%	*	*Weighted to the true population p *Charts may not add up to 100 due t	
 Encourage Somewhat encourage Unsure 	ourage Somewhat not encourage		

QUESTION – Do your female peers encourage, somewhat encourage, somewhat not encourage or not encourage your leadership aspirations?

Source: Nanos Research, online survey September 15th to 24th 2019, n=1145 girls 14-24 years of age.

Male peers encouraging leadership aspirations



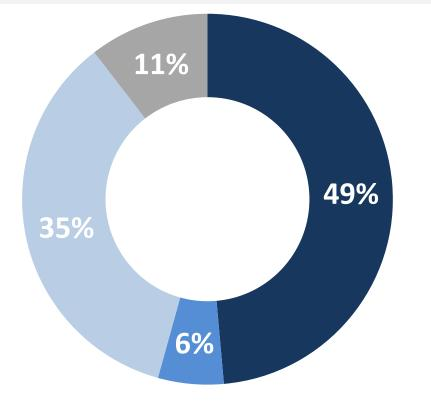


QUESTION – Do your male peers encourage, somewhat encourage, somewhat not encourage or not encourage your leadership aspirations?

Source: Nanos Research, online survey September 15th to 24th 2019, n=1145 girls 14-24 years of age.

43

Treatment of male versus female sports teams



PLAN INTERNATIONAL	Tama Girl		NANOS
-----------------------	----------------------------	--	-------

	Boys' teams are/were treated better
14 to 15 years old (n=123)	44.6%
16 to 17 years old (n=190)	50.7%
18 to 19 years old (n=244)	51.5%
20 to 21 years old (n=226)	47.3%
22 to 24 years old (n=362) *Weighted to the true population of	48.3%

*Weighted to the true population proportion. *Charts may not add up to 100 due to rounding.

- The boys' teams are/were treated better and had a higher status
- The girls' teams are/were treated better and had a higher status
- Both the girls and the boys are treated the same and have the same status
- Unsure

QUESTION – When thinking of sports teams at your current or previous high school, are (or were) the girls' teams treated the same and did they have the same status as the boys' teams?

Source: Nanos Research, online survey September 15th to 24th 2019, n=1145 girls 14-24 years of age.

METHODOLOGY





METHODOLOGY



Nanos conducted an online survey of 1,145 Canadian girls, between 14 and 24 years of age, between September 15th to 24th 2019. Participants were administered a survey online. The results were statistically checked and weighted by age using the latest Census information and the sample is geographically stratified to be representative of Canada.

No margin of error applies to this research.

The research was commissioned by Plan International Canada and was conducted by Nanos Research.

Note: Charts may not add up to 100 due to rounding.



TECHNICAL NOTE



Element	Description	Element	Description					
Research sponsor	Plan International Canada		The results were weighted by age using the latest Census information (2016) and the sample is geographically stratified to					
Population and Final Sample Size	1145 Canadian girls 14 to 24 years of age.	Weighting of Data	ensure a distribution across all regions of Canada. See tables for full weighting disclosure.					
Source of Sample	QuestMindshare and Prodege							
Type of Sample	Non-probability	Screening	Not applicable.					
Margin of Error	No margin of error applies to this research.	Excluded	Individuals younger than 14 years old or older than 24 years old;					
Mode of Survey	Online survey	Demographics	men; individuals without internet could not participate.					
Sampling Method Base	The sampling included Canadian girls from 14 to 24 years old.	Stratification	By age using the latest Census information (2016) and the sample is geographically stratified to be representative of Canada. Smaller areas such as Atlantic Canada were marginally oversampled to allow for a minimum regional sample					
Demographics (Captured)	Atlantic Canada, Quebec, Ontario, Prairies, British Columbia; Girls; between 14 and 24 years old. Six digit postal code was used to validate geography.	Estimated Response Rate	Not applicable.					
Fieldwork/Validation	Not applicable.		Question order in the preceding report reflects the order in					
Number of Calls	Not applicable.	Question Order	which they appeared in the original questionnaire.					
Time of Calls	Participants were not called.	Question Content	All questions asked are contained in the report.					
Field Dates	September 15 th to 24 th , 2019.	Question Wording	The questions in the preceding report are written exactly as they were asked to individuals.					
Language of Survey	The survey was conducted in both English and French.	Research/Data	Nanos Research					
Standards	Nanos Research is a member of the Canadian Research Insights Council (CRIC) and confirms that this research fully complies with all CRIC Standards including the CRIC Public Opinion Research Standards and Disclosure Requirements. https://canadianresearchinsightscouncil.ca/standards/	Collection Supplier	Contact Nanos Research for more information or with any concerns or questions. <u>http://www.nanos.co</u> Telephone:(613) 234-4666 ext. 237 Email: info@nanosresearch.com.					

ABOUT NANOS



R E S E A R C H

SIGNAL LEADERSHIP COMMUNICATION

nanos dimap analytika

manos dimap

NANOS RUTHERFORD McKAY & Co.

As one of North America's premier market and public opinion research firms, we put strategic intelligence into the hands of decision makers. The majority of our work is for private sector and public facing organizations and ranges from market studies, managing reputation through to leveraging data intelligence. Nanos Research offers a vertically integrated full service quantitative and qualitative research practice to attain the highest standards and the greatest control over the research process. www.nanos.co

A public relations consultancy for executives and organizations with images to create, issues to manage, relationships to build, and reputations to protect in a digitally disrupted era. We serve senior leaders with PR counsel that is both strategic and social, informed by a deep understanding of analytics, content, communities, media, sustainability and technology. <u>www.signaleadership.com</u>

This international joint venture between <u>dimap</u> and <u>Nanos</u> brings together top research and data experts from North American and Europe to deliver exceptional data intelligence to clients. The team offers data intelligence services ranging from demographic and sentiment microtargeting; consumer sentiment identification and decision conversion; and, data analytics and profiling for consumer persuasion. <u>www.nanosdimap.com</u>

NRM is an affiliate of Nanos Research and Rutherford McKay Associates. Our service offerings are based on decades of professional experience and extensive research and include public acceptance and engagement, communications audits, and narrative development. <u>www.nrmpublicaffairs.com</u>







TABULATIONS







							Region					Age		
			Canada 2019-09	Atlantic	Quebec	Ontario	Manitoba/Saskatchewan	Alberta	British Columbia/North	14 to 15 years old	16 to 17 years old	18 to 19 years old	20 to 21 years old	22 to 24 years old
Question - Which	Total	Unwgt N	1144	129	199	312	152	175	177	123	190	244	226	361
adjectives most describe a good leader (choose all		Wgt N	999	65	212	399	76	118	128	151	173	185	194	296
that apply).[RANDOMIZE]	Assertive	%	39.4	47.6	25.3	42.4	44.7	40.5	45.1	33.5	37.6	41.7	39.6	41.9
	Organized	%	75.5	75.8	76.0	74.9	72.7	79.1	74.9	72.1	80.4	73.5	76.7	74.9
	Calm	%	51.4	55.7	45.4	49.0	54.7	55.9	60.6	56.2	56.3	48.7	52.9	46.9
	Smart	%	66.8	68.8	65.2	68.3	63.2	67.1	65.8	68.0	65.7	68.6	63.6	67.9
	Bold	%	36.0	27.8	29.2	38.0	36.5	39.9	41.3	36.8	35.4	41.2	32.7	34.7
	Supportive	%	69.3	75.5	62.0	69.5	73.6	74.7	70.1	65.3	70.4	73.1	68.4	68.9
	Emotional	%	8.5	6.7	4.4	11.0	5.7	6.9	11.8	12.3	5.6	12.8	7.4	6.4
	Patient	%	63.9	64.2	58.9	62.5	66.8	69.6	69.2	58.8	67.7	66.1	66.3	61.3
	Humble	%	46.9	42.9	41.2	45.9	49.9	52.2	54.6	39.6	46.4	52.4	45.0	48.6
	Tactful	%	34.6	33.4	31.4	34.1	33.3	34.6	42.8	28.0	30.8	30.4	31.9	44.7
	Strong	%	56.2	57.0	50.1	58.0	59.5	56.5	57.9	49.2	56.9	64.8	50.5	57.5
	Imposing	%	5.9	4.6	13.6	2.7	3.6	6.1	5.2	5.4	5.4	6.7	6.1	6.0
	Stern	%	12.9	13.6	8.5	15.2	15.3	12.0	11.7	19.2	9.6	12.9	10.0	13.3
	Decisive	%	53.2	65.4	53.2	51.7	48.1	56.1	52.2	45.6	57.1	53.5	49.5	57.1
	Passionate	%	62.2	67.5	56.4	64.2	59.2	62.7	63.9	57.4	64.0	69.5	61.7	59.3
	Confident	%	76.4	80.0	69.7	78.2	73.9	78.0	79.8	76.0	79.2	77.1	73.6	76.1
	Caring	%	57.3	55.7	51.4	55.8	60.3	64.9	64.0	62.2	58.4	59.3	52.4	56.1
	Fearless	%	31.2	29.9	24.9	34.6	31.0	29.4	33.1	32.0	29.5	38.9	24.1	31.5
	Empathetic	%	49.6	61.6	46.2	48.8	43.3	49.1	56.0	41.4	49.1	54.5	47.5	52.4
	Helpful	%	62.0	65.9	48.2	65.3	65.3	69.0	64.1	60.8	67.5	60.9	64.0	58.7
	Passive	%	7.0	2.2	8.9	6.0	6.6	9.2	7.3	8.9	8.1	9.2	2.1	7.1
	Quiet	%	3.7	3.9	3.6	3.9	3.2	2.8	4.0	4.4	2.2	3.5	2.1	5.3
	Timid	%	1.7	1.9	1.5	1.8	2.6	1.3	1.5	3.9	2.1	0.6	0.6	1.9
	Gentle	%	21.9	20.6	20.6	19.8	23.7	28.1	24.3	29.0	26.7	23.8	16.7	17.6
	Unsure	%	1.2	1.7	1.8	0.8	0.6	0.9	1.8	4.0	1.5	0.0	1.3	0.2

Nanos conducted an online survey of 1,145 Canadian girls, 14 to 24 years of age, between September 15th to 24th, 2019. <u>www.nanos.co</u>



							Region			Age					
			Canada 2019-09	Atlantic	Quebec	Ontario	Manitoba/Saskatchewan	Alberta	British Columbia/North	14 to 15 years old	16 to 17 years old	18 to 19 years old	20 to 21 years old	22 to 24 years old	
Which adjectives describe	Total	Unwgt N	1143	129	199	311	152	175	177	123	190	244	225	361	
girls (choose all that apply):[RANDOMIZE]		Wgt N	998	65	212	398	76	118	128	151	173	185	192	296	
	Assertive	%	25.7	31.0	17.3	27.9	27.8	25.0	29.1	29.2	26.8	22.1	22.7	27.3	
	Organized	%	49.4	51.8	46.9	51.6	46.7	45.4	51.0	52.7	51.7	47.3	49.2	47.8	
	Calm	%	41.6	42.8	38.0	42.9	37.8	40.5	46.4	40.8	37.4	44.3	41.9	42.7	
	Smart	%	61.6	59.6	57.3	63.8	59.3	64.6	61.5	64.4	58.1	62.4	58.8	63.5	
	Bold	%	36.1	38.0	27.7	37.8	30.6	42.7	40.9	36.6	33.3	35.4	38.2	36.6	
	Supportive	%	51.7	52.5	39.7	55.7	53.8	53.4	55.9	57.1	50.7	49.2	53.3	50.0	
	Emotional	%	54.5	55.7	55.1	52.9	58.0	54.5	55.6	53.4	56.5	55.6	54.4	53.2	
	Patient	%	47.7	53.4	39.0	51.5	46.4	47.7	48.3	48.3	45.5	41.2	49.0	51.9	
	Humble	%	36.9	39.7	24.5	40.0	34.7	41.8	43.2	29.9	37.2	37.5	34.3	41.7	
	Tactful	%	21.2	28.8	16.3	21.1	21.2	22.3	24.9	22.8	19.3	15.6	21.8	24.7	
	Strong	%	52.0	55.8	43.6	55.5	54.2	49.0	54.6	50.3	50.3	52.2	52.7	53.4	
	Imposing	%	11.4	16.3	9.8	10.6	8.9	12.7	14.4	11.0	9.8	9.5	13.1	12.8	
	Stern	%	14.1	17.2	6.4	15.5	11.3	17.8	19.3	17.9	14.7	13.5	12.2	13.5	
	Decisive	%	27.0	34.9	27.0	27.1	19.6	27.6	27.0	27.4	29.1	23.9	23.9	29.7	
	Passionate	%	56.9	54.7	55.1	56.9	60.1	58.5	57.4	50.6	54.1	53.7	56.8	63.8	
	Confident	%	51.8	56.5	43.5	55.4	53.8	50.7	51.6	50.5	47.2	53.7	49.3	55.5	
	Caring	%	59.8	58.0	50.9	62.0	62.4	66.4	60.9	58.3	60.3	57.3	60.5	61.4	
	Fearless	%	37.1	40.2	27.3	40.5	35.5	40.3	39.3	34.9	36.8	34.9	35.3	40.9	
	Empathetic	%	50.4	48.2	41.0	54.1	51.0	53.6	51.7	51.6	44.8	46.0	51.2	55.2	
	Helpful	%	49.3	52.5	41.4	49.5	49.1	56.1	54.0	49.7	51.4	46.1	49.2	49.9	
	Passive	%	20.6	21.2	17.4	19.9	20.6	25.2	23.3	19.4	20.3	20.2	22.5	20.2	
	Quiet	%	26.2	27.8	20.2	27.8	23.7	29.1	29.1	28.9	22.8	27.6	27.0	25.3	
	Timid	%	22.1	22.3	26.4	20.2	23.5	18.6	23.0	26.1	20.3	23.3	20.5	21.3	
	Gentle	%	51.6	47.7	48.8	52.8	50.7	51.3	54.9	47.0	51.3	50.4	53.6	53.4	
	Unsure	%	16.7	22.5	18.2	14.1	15.9	22.1	15.0	15.8	19.5	20.7	16.5	13.2	

Nanos conducted an online survey of 1,145 Canadian girls, 14 to 24 years of age, between September 15th to 24th, 2019. <u>www.nanos.co</u>



							Region			Age					
			Canada 2019-09	Atlantic	Quebec	Ontario	Manitoba/Saskatchewan	Alberta	British Columbia/North	14 to 15 years old	16 to 17 years old	18 to 19 years old	20 to 21 years old	22 to 24 years old	
Question - Which	Total	Unwgt N	1140	128	199	310	152	175	176	122	190	243	225	360	
adjectives describe boys (choose all that		Wgt N	995	65	212	397	76	118	127	150	173	185	192	295	
apply):[RANDOMIZE]	Assertive	%	43.9	46.5	35.0	44.1	53.6	48.5	47.1	43.4	41.1	44.6	40.8	47.5	
	Organized	%	19.2	30.9	13.7	19.2	19.0	21.9	20.1	17.6	20.6	16.0	20.4	20.5	
	Calm	%	21.9	29.7	17.7	21.8	16.2	25.0	25.3	24.8	24.0	23.9	18.9	19.8	
	Smart	%	42.4	47.7	44.1	39.6	45.3	39.4	46.7	38.9	40.7	44.0	42.8	44.0	
	Bold	%	50.7	50.2	40.8	50.7	55.2	60.7	55.2	55.9	47.7	48.7	47.4	53.1	
	Supportive	%	32.7	39.4	28.3	32.6	32.1	34.5	35.1	35.3	31.5	34.6	30.0	32.5	
	Emotional	%	18.9	24.6	15.7	19.1	18.4	21.5	18.6	17.7	21.1	18.4	18.8	18.5	
	Patient	%	22.1	29.7	18.8	22.3	19.2	22.1	25.0	21.6	20.5	20.1	24.2	23.3	
	Humble	%	24.1	27.7	20.2	25.0	24.0	25.2	24.6	23.4	19.6	25.4	22.4	27.2	
	Tactful	%	27.0	29.7	21.1	29.0	29.0	30.0	25.2	27.9	26.2	24.6	27.7	28.0	
	Strong	%	61.9	59.8	61.5	59.7	68.7	62.5	65.8	66.6	62.4	60.3	63.2	59.3	
	Imposing	%	30.0	35.9	41.2	24.8	26.6	32.7	24.2	27.9	26.9	30.3	33.4	30.6	
	Stern	%	32.4	34.1	21.9	31.6	43.2	44.3	34.4	29.1	28.9	35.4	30.5	35.7	
	Decisive	%	38.1	38.2	37.2	38.9	43.7	35.5	35.9	41.5	38.4	34.4	36.6	39.4	
	Passionate	%	32.8	37.4	27.7	32.8	31.9	31.4	40.6	28.2	27.6	33.4	36.2	35.4	
	Confident	%	55.2	54.5	55.2	54.2	58.1	56.8	55.1	52.7	53.6	58.1	55.5	55.3	
	Caring	%	29.7	32.3	25.8	30.9	25.5	29.8	33.1	30.5	29.2	28.2	32.0	28.9	
	Fearless	%	46.6	45.0	42.5	45.3	50.9	51.8	51.0	43.9	43.6	50.2	43.3	49.7	
	Empathetic	%	19.5	27.5	18.8	18.1	16.1	21.8	20.7	17.0	21.1	22.6	19.9	17.6	
	Helpful	%	33.4	39.3	29.8	32.4	33.0	34.5	39.0	30.7	34.3	30.6	31.6	37.3	
	Passive	%	20.9	26.4	15.8	19.7	24.6	28.9	20.6	20.1	23.5	24.5	20.7	17.7	
	Quiet	%	16.2	21.7	17.0	14.8	16.7	16.4	15.7	14.6	16.0	16.0	17.4	16.4	
	Timid	%	14.9	22.2	10.0	15.4	16.6	18.3	13.6	16.7	13.9	15.7	15.4	13.7	
	Gentle	%	22.1	28.0	23.1	19.4	19.8	25.2	24.2	18.4	23.8	21.6	23.7	22.2	
	Unsure	%	18.5	24.1	17.2	19.3	11.4	20.2	17.7	15.2	24.0	20.2	19.2	15.3	

Nanos conducted an online survey of 1,145 Canadian girls, 14 to 24 years of age, between September 15th to 24th, 2019. <u>www.nanos.co</u>



							Region				Age			
			Canada 2019-09	Atlantic	Quebec	Ontario	Manitoba/Saskatchewan	Alberta	British Columbia/North	14 to 15 years old	16 to 17 years old	18 to 19 years old	20 to 21 years old	22 to 24 years old
Question - Do you believe that achieving	Total	Unwgt N	1145	129	199	312	152	175	178	123	190	244	226	362
gender equality benefits:		Wgt N	1000	65	212	399	76	118	129	151	173	185	194	297
	Only/mostly women	%	7.9	3.4	8.0	6.5	8.5	9.8	12.3	10.7	6.4	8.2	7.3	7.6
	All genders equally	%	83.6	88.4	85.4	84.8	81.9	83.4	75.5	81.5	85.8	83.3	82.3	84.4
	Only/mostly men	%	1.9	0.0	0.9	2.7	2.0	1.3	2.1	1.2	3.0	1.9	4.1	0.1
	No one	%	2.0	3.2	1.0	2.5	3.3	0.5	2.2	1.9	1.6	2.4	2.3	2.0
	Unsure	%	4.6	4.9	4.6	3.4	4.2	5.0	7.9	4.8	3.2	4.1	4.0	5.9

							Region					Age		
			Canada 2019-09	Atlantic	Quebec	Ontario	Manitoba/Saskatchewan	Alberta	British Columbia/North	14 to 15 years old	16 to 17 years old	18 to 19 years old	20 to 21 years old	22 to 24 years old
Question - In general do you think	Total	Unwgt N	1145	129	199	312	152	175	178	123	190	244	226	362
girls/women do more, somewhat more, the same, somewhat less or less household chores as boys/men in your home?		Wgt N	1000	65	212	399	76	118	129	151	173	185	194	297
	More	%	36.1	28.3	25.0	42.3	44.4	40.3	30.0	35.4	37.0	34.4	36.7	36.5
	Somewhat more	%	36.2	40.9	39.9	34.0	30.9	33.9	39.5	35.7	37.4	40.3	35.0	33.9
	The same	%	20.6	24.6	19.4	19.1	19.8	22.1	24.3	21.7	18.4	17.6	20.6	23.2
	Somewhat less	%	3.1	2.3	8.4	1.5	1.7	0.0	3.3	3.2	3.1	2.2	2.8	3.7
	Less	%	1.3	0.9	2.4	0.5	2.1	2.1	1.2	1.3	1.9	2.0	0.2	1.4
	Unsure	%	2.7	3.0	4.9	2.5	1.1	1.6	1.8	2.7	2.3	3.4	4.7	1.3

Nanos conducted an online survey of 1,145 Canadian girls, 14 to 24 years of age, between September 15th to 24th, 2019.



		-					Region					Age		
			Canada 2019-09	Atlantic	Quebec	Ontario	Manitoba/Saskatchewan	Alberta	British Columbia/North	14 to 15 years old	16 to 17 years old	18 to 19 years old	20 to 21 years old	22 to 24 years old
Question - Do you regularly, occasionally	Total	Unwgt N	1145	129	199	312	152	175	178	123	190	244	226	362
or never feel pressure to change how you act		Wgt N	1000	65	212	399	76	118	129	151	173	185	194	297
in order to achieve your leadership	Regularly	%	19.0	13.6	18.4	22.3	12.9	20.3	14.6	16.6	20.4	16.1	17.6	22.0
aspirations?	Occasionally	%	57.0	56.7	56.1	55.4	58.9	57.3	62.5	55.8	54.6	60.2	60.5	54.8
	Never	%	15.9	19.9	15.3	15.3	14.4	16.1	17.6	16.2	12.2	17.1	13.7	18.7
	Unsure	%	8.1	9.7	10.2	7.0	13.7	6.4	5.3	11.4	12.9	6.6	8.2	4.4

Do you agree, somewhat agree, somewhat disagree or disagree with the following statements [RANDOMIZE]

							Region					Age		
			Canada 2019-09	Atlantic	Quebec	Ontario	Manitoba/Saskatchewan	Alberta	British Columbia/North	14 to 15 years old	16 to 17 years old	18 to 19 years old	20 to 21 years old	22 to 24 years old
Question - People thought of me as smart	Total	Unwgt N	1145	129	199	312	152	175	178	123	190	244	226	362
growing up		Wgt N	1000	65	212	399	76	118	129	151	173	185	194	297
	Agree	%	49.5	61.2	52.5	48.3	47.1	49.7	43.4	48.7	48.7	50.7	43.1	53.8
	Somewhat agree	%	34.0	21.3	31.4	37.3	33.2	33.8	35.1	34.2	33.7	32.7	38.9	31.6
	Somewhat disagree	%	8.8	11.4	10.7	7.7	10.4	6.5	9.2	7.4	11.6	9.3	8.9	7.6
	Disagree	%	4.4	2.5	3.0	3.7	5.4	6.4	7.5	7.7	3.4	4.2	4.1	3.5
	Unsure	%	3.3	3.7	2.4	3.0	3.9	3.6	4.8	1.9	2.5	3.1	5.0	3.5



Do you agree, somewhat agree, somewhat disagree or disagree with the following statements [RANDOMIZE]

							Region					Age		
			Canada 2019-09	Atlantic	Quebec	Ontario	Manitoba/Saskatchewan	Alberta	British Columbia/North	14 to 15 years old	16 to 17 years old	18 to 19 years old	20 to 21 years old	22 to 24 years old
Question - Girls and women have the	Total	Unwgt N	1145	129	199	312	152	175	178	123	190	244	226	362
natural abilities required to be good		Wgt N	1000	65	212	399	76	118	129	151	173	185	194	297
leaders	Agree	%	44.4	49.5	43.7	43.4	44.6	50.8	39.9	44.3	40.6	46.1	41.1	47.7
	Somewhat agree	%	37.4	35.4	36.5	39.1	36.3	33.6	39.3	36.0	42.2	37.9	36.8	35.6
	Somewhat disagree	%	9.2	5.9	8.8	9.6	12.2	7.6	10.1	12.0	8.9	9.0	10.7	7.2
	Disagree	%	4.3	2.2	4.5	3.5	3.3	4.2	8.5	5.1	3.3	3.0	3.4	6.0
	Unsure	%	4.6	7.0	6.5	4.4	3.7	3.8	2.2	2.6	5.1	4.0	8.0	3.5

Do you agree, somewhat agree, somewhat disagree or disagree with the following statements [RANDOMIZE]

							Region					Age		
			Canada 2019-09	Atlantic	Quebec	Ontario	Manitoba/Saskatchewan	Alberta	British Columbia/North	14 to 15 years old	16 to 17 years old	18 to 19 years old	20 to 21 years old	22 to 24 years old
Question - My opinions are/were valued when	Total	Unwgt N	1145	129	199	312	152	175	178	123	190	244	226	362
I was in school		Wgt N	1000	65	212	399	76	118	129	151	173	185	194	297
	Agree	%	28.4	30.6	27.9	28.3	25.7	27.8	30.5	33.3	37.7	26.7	22.3	25.4
	Somewhat agree	%	43.8	44.8	39.4	44.9	40.9	50.8	42.2	44.9	36.1	41.8	46.7	47.0
	Somewhat disagree	%	15.9	13.8	17.4	16.2	18.6	14.1	13.3	10.1	13.4	17.7	15.8	19.1
	Disagree	%	7.3	5.4	8.5	6.2	12.5	5.8	8.1	8.3	9.5	8.8	5.5	5.8
	Unsure	%	4.7	5.4	6.8	4.4	2.2	1.5	5.9	3.4	3.4	5.0	9.6	2.7

Nanos conducted an online survey of 1,145 Canadian girls, 14 to 24 years of age, between September 15th to 24th, 2019.



Do you agree, somewhat agree, somewhat disagree or disagree with the following statements [RANDOMIZE]

							Region					Age		
			Canada 2019-09	Atlantic	Quebec	Ontario	Manitoba/Saskatchewan	Alberta	British Columbia/North	14 to 15 years old	16 to 17 years old	18 to 19 years old	20 to 21 years old	22 to 24 years old
Question - Boys and men have the natural	Total	Unwgt N	1145	129	199	312	152	175	178	123	190	244	226	362
abilities required to be good leaders		Wgt N	1000	65	212	399	76	118	129	151	173	185	194	297
	Agree	%	32.8	32.2	31.2	33.1	31.9	39.8	29.1	29.9	31.4	38.8	26.7	35.4
	Somewhat agree	%	36.9	44.1	40.4	37.0	39.4	32.0	30.1	38.9	38.1	32.7	42.0	34.4
	Somewhat disagree	%	14.7	11.8	13.4	14.2	14.2	13.1	21.7	15.8	14.5	14.9	14.1	14.5
	Disagree	%	10.4	7.8	9.0	10.4	7.8	10.9	15.1	10.9	10.6	7.9	8.4	12.9
	Unsure	%	5.2	4.1	5.9	5.3	6.8	4.1	4.1	4.4	5.4	5.7	8.7	2.7

Do you agree, somewhat agree, somewhat disagree or disagree with the following statements [RANDOMIZE]

							Region					Age		
			Canada 2019-09	Atlantic	Quebec	Ontario	Manitoba/Saskatchewan	Alberta	British Columbia/North	14 to 15 years old	16 to 17 years old	18 to 19 years old	20 to 21 years old	22 to 24 years old
Question - My gender holds back my ability to	Total	Unwgt N	1145	129	199	312	152	175	178	123	190	244	226	362
be a leader		Wgt N	1000	65	212	399	76	118	129	151	173	185	194	297
	Agree	%	7.9	9.1	9.2	8.3	10.8	6.2	3.9	5.8	4.2	10.0	8.2	9.6
	Somewhat agree	%	28.8	23.0	27.4	30.1	28.6	28.2	30.9	24.4	26.9	31.5	32.0	28.4
	Somewhat disagree	%	16.7	12.0	18.5	15.4	21.2	17.2	17.4	9.1	20.6	19.1	17.2	16.5
	Disagree	%	40.8	49.7	37.9	40.9	35.1	43.2	42.3	52.9	41.6	38.3	33.8	40.4
	Unsure	%	5.7	6.2	7.0	5.4	4.3	5.2	5.4	7.7	6.7	1.1	8.7	5.0

Nanos conducted an online survey of 1,145 Canadian girls, 14 to 24 years of age, between September 15th to 24th, 2019.



							Region					Age		
			Canada 2019-09	Atlantic	Quebec	Ontario	Manitoba/Saskatchewan	Alberta	British Columbia/North	14 to 15 years old	16 to 17 years old	18 to 19 years old	20 to 21 years old	22 to 24 years old
Question - In general, are you confident,	Total	Unwgt N	1145	129	199	312	152	175	178	123	190	244	226	362
somewhat confident, somewhat not		Wgt N	1000	65	212	399	76	118	129	151	173	185	194	297
confident or not confident in your leadership abilities?	Confident	%	27.1	25.9	29.1	27.7	22.9	28.5	23.5	22.8	26.9	28.0	20.7	32.9
	Somewhat confident	%	48.0	45.2	48.3	48.0	50.6	46.8	48.5	50.6	45.7	46.4	51.0	47.0
	Somewhat not confident	%	14.6	17.8	13.6	13.4	12.9	17.7	16.1	16.9	18.9	12.9	13.2	12.7
	Not confident	%	7.4	8.3	5.1	8.1	10.6	5.1	9.2	8.4	7.2	10.7	7.8	4.8
	Unsure	%	2.9	2.8	3.9	2.8	3.1	1.9	2.6	1.3	1.3	2.0	7.3	2.5

Nanos conducted an online survey of 1,145 Canadian girls, 14 to 24 years of age, between September 15th to 24th, 2019.



Where do you feel that you had/have opportunities to become a leader? Please rank the following where 1 is the place where you had the best opportunities to become a leader, 2 the second best place to become a leader and so on. [RANDOMIZE]

		-					Region					Age		
			Canada 2019-09	Atlantic	Quebec	Ontario	Manitoba/Saskatchewan	Alberta	British Columbia/North	14 to 15 years old	16 to 17 years old	18 to 19 years old	20 to 21 years old	22 to 24 years old
Question - Rank 1	Total	Unwgt N	1114	126	193	305	146	171	173	120	184	240	219	351
		Wgt N	974	64	206	390	73	115	125	147	168	182	188	290
	Family	%	19.1	15.8	24.6	21.1	10.6	18.4	11.6	20.9	15.8	21.4	14.2	22.0
	In a workplace	%	10.8	19.4	11.6	8.9	8.8	9.8	13.2	4.1	6.7	8.7	16.1	14.5
	Educational institutions	%	15.1	11.9	12.8	16.2	13.7	16.9	15.9	11.5	17.2	15.1	16.4	14.7
	Clubs and Community Groups	%	7.4	13.4	3.7	6.9	11.0	8.9	8.9	9.4	6.4	7.0	5.9	8.4
	Within peer groups	%	15.2	9.9	10.7	16.0	20.1	15.8	19.7	17.7	15.1	15.8	15.9	13.3
	Sports and Activities	%	12.1	14.1	12.3	11.8	17.5	8.9	11.4	11.7	12.6	14.0	13.0	10.2
	Volunteerism and activism	%	9.6	6.6	8.6	10.5	8.2	12.4	8.6	10.2	13.7	9.5	9.3	7.3
	I have had no opportunities to become a leader	%	7.6	6.4	11.5	6.0	8.4	6.7	7.0	12.5	7.4	6.6	6.5	6.6
	Other	%	0.1	0.0	0.5	0.0	0.0	0.0	0.0	0.0	0.0	0.6	0.0	0.0
	Unsure	%	2.8	2.5	3.6	2.6	1.6	2.1	3.7	2.0	4.9	1.5	2.7	3.0

Nanos conducted an online survey of 1,145 Canadian girls, 14 to 24 years of age, between September 15th to 24th, 2019.



Where do you feel that you had/have opportunities to become a leader? Please rank the following where 1 is the place where you had the best opportunities to become a leader, 2 the second best place to become a leader and so on. [RANDOMIZE]

							Region					Age		
			Canada 2019-09	Atlantic	Quebec	Ontario	Manitoba/Saskatchewan	Alberta	British Columbia/North	14 to 15 years old	16 to 17 years old	18 to 19 years old	20 to 21 years old	22 to 24 years old
Question - Rank 2	Total	Unwgt N	1001	107	160	278	136	158	162	103	168	222	196	312
		Wgt N	875	56	171	354	69	107	117	128	152	168	169	258
	Family	%	17.0	11.8	19.6	16.1	19.6	15.5	18.3	28.2	7.7	12.9	19.3	18.2
	In a workplace	%	9.9	8.3	12.7	11.1	5.9	7.2	7.5	2.9	9.6	9.7	9.4	13.9
	Educational institutions	%	13.7	16.6	11.5	14.8	14.3	14.4	11.4	14.5	14.0	8.7	14.9	15.6
	Clubs and Community Groups	%	13.3	14.0	9.8	13.5	13.4	13.5	17.3	10.6	15.7	18.1	11.5	11.3
	Within peer groups	%	21.2	26.8	21.5	21.9	22.8	19.5	16.2	15.0	28.7	28.8	17.6	17.2
	Sports and Activities	%	12.2	7.4	14.4	10.8	12.9	13.6	13.9	16.6	12.2	8.4	13.7	11.6
	Volunteerism and activism	%	10.1	13.3	7.4	9.4	7.9	13.8	12.4	11.1	8.2	10.1	11.0	10.1
	I have had no opportunities to become a leader	%	2.2	0.5	1.8	2.4	1.9	2.4	2.9	1.1	3.3	3.0	2.0	1.6
	Unsure	%	0.4	1.3	1.3	0.0	1.4	0.0	0.0	0.0	0.5	0.3	0.6	0.6

Nanos conducted an online survey of 1,145 Canadian girls, 14 to 24 years of age, between September 15th to 24th, 2019.



Where do you feel that you had/have opportunities to become a leader? Please rank the following where 1 is the place where you had the best opportunities to become a leader, 2 the second best place to become a leader and so on. [RANDOMIZE]

		-					Region					Age		
			Canada 2019-09	Atlantic	Quebec	Ontario	Manitoba/Saskatchewan	Alberta	British Columbia/North	14 to 15 years old	16 to 17 years old	18 to 19 years old	20 to 21 years old	22 to 24 years old
Question - Rank 3	Total	Unwgt N	885	88	138	262	110	146	141	92	145	197	176	275
		Wgt N	788	49	148	335	54	99	102	116	135	150	154	233
	Family	%	14.8	17.3	18.1	13.9	14.3	12.7	14.4	8.2	13.8	18.0	14.6	16.8
	In a workplace	%	11.9	4.9	16.2	8.1	15.4	17.2	14.5	1.7	8.2	10.0	19.8	15.2
	Educational institutions	%	15.8	13.2	11.0	19.0	17.0	16.4	12.1	15.7	14.4	13.3	19.2	16.0
	Clubs and Community Groups	%	12.6	14.9	8.7	14.2	12.1	11.2	13.2	16.1	15.1	14.6	5.8	12.5
	Within peer groups	%	16.8	8.6	13.9	17.5	15.7	20.0	20.2	20.4	16.7	15.3	15.8	16.8
	Sports and Activities	%	11.0	14.5	14.1	10.2	6.5	13.0	8.3	16.6	10.8	12.0	10.8	7.9
	Volunteerism and activism	%	15.0	24.5	17.3	14.4	16.7	7.9	15.2	18.8	18.5	14.4	13.3	12.6
	I have had no opportunities to become a leader	%	2.0	2.1	0.7	2.7	2.3	1.2	2.1	2.5	2.5	2.0	0.7	2.3
	Other	%	0.1	0.0	0.0	0.0	0.0	0.6	0.0	0.0	0.0	0.4	0.0	0.0

Nanos conducted an online survey of 1,145 Canadian girls, 14 to 24 years of age, between September 15th to 24th, 2019.



Where do you feel that you had/have opportunities to become a leader? Please rank the following where 1 is the place where you had the best opportunities to become a leader, 2 the second best place to become a leader and so on. [RANDOMIZE]

		-					Region					Age		
			Canada 2019-09	Atlantic	Quebec	Ontario	Manitoba/Saskatchewan	Alberta	British Columbia/North	14 to 15 years old	16 to 17 years old	18 to 19 years old	20 to 21 years old	22 to 24 years old
uestion - Rank 4	Total	Unwgt N	772	78	118	229	97	126	124	79	121	175	153	244
		Wgt N	681	42	126	292	45	86	89	96	109	135	135	206
	Family	%	13.3	10.9	11.9	13.5	10.0	18.0	13.2	16.3	19.5	13.0	9.0	11.9
	In a workplace	%	11.2	24.3	8.6	8.8	16.8	10.6	14.7	5.6	9.9	14.5	10.1	13.2
	Educational institutions	%	13.7	19.1	17.8	11.1	8.8	11.4	18.8	14.8	13.0	13.7	11.8	14.9
	Clubs and Community Groups	%	17.9	8.4	20.2	20.9	11.2	17.3	13.2	24.3	18.5	15.0	19.7	15.2
	Within peer groups	%	15.0	12.9	19.5	12.3	19.3	16.5	15.2	20.3	15.9	10.9	18.1	12.8
	Sports and Activities	%	11.2	8.2	8.6	13.9	13.5	9.4	8.2	5.4	8.9	13.6	12.5	12.8
	Volunteerism and activism	%	15.7	12.4	10.9	18.2	18.9	14.4	15.8	12.4	12.4	15.7	17.0	18.3
	I have had no opportunities to become a leader	%	1.8	3.7	2.6	1.3	1.4	2.4	1.1	1.0	1.9	3.7	1.7	0.9

Nanos conducted an online survey of 1,145 Canadian girls, 14 to 24 years of age, between September 15th to 24th, 2019.

www.nanos.co



Where do you feel that you had/have opportunities to become a leader? Please rank the following where 1 is the place where you had the best opportunities to become a leader, 2 the second best place to become a leader and so on. [RANDOMIZE]

		_					Region					Age		
			Canada 2019-09	Atlantic	Quebec	Ontario	Manitoba/Saskatchewan	Alberta	British Columbia/North	14 to 15 years old	16 to 17 years old	18 to 19 years old	20 to 21 years old	22 to 24 years ol
uestion - Rank 5	Total	Unwgt N	658	66	98	200	79	106	109	71	100	153	122	212
		Wgt N	583	34	105	256	36	74	78	86	90	119	108	181
	Family	%	13.4	10.8	10.8	14.4	12.7	10.2	17.8	12.3	15.2	12.4	12.7	14.0
	In a workplace	%	14.8	13.7	24.7	12.9	12.2	12.9	11.0	16.0	15.4	12.9	12.0	16.8
	Educational institutions	%	13.0	18.0	8.0	13.5	18.4	15.7	11.0	16.9	11.0	18.0	11.0	10.2
	Clubs and Community Groups	%	15.7	15.9	15.1	15.2	20.5	20.3	11.3	15.4	17.1	13.7	22.2	12.5
	Within peer groups	%	9.7	15.2	7.4	9.3	11.4	9.9	10.6	5.8	9.9	9.1	6.6	13.7
	Sports and Activities	%	13.8	14.6	16.4	14.2	7.9	9.0	16.2	11.6	14.5	10.8	15.1	15.8
	Volunteerism and activism	%	16.6	9.6	14.3	18.1	15.9	17.2	17.7	17.9	16.1	18.8	17.9	14.0
	I have had no opportunities to become a leader	%	3.0	2.2	3.2	2.3	1.1	4.8	4.3	4.0	0.8	4.2	2.4	3.1

Nanos conducted an online survey of 1,145 Canadian girls, 14 to 24 years of age, between September 15th to 24th, 2019.



Where do you feel that you had/have opportunities to become a leader? Please rank the following where 1 is the place where you had the best opportunities to become a leader, 2 the second best place to become a leader and so on. [RANDOMIZE]

		_					Region					Age		
			Canada 2019-09	Atlantic	Quebec	Ontario	Manitoba/Saskatchewan	Alberta	British Columbia/North	14 to 15 years old	16 to 17 years old	18 to 19 years old	20 to 21 years old	22 to 24 years old
Question - Rank 6	Total	Unwgt N	550	53	72	175	67	89	94	55	85	132	99	179
		Wgt N	484	27	77	222	31	60	67	65	76	101	88	153
	Family	%	13.2	9.5	10.2	12.9	17.8	18.1	12.9	10.4	13.7	13.1	18.5	11.3
	In a workplace	%	18.2	20.2	20.8	18.1	25.7	15.2	13.8	23.7	16.0	20.0	14.5	17.9
	Educational institutions	%	11.4	7.0	19.2	9.7	6.1	8.8	14.5	9.1	12.5	16.4	12.8	7.6
	Clubs and Community Groups	%	13.3	10.6	11.3	14.9	12.5	8.6	16.1	8.4	11.6	13.2	11.2	17.6
	Within peer groups	%	12.9	17.2	9.7	17.2	6.1	10.0	6.0	14.8	8.3	8.8	18.4	13.8
	Sports and Activities	%	15.9	17.3	12.6	13.0	17.3	27.0	17.9	21.8	20.6	13.2	10.1	16.1
	Volunteerism and activism	%	13.3	14.7	16.3	11.5	14.5	12.3	15.9	11.8	12.9	14.4	13.4	13.4
	I have had no opportunities to become a leader	%	1.8	3.5	0.0	2.6	0.0	0.0	3.0	0.0	4.4	0.9	1.1	2.3

Nanos conducted an online survey of 1,145 Canadian girls, 14 to 24 years of age, between September 15th to 24th, 2019.



Where do you feel that you had/have opportunities to become a leader? Please rank the following where 1 is the place where you had the best opportunities to become a leader, 2 the second best place to become a leader and so on. [RANDOMIZE]

							Region					Age		
			Canada 2019-09	Atlantic	Quebec	Ontario	Manitoba/Saskatchewan	Alberta	British Columbia/North	14 to 15 years old	16 to 17 years old	18 to 19 years old	20 to 21 years old	22 to 24 years old
Question - Rank 7	Total	Unwgt N	441	41	55	139	57	70	79	43	63	108	77	150
		Wgt N	386	22	59	176	26	47	55	51	56	80	70	129
	Family	%	13.0	20.8	10.7	8.9	28.7	14.0	17.3	11.2	16.4	15.5	11.3	11.7
	In a workplace	%	18.4	5.0	18.0	20.5	16.9	19.5	17.4	32.2	16.7	13.9	24.0	13.5
	Educational institutions	%	10.7	18.5	5.2	11.1	12.7	12.0	10.5	9.6	8.4	8.3	11.8	13.1
	Clubs and Community Groups	%	11.6	8.5	9.3	11.8	5.9	15.1	14.1	8.6	17.3	8.1	11.8	12.2
	Within peer groups	%	7.9	11.1	12.9	5.3	2.9	11.3	9.2	12.0	7.3	4.9	8.8	8.0
	Sports and Activities	%	21.6	25.0	18.7	24.5	22.0	15.3	19.2	11.0	19.2	30.3	22.8	20.8
	Volunteerism and activism	%	12.4	7.5	23.5	12.1	9.4	10.2	6.7	9.2	10.2	14.1	7.6	16.2
	I have had no opportunities to become a leader	%	4.1	3.6	1.7	5.2	1.7	2.6	5.6	6.2	4.4	3.7	1.9	4.5
	Other	%	0.2	0.0	0.0	0.5	0.0	0.0	0.0	0.0	0.0	1.2	0.0	0.0

Nanos conducted an online survey of 1,145 Canadian girls, 14 to 24 years of age, between September 15th to 24th, 2019.



Where do you feel that you had/have opportunities to become a leader? Please rank the following where 1 is the place where you had the best opportunities to become a leader, 2 the second best place to become a leader and so on. [RANDOMIZE]

							Region					Age		
			Canada 2019-09	Atlantic	Quebec	Ontario	Manitoba/Saskatchewan	Alberta	British Columbia/North	14 to 15 years old	16 to 17 years old	18 to 19 years old	20 to 21 years old	22 to 24 years old
Question - Rank 8	Total	Unwgt N	201	16	30	63	25	28	39	25	34	49	30	63
		Wgt N	178	8	32	79	12	20	28	28	31	37	27	55
	Family	%	6.8		6.0	8.6			4.8		5.8	10.0	6.7	2.2
	In a workplace	%	8.0		3.1	12.6			4.8		17.9	6.3	6.7	7.5
	Educational institutions	%	9.3		6.2	11.1			14.7		1.1	11.1	5.6	10.3
	Clubs and Community Groups	%	6.5		10.0	4.0			1.9		0.0	12.7	10.7	3.0
	Within peer groups	%	2.8		0.0	0.0			6.7		8.2	4.5	0.0	1.3
	Sports and Activities	%	6.6		9.7	6.4			6.8		6.4	6.8	12.3	6.9
	Volunteerism and activism	%	8.9		6.7	7.6			16.0		8.0	4.7	4.6	9.0
	I have had no opportunities to become a leader	%	50.6		55.2	49.6			44.1		52.6	43.8	53.4	59.8
	Other	%	0.5		2.9	0.0			0.0		0.0	0.0	0.0	0.0

Nanos conducted an online survey of 1,145 Canadian girls, 14 to 24 years of age, between September 15th to 24th, 2019.



Where do you feel that you had/have opportunities to become a leader? Please rank the following where 1 is the place where you had the best opportunities to become a leader, 2 the second best place to become a leader and so on. [RANDOMIZE]

						Region					Age		
		Canada 2019-09	Atlantic	Quebec	Ontario	Manitoba/Saskatchewan	Alberta	British Columbia/North	14 to 15 years old	16 to 17 years old	18 to 19 years old	20 to 21 years old	22 to 24 years old
Total	Unwgt N	169	15	27	55	18	22	32	20	27	41	27	54
	Wgt N	152	8	29	69	9	15	22	22	25	31	24	49
Family	%	6.5			3.7			10.4			5.1		5.8
In a workplace	%	5.0			8.3			2.4			4.9		2.5
Educational institutions	%	7.1			8.3			13.7			12.6		10.4
Clubs and Community Groups	%	7.9			6.5			3.6			6.0		5.0
Within peer groups	%	2.4			1.7			8.0			0.0		4.0
Sports and Activities	%	3.5			3.7			3.0			2.8		6.5
Volunteerism and activism	%	4.3			5.4			8.1			7.3		0.0
Other (specify below)	%	20.6			22.3			19.1			20.0		16.6
Unsure	%	19.1			12.7			24.5			22.2		25.1
I have had no opportunities to become a leader	%	23.6			27.4			7.0			19.0		24.0
	Family In a workplace Educational institutions Clubs and Community Groups Within peer groups Sports and Activities Volunteerism and activism Other (specify below) Unsure I have had no opportunities to	NWgt NFamily%In a workplace%Educational institutions%Clubs and Community Groups%Within peer groups%Within peer groups%Sports and Activities%Volunteerism and activism%Other (specify below)%Unsure%I have had no opportunities to%	2019-09TotalUnwgt N169 NWgt N152Family%6.5In a workplace%5.0Educational institutions%7.1Clubs and Community Groups%7.9Within peer groups%2.4Sports and Activities activism%3.5Volunteerism and activism%20.6Unsure%19.1I have had no opportunities to%23.6	2019-09AtlanticTotalUnwgt N16915 NWgt N1528Family%6.5In a workplace%5.0Educational institutions%7.1Clubs and Community Groups%2.4Within peer groups%3.5Volunteerism and activism%3.5Other (specify below)%20.6Unsure%19.1I have had no opportunities to%23.6	2019-09AtlanticQuebecTotalUnwgt N1691527Wgt N152829Family%6.5829In a workplace%5.05.05.0Educational institutions%7.15.05.0Clubs and Community Groups%2.45.05.0Within peer groups%2.45.05.0Volunteerism and activism%3.55.05.0Other (specify below)%20.65.05.0I have had no opportunities to%23.65.05.0	Z019-09AtlanticQuebecOntarioTotalUnwgt N169152755Wgt N15282969Family%6.53.73.7In a workplace%5.08.38.3Educational institutions%7.18.3Clubs and Community Groups%2.41.7Within peer groups%2.41.7Sports and Activities%3.53.7Volunteerism and activism%20.62.3Other (specify below)%20.62.3I have had no opportunities to%23.61.7	Canada 2019-09AtlanticQuebecOntarioManitoba/SaskatchewanTotalUnwgt N16915275518Wgt N152829699Family%6.53.78.3In a workplace%5.08.38.3Educational institutions%7.18.3Clubs and Community Groups%7.96.56.5Within peer groups%2.41.7Sports and Activities%3.53.7Volunteerism and activism%20.622.3Unsure%19.112.7I have had no opportunities to%23.627.4	Canada 2019-09AtlanticQuebecOntarioManitoba/SaskatchewanAlbertaTotalUnwgt N1691527551822Wgt N15282969915Family%6.53.78.3In a workplace%5.08.38.3Educational institutions%7.18.3Clubs and Community Groups%2.41.7Within peer groups%3.53.7Volunteerism and activism%3.53.7Other (specify below)%20.6 \cdot 5.4Insure%19.112.7Ihave had no opportunities to%23.627.4Insure%23.6 \cdot 27.4	Canada 2019-09AtlanticQuebecOntarioManitoba/SaskatchewanAlbertaBritish Columbia/NorthTotalMongt N169152755182232Wgt N1528296991522Family%6.53.73.710.4In a workplace%5.08.396.513.7Educational institutions%7.11.58.31.13.7Clubs and Community Groups%2.45.46.53.7Within peer groups%3.51.53.71.5Sports and Activities%3.53.73.7Other (specify below)%20.65.45.41.2Unsure%3.61.52.23.5Inake had no opportunities to%2.3.62.41.5Inake had no opportunities to%3.62.41.2Inake had no opportunities to%3.62.42.4Inake had no opportunities to%3.62.43.7Inake had no opportunities to%3.62.42.43.6Inake had no opportunities to%3.62.42.44.3Inake had no opportunities to%3.62.42.44.5Inake had no opportunities to%3.62.43.74.5Inake had no opportunities to%3.6 <t< td=""><td>Canada 2019-09Atlantic QuebeQuebeOn tario Manitoba/SaskatchewanAlberta AlbertaBritish columbia/North$\frac{14 to 15}{yeers old}$TotalUnwgr N16915275518223220Wgt N152829699152222Family%6.53.73.710.4In a workplace%5.08.32.113.7Glucational institutions%7.15.58.33.6Clubs and Community Groups%7.96.51.78.33Within peer groups%2.43.73.63.6Volunteerism and activism%2.63.73.7Other (specify below)%2.065.41.279.10.1Unsure%19.122.324.519.1Unsure%3.62.224.519.1Unsure%3.62.43.73.6Unsure%3.63.73.73.0Unsure%3.62.42.419.1Unsure%3.62.42.424.5Unsure%3.63.73.73.0Unsure%3.62.42.424.5Unsure%3.63.7</td><td>Canada 2019-09AtlanticQuebecOntarioManitoba/SaskatchewanAlbertaColumbia/North14 to 15 years old16 to 17 years oldTotalUnwagt N1691527551822322027Wgt N15282969915222225Family%6.53.78.3242.410.41516 to 17 years oldIn a workplace%5.05.08.32.413.713.713.7Educational institutions%7.11.55.66.53.63.63.6Clubs and Community Groups%2.41.51.61.73.63.63.7Volunteerism and activism%2.61.52.42.41.43.61.4Other (specify below)%2.061.52.42.41.21.22.41.4Unsure%3.51.52.42.41.43.61.41.41.41.41.41.41.41.4Volunteerism and activism%2.062.42.42.42.41.4</td><td>Canada 2019-09 Atlantic 2019-09 Atlantic Atlantic Quebec Quebec Ontario Manitob/Saskatchewan Alberta Columbia/North Columbia/North At ba 15 years old $18 to 19years old Total UmwgtN 169 15 27 55 18 22 32 20 27 41 Wgt N 152 8 29 69 9 15 22 22 25 31 Family % 6.5 8.3 10.4 4.9 In a workplace % 7.0 8.3 6.5 3.6 4.9 Educationalinstitutions % 7.1 8.3 8.3 8.3 8.3 8.0$</td><td>Image: space space</td></t<>	Canada 2019-09Atlantic QuebeQuebeOn tario Manitoba/SaskatchewanAlberta AlbertaBritish columbia/North $\frac{14 to 15}{yeers old}$ TotalUnwgr N16915275518223220Wgt N152829699152222Family%6.53.73.710.4In a workplace%5.08.32.113.7Glucational institutions%7.15.58.33.6Clubs and Community Groups%7.96.51.78.33Within peer groups%2.43.73.63.6Volunteerism and activism%2.63.73.7Other (specify below)%2.065.41.279.10.1Unsure%19.122.324.519.1Unsure%3.62.224.519.1Unsure%3.62.43.73.6Unsure%3.63.73.73.0Unsure%3.62.42.419.1Unsure%3.62.42.424.5Unsure%3.63.73.73.0Unsure%3.62.42.424.5Unsure%3.63.7	Canada 2019-09AtlanticQuebecOntarioManitoba/SaskatchewanAlbertaColumbia/North14 to 15 years old16 to 17 years oldTotalUnwagt N1691527551822322027Wgt N15282969915222225Family%6.53.78.3242.410.41516 to 17 years oldIn a workplace%5.05.08.32.413.713.713.7Educational institutions%7.11.55.66.53.63.63.6Clubs and Community Groups%2.41.51.61.73.63.63.7Volunteerism and activism%2.61.52.42.41.43.61.4Other (specify below)%2.061.52.42.41.21.22.41.4Unsure%3.51.52.42.41.43.61.41.41.41.41.41.41.41.4Volunteerism and activism%2.062.42.42.42.41.4	Canada 2019-09 Atlantic 2019-09 Atlantic Atlantic Quebec Quebec Ontario Manitob/Saskatchewan Alberta Columbia/North Columbia/North At ba 15 years old $18 to 19years old Total UmwgtN 169 15 27 55 18 22 32 20 27 41 Wgt N 152 8 29 69 9 15 22 22 25 31 Family % 6.5 8.3 10.4 4.9 In a workplace % 7.0 8.3 6.5 3.6 4.9 Educationalinstitutions % 7.1 8.3 8.3 8.3 8.3 8.0 $	Image: space

Nanos conducted an online survey of 1,145 Canadian girls, 14 to 24 years of age, between September 15th to 24th, 2019.



Where do you feel that you had/have opportunities to become a leader? Please rank the following where 1 is the place where you had the best opportunities to become a leader, 2 the second best place to become a leader and so on. [RANDOMIZE]

		-					Region					Age		
			Canada 2019-09	Atlantic	Quebec	Ontario	Manitoba/Saskatchewan	Alberta	British Columbia/North	14 to 15 years old	16 to 17 years old	18 to 19 years old	20 to 21 years old	22 to 24 years old
Question - Rank 9 - OTHERS	Total	Unwgt N	9	0	2	2	0	3	2	3	0	4	1	1
		Wgt N	8	0	2	2	0	3	2	3	0	3	1	1
	Within peer groups	%												
	Sports and Activities	%												
	Volunteerism and activism	%												
	At home	%												
	I have had no opportunities to become a leader	%												
	Other	%												



Where do you feel that you had/have opportunities to become a leader? Please rank the following where 1 is the place where you had the best opportunities to become a leader, 2 the second best place to become a leader and so on. [RANDOMIZE]

						Region					Age		
		Canada 2019-09	Atlantic	Quebec	Ontario	Manitoba/Saskatchewan	Alberta	British Columbia/North	14 to 15 years old	16 to 17 years old	18 to 19 years old	20 to 21 years old	22 to 24 years old
Total	Unwgt N	131	11	18	40	17	19	26	13	22	34	22	40
	Wgt N	114	6	19	50	8	14	17	15	19	25	20	34
Family	%	5.4			11.1						9.6		0.0
In a workplace	%	1.8			2.6						0.0		3.7
Educational institutions	%	3.9			4.8						4.8		5.9
Clubs and Community Groups	%	3.4			2.6						4.8		1.3
Within peer groups	%	1.9			0.0						4.3		0.0
Sports and Activities	%	6.9			7.6						6.7		5.3
Volunteerism and activism	%	5.3			1.9						3.8		3.4
Other (specify below)	%	21.1			18.9						16.8		21.4
Unsure	%	23.8			21.8						21.2		22.9
l have had no opportunities to become a leader	%	26.6			28.7						28.0		36.1
	Family In a workplace Educational institutions Clubs and Community Groups Within peer groups Sports and Activities Volunteerism and activism Other (specify below) Unsure I have had no opportunities to	N Wgt N Family % In a workplace % Educational institutions % Clubs and Community Groups % Within peer groups % Sports and Activities % Volunteerism and activism % Other (specify below) % Unsure % I have had no opportunities to %	2019-09TotalUnwgt N131 N Wgt N114Family%5.4In a workplace%1.8Educational institutions%3.9Clubs and Community Groups%3.4Within peer groups%1.9Sports and Activities activism%5.3Other (specify below)%21.1Unsure%23.8I have had no opportunities to%26.6	Z019-09AtlanticTotalUnwgt N13111NWgt N1146Family%5.41In a workplace%1.81Educational institutions%3.91Clubs and Community Groups%1.91Within peer groups%1.91Volunteerism and activism%5.31Other (specify below)%21.11Unsure%23.81I have had no opportunities to%26.6	Z019-09AtlanticQuebecTotalUnwgt N1311118NWgt N114619Family%5.41In a workplace%1.81Educational institutions%3.91Clubs and Community Groups%1.91Within peer groups%1.91Volunteerism and activism%5.31Other (specify below)%21.11Unsure%26.61	Z019-09AtlanticQuebecOntarioTotalUnwgt N131111840NWgt N11461950Family%5.411.111.111.1In a workplace%1.82.62.6Educational institutions%3.94.82.6Clubs and Community Groups%1.90.0Sports and Activities%6.97.6Volunteerism and activism%5.31.9Other (specify below)%21.118.9Unsure%23.81.921.8I have had no opportunities to%26.628.7	Z019-09AtlanticQuebecOntarioManitoba/SaskatchewanTotalUnwgt N13111184017Wgt N114619508Family%5.411.12.6In a workplace%1.82.64.8Educational institutions%3.94.8Clubs and Community Groups%1.90.0Sports and Activities%6.97.6Volunteerism and activism%5.31.9Other (specify below)%21.118.9Insure%26.628.7	Canada 2019-09AtlanticQuebecOntarioManitoba/SaskatchewanAlbertaTotalUnwgt N1311118401719Wgt N11461950814Family%5.411.12.62.62.6In a workplace%1.82.61.4Educational institutions%3.92.62.6Clubs and Community Groups%1.90.01.9Volunteerism and activism%5.37.61.9Other (specify below)%21.118.91.9Unsure%2.8.821.828.7	Canada 2019-09AtlanticQuebecOntarioManitoba/SaskatchewanAlbertaBritish Columbia/NorthTotalMungt N131111840171926Wgt N1146195081417Family%5.411.12.611.1In a workplace%1.82.64.8Educational institutions%3.94.84.8Clubs and Community Groups%1.90.04.6Within peer groups%6.91.52.6Volunteerism and activism%5.31.91.9Other (specify below)%23.84.81.8I have had no opportunities to%26.628.7	Canada 2019-09Atlantic 2019-09Quebec OntarioOntario Manitoba/SaskatchewanAlberta AlbertaBritish Columbia/North 14 to 15 years oldTotalUnwgt N13111184017192613Wgt N114619508141715Family%5.411.12.613In a workplace%1.82.6141715Educational institutions%3.42.61.82.6Clubs and Community oroups%6.90.01.91.9Sports and Activities%5.31.91.91.9Other (specify below)%21.118.91.81.9Unsure%23.821.821.8I have had no opportunities to%26.628.7	Canada 2019-00Atlantic 2019-00Quebec QuebecManitoba/SaskatchewanAlbertaBritish Columbia/North14 to 15 years old15 to 17 years oldTotalImwar N1311118401719261322Wgt N11461950814171519Family%5.41.52.611.11519In a workplace%1.82.62.62.61.41.51.5Educational institutions%3.91.52.62.61.51.51.51.5Quib and Community Groups%1.91.51.61.61.61.51.61.51.6Volunteerism and activism%2.31.51.81.61.51.61.51.6Unsure%2.82.61.92.61.81.51.61.51.51.6Insure%2.62.61.92.61.61.51.61.51.61.51.6Unsure%2.3.82.11.82.11.82.11.6	Image: state Canada 2019-09 Atlantic 2019-09 Atlantic 2019-09 Maintobs/Saskatchewan Alberta Columbia/North Pars old pers old personal perso	$ \begin{array}{ c c c c c c c } \hline \begin{tabular}{ c c c c c } \hline \hline \begin{tabular}{ c c c c c } \hline \hline \begin{tabular}{ c c c c c } \hline \hline \begin{tabular}{ c c c c c c } \hline \hline \begin{tabular}{ c c c c c c } \hline \hline \begin{tabular}{ c c c c c c } \hline \hline \begin{tabular}{ c c c c c c } \hline \hline \begin{tabular}{ c c c c c c } \hline \hline \begin{tabular}{ c c c c c c } \hline \hline \begin{tabular}{ c c c c c c c } \hline \hline \begin{tabular}{ c c c c c c c } \hline \hline \begin{tabular}{ c c c c c c c } \hline \hline \begin{tabular}{ c c c c c c c c } \hline \hline \begin{tabular}{ c c c c c c c c c c c c c c c c c c c$



							Region					Age		
			Canada 2019-09	Atlantic	Quebec	Ontario	Manitoba/Saskatchewan	Alberta	British Columbia/North	14 to 15 years old	16 to 17 years old	18 to 19 years old	20 to 21 years old	22 to 24 years old
Question - Do you regularly, occasionally	Total	Unwgt N	1145	129	199	312	152	175	178	123	190	244	226	362
or never doubt that you have what it takes		Wgt N	1000	65	212	399	76	118	129	151	173	185	194	297
to be a good leader?	Regularly	%	20.1	29.4	16.5	20.1	20.1	19.7	21.6	15.4	18.7	22.0	19.4	22.5
	Occasionally	%	61.2	53.3	60.2	63.9	63.0	63.5	55.5	67.4	57.9	63.0	58.9	60.4
	Never	%	13.8	14.0	17.0	12.3	12.0	11.9	16.1	9.8	20.6	10.0	15.4	13.3
	Unsure	%	4.9	3.3	6.3	3.8	4.9	4.9	6.8	7.5	2.9	5.0	6.2	3.9

Nanos conducted an online survey of 1,145 Canadian girls, 14 to 24 years of age, between September 15th to 24th, 2019.



		-					Region					Age		
			Canada 2019-09	Atlantic	Quebec	Ontario	Manitoba/Saskatchewan	Alberta	British Columbia/North	14 to 15 years old	16 to 17 years old	18 to 19 years old	20 to 21 years old	22 to 24 years old
Question - What tools do you think	Total	Unwgt N	4062	461	631	1148	547	640	635	445	635	896	781	1305
you need to achieve		Wgt N	3532	234	675	1465	269	433	456	535	593	668	675	1061
your leadership goals? (choose all	[Education]	%	20.0	19.2	20.0	20.3	20.8	20.4	18.4	21.0	20.6	20.2	20.4	18.7
hat apply)	[A mentor]	%	12.6	11.5	11.4	12.4	12.6	13.0	15.4	11.8	10.6	12.0	13.1	14.3
	[Family support]	%	17.7	17.8	17.4	18.4	17.3	17.4	16.4	19.7	17.3	18.6	16.9	16.8
	[Community support]	%	13.9	12.9	12.2	14.1	16.5	14.6	14.3	14.6	13.5	13.8	14.4	13.6
	[Access to leadership courses]	%	9.8	11.3	8.8	9.5	9.1	11.2	10.5	9.7	10.6	8.7	9.3	10.4
	[Gender equality]	%	14.2	15.9	15.9	13.9	12.7	14.1	12.6	13.0	15.4	14.5	13.9	14.1
	[Money]	%	9.6	9.2	11.4	9.8	8.3	6.8	9.7	7.7	8.9	10.6	9.1	10.5
	[Unsure]	%	1.4	1.4	2.3	1.0	1.6	1.5	1.4	1.1	2.0	1.4	2.3	0.8
	[Confidence/Ambition]	%	0.4	0.5	0.0	0.3	0.5	0.6	1.1	0.8	0.8	0.1	0.3	0.3
	[Mental capability]	%	0.2	0.4	0.2	0.1	0.2	0.3	0.1	0.4	0.1	0.0	0.2	0.2
	[Other]	%	0.2	0.0	0.5	0.1	0.5	0.0	0.0	0.2	0.2	0.2	0.0	0.3

							Region					Age		
			Canada 2019-09	Atlantic	Quebec	Ontario	Manitoba/Saskatchewan	Alberta	British Columbia/North	14 to 15 years old	16 to 17 years old	18 to 19 years old	20 to 21 years old	22 to 24 years old
Question - Do you have access to all the	Total	Unwgt N	3130	338	468	842	406	524	552	387	595	641	570	937
tools you need to		Wgt N	2743	181	499	1077	208	374	405	463	534	497	477	773
achieve your leadership goals?	[Education]	%	23.4	22.9	25.5	23.9	23.2	22.7	20.6	23.1	23.5	24.9	24.9	21.7
(choose all the tools you currently have	[A mentor]	%	8.6	8.5	7.6	8.7	9.2	8.0	9.9	7.8	7.9	6.6	7.3	11.6
	[Family support]	%	22.1	22.1	22.2	22.0	22.0	22.9	21.2	20.4	21.0	22.4	23.3	22.8
access to)	[Community support]	%	10.5	11.0	7.1	10.5	13.5	12.3	11.1	11.6	10.8	11.4	9.5	9.7
	[Access to leadership courses]	%	8.5	7.7	6.3	9.3	8.6	8.2	9.8	8.4	8.9	7.8	8.6	8.7
	[Gender equality]	%	8.2	9.7	8.3	7.6	6.4	9.0	9.1	9.1	8.2	8.3	7.4	8.0
	[Money]	%	6.3	5.9	7.2	6.2	6.7	5.2	6.4	4.8	7.6	6.6	6.4	6.0
	[I have the tools I need]	%	8.4	6.2	9.5	8.4	6.5	9.0	8.6	10.4	8.8	8.5	7.8	7.3
	[Unsure]	%	3.9	5.9	6.1	3.1	3.7	2.8	3.3	4.1	3.0	3.2	4.8	4.2
	[Confidence/Ambition]	%	0.1	0.0	0.2	0.1	0.0	0.0	0.0	0.2	0.0	0.2	0.0	0.0
	[Other]	%	0.1	0.0	0.0	0.1	0.2	0.0	0.0	0.0	0.2	0.1	0.0	0.0

Nanos conducted an online survey of 1,145 Canadian girls, 14 to 24 years of age, between September 15th to 24th, 2019.

www.nanos	.co
	_



							Region					Age		
			Canada 2019-09	Atlantic	Quebec	Ontario	Manitoba/Saskatchewan	Alberta	British Columbia/North	14 to 15 years old	16 to 17 years old	18 to 19 years old	20 to 21 years old	22 to 24 years old
Question - Please reflect	Total	Unwgt	1139	128	198	312	151	173	177	122	190	243	224	360
or a moment on those n your immediate		N Wgt N	995	65	211	399	76	116	128	150	173	185	192	296
, ircle, excluding family		Mean	4.7	5.0	4.4	4.5	4.2	4.4	6.4	6.7	4.9	4.7	4.4	3.9
vho are in a position of		Median	4.7	4.0	4.4 3.0	4.3	4.2 3.0	4.4	4.0	5.0	4.9	3.0	4.4 4.0	3.9
ower. This means a erson who has	0	%	2.1	2.4	2.1	2.6	2.1	4.0	0.5	0.0	4.0 0.7	3.3	2.3	3.0
outhority or influence in your life (for example: eachers, coaches, and posses).How many of	1	%	5.7	7.3	4.8	4.9	7.1	8.2	5.7	0.5	2.7	11.3	5.0	7.0
	2	%	10.6	8.1	7.6	11.9	14.0	11.5	10.0	9.6	9.7	7.7	8.3	15.1
	3	%	11.0	9.7	8.7	11.6	12.4	9.4	14.4	8.8	12.6	14.1	11.1	9.2
hose are women?	4	%	7.5	10.6	4.7	9.4	5.9	8.8	4.1	10.1	6.1	4.2	8.3	8.5
Open]	5	%	9.1	9.9	6.7	8.3	10.3	15.6	8.4	8.8	10.4	7.1	10.7	8.7
	6	%	3.6	0.7	1.5	4.7	4.8	3.7	4.4	7.1	3.1	3.5	3.4	2.3
	7	%	2.0	2.1	2.0	2.5	3.5	0.0	1.4	5.0	2.3	2.3	0.8	0.9
	8	%	1.2	2.4	0.0	1.2	1.1	1.1	2.7	1.2	3.2	1.0	0.7	0.4
	9	%	0.4	0.0	0.0	0.3	0.5	1.1	1.1	0.0	1.1	0.0	0.3	0.6
	10	%	3.7	2.5	2.9	4.0	3.3	1.6	6.7	3.2	3.0	4.6	3.9	3.6
	11	%	0.2	0.0	0.0	0.0	0.0	1.8	0.0	1.0	0.0	0.3	0.0	0.0
	12	%	0.6	0.0	1.0	0.6	1.4	0.0	0.5	0.0	0.6	1.5	1.0	0.1
	13	%	0.2	0.0	0.0	0.3	0.0	0.0	0.5	0.0	0.7	0.4	0.0	0.0
	15	%	1.0	3.0	1.4	0.6	0.0	1.5	0.6	2.4	0.5	0.0	2.0	0.6
	16	%	0.3	0.0	0.5	0.2	0.0	0.9	0.0	0.7	0.6	0.5	0.0	0.0
	19	%	0.1	0.0	0.0	0.0	0.0	0.0	0.6	0.0	0.5	0.0	0.0	0.0
	20	%	0.2	0.0	0.0	0.2	0.0	0.6	0.4	0.0	0.4	0.8	0.0	0.0
	24	%	0.2	0.0	0.0	0.5	0.0	0.0	0.0	1.3	0.0	0.0	0.0	0.0
	25	%	0.1	0.0	0.0	0.0	0.0	0.0	0.8	0.7	0.0	0.0	0.0	0.0
	29	%	0.1	0.0	0.0	0.3	0.0	0.0	0.0	0.0	0.0	0.0	0.0	0.4
	30	%	0.1	0.0	0.0	0.0	0.6	0.0	0.8	0.6	0.0	0.0	0.0	0.2
	50	%	0.1	0.0	0.0	0.0	0.0	0.0	0.5	0.0	0.0	0.4	0.0	0.0
	56	%	0.1	0.0	0.0	0.0	0.0	0.0	0.8	0.6	0.0	0.0	0.0	0.0
	Unsure	%	39.7	40.7	56.0	35.7	33.0	32.4	35.2	38.2	41.9	36.9	42.4	39.2
	80	%	0.0	0.5	0.0	0.0	0.0	0.0	0.0	0.0	0.0	0.2	0.0	0.0

Nanos conducted an online survey of 1,145 Canadian girls, 14 to 24 years of age, between September 15th to 24th, 2019.



							Region					Age		
			Canada 2019-09	Atlantic	Quebec	Ontario	Manitoba/Saskatchewan	Alberta	British Columbia/North	14 to 15 years old	16 to 17 years old	18 to 19 years old	20 to 21 years old	22 to 24 years old
Question -	Total	Unwgt N	1120	126	195	309	147	171	172	117	183	240	223	357
Please reflect		Wgt N	978	63	208	395	73	115	124	144	167	182	191	294
for a moment on those in your		Mean	4.2	3.8	5.2	3.9	4.3	4.1	4.6	4.5	4.2	4.4	3.7	4.3
immediate		Median	3.0	3.0	3.0	3.0	3.0	3.0	3.0	3.0	3.0	3.0	3.0	3.0
circle, excluding	0	%	5.0	6.2	5.2	4.8	6.9	4.6	3.9	1.2	4.7	4.7	6.0	6.6
family who are in a position of	1	%	9.4	8.3	6.2	11.1	8.3	10.6	9.8	9.4	8.2	10.9	7.3	10.6
power. This	2	%	10.6	11.4	7.5	12.1	8.7	11.7	11.1	10.4	10.3	10.0	9.2	12.3
means a person	3	%	8.4	11.0	7.3	6.8	12.9	7.5	12.2	9.4	6.9	9.2	6.9	9.2
who has authority or	4	%	6.2	4.0	4.1	8.4	5.7	6.4	3.9	3.3	6.6	7.5	6.6	6.3
influence in	5	%	7.0	6.4	4.2	7.6	11.8	8.4	5.8	8.3	5.8	4.1	10.2	6.7
your life (for	6	%	2.6	2.2	2.1	2.3	2.5	3.9	3.7	3.4	3.8	2.7	2.1	2.0
example: teachers,	7	%	1.3	2.7	1.0	1.1	0.0	1.2	2.5	2.0	1.8	0.8	1.4	0.9
coaches, and	8	%	1.9	1.9	0.5	1.8	2.8	3.7	2.2	2.4	4.3	1.4	2.2	0.4
bosses) How	9	%	0.8	0.0	0.5	1.5	1.0	0.0	0.0	0.0	0.7	0.5	0.0	1.9
many of these are men?	10	%	3.5	3.0	5.1	2.6	2.1	2.8	5.0	4.7	4.1	4.1	1.3	3.5
[Open]	11	%	0.1	0.0	0.5	0.0	0.0	0.0	0.0	0.0	0.6	0.0	0.0	0.0
	12	%	0.4	1.4	0.0	0.2	0.0	0.9	0.6	0.7	0.5	0.5	0.4	0.0
	13	%	0.1	0.0	0.0	0.0	1.3	0.0	0.0	0.0	0.0	0.2	0.3	0.0
	14	%	0.3	0.0	0.0	0.0	0.0	1.5	0.8	1.4	0.0	0.0	0.0	0.3
	15	%	0.5	0.0	0.4	0.3	0.7	0.0	1.4	1.3	0.0	0.3	0.7	0.3
	20	%	0.2	0.0	0.5	0.0	0.7	0.0	0.0	0.0	0.0	0.8	0.0	0.0
	22	%	0.1	0.0	0.0	0.3	0.0	0.0	0.0	0.0	0.0	0.0	0.0	0.4
	28	%	0.1	0.0	0.0	0.3	0.0	0.0	0.0	0.0	0.0	0.0	0.0	0.4
	30	%	0.2	0.0	0.0	0.0	0.0	0.5	1.2	0.0	0.5	0.4	0.3	0.0
	36	%	0.0	0.6	0.0	0.0	0.0	0.0	0.0	0.0	0.0	0.2	0.0	0.0
	40	%	0.0	0.0	0.0	0.0	0.6	0.0	0.0	0.0	0.0	0.0	0.0	0.2
	50	%	0.1	0.0	0.0	0.2	0.0	0.0	0.0	0.0	0.0	0.5	0.0	0.0
	Unsure	%	41.0	40.9	54.3	38.4	33.7	36.4	35.8	42.1	41.2	41.2	45.1	37.7
	100	%	0.1	0.0	0.6	0.0	0.0	0.0	0.0	0.0	0.0	0.0	0.0	0.4



							Region					Age		
			Canada 2019-09	Atlantic	Quebec	Ontario	Manitoba/Saskatchewan	Alberta	British Columbia/North	14 to 15 years old	16 to 17 years old	18 to 19 years old	20 to 21 years old	22 to 24 years old
Question - Do you have a mentor(s)?	Total	Unwgt N	1145	129	199	312	152	175	178	123	190	244	226	362
(Examples of mentors can be people you consider leaders who		Wgt N	1000	65	212	399	76	118	129	151	173	185	194	297
have provided guidance, leadership, advice, inspiration,	Yes	%	48.2	44.1	34.4	52.4	51.0	59.3	47.9	51.6	50.4	43.2	46.4	49.4
counselling, or personal or	No	%	42.3	47.3	53.0	41.0	38.6	30.2	39.6	33.7	40.1	46.1	45.4	43.6
professional insight)	Unsure	%	9.5	8.6	12.6	6.6	10.4	10.5	12.5	14.7	9.5	10.7	8.2	7.0

		-					Region					Age		
			Canada 2019-09	Atlantic	Quebec	Ontario	Manitoba/Saskatchewan	Alberta	British Columbia/North	14 to 15 years old	16 to 17 years old	18 to 19 years old	20 to 21 years old	22 to 24 years old
Question – [IF THEY HAVE A MENTOR] If	Total	Unwgt N	546	55	68	160	75	103	85	59	97	113	105	172
yes, what is the gender of your mentor?		Wgt N	480	29	73	208	39	70	62	78	87	80	90	145
	Male	%	23.5	13.3	33.9	20.2	15.0	21.3	34.8	23.4	27.0	24.4	21.4	22.3
	Female	%	75.8	84.8	66.1	79.2	85.0	77.6	63.9	76.6	71.8	75.6	77.2	77.1
	Other	%	0.7	1.9	0.0	0.6	0.0	1.1	1.3	0.0	1.2	0.0	1.4	0.7



Do you agree, somewhat agree, somewhat disagree or disagree with the following? [RANDOMIZE]

$ \begin{array}{ c c c c c c c c c c c c c c c c c c c$	
be given personally N challenging and Wgt N 1000 65 212 399 76 118 129 151 173 185 194 interesting work early in my Agree % 36.8 45.4 39.3 35.6 35.0 42.3 28.3 35.0 39.4 40.5 33.3 career/professional	362
interesting work early in 1000 05 212 555 70 110 125 151 175 105 154 in 197 in 19 In 197 in 1	
career/professional	297
	36.2
Somewhat agree // 44.5 55.5 42.5 47.5 45.5 40.7 46.5 44.1 45.0 41.8 40.5	44.5
Somewhat disagree % 9.2 11.7 9.2 7.5 11.7 7.6 13.3 10.8 4.3 11.5 11.3	8.4
Disagree % 2.7 1.4 2.4 2.4 3.8 2.0 4.8 1.3 4.9 3.0 0.8	3.1
Unsure % 6.8 8.0 6.9 7.1 6.0 7.4 5.1 8.8 5.8 3.1 8.3	7.7

Do you agree, somewhat agree, somewhat disagree or disagree with the following? [RANDOMIZE]

							Region					Age		
			Canada 2019-09	Atlantic	Quebec	Ontario	Manitoba/Saskatchewan	Alberta	British Columbia/North	14 to 15 years old	16 to 17 years old	18 to 19 years old	20 to 21 years old	22 to 24 years old
Question - I find women in positions of	Total	Unwgt N	1145	129	199	312	152	175	178	123	190	244	226	362
power approachable		Wgt N	1000	65	212	399	76	118	129	151	173	185	194	297
	Agree	%	36.8	38.4	28.1	35.0	49.5	49.7	36.4	37.9	44.0	36.7	30.2	36.3
	Somewhat agree	%	42.2	45.4	39.8	46.0	35.1	36.9	41.9	37.1	36.9	42.2	47.8	44.2
	Somewhat disagree	%	13.0	8.3	19.1	12.6	10.3	8.0	12.7	16.0	12.0	12.7	13.0	12.1
	Disagree	%	2.8	3.4	4.1	2.2	2.1	1.9	3.9	2.8	2.1	3.4	2.9	2.9
	Unsure	%	5.2	4.5	8.9	4.3	3.2	3.6	5.0	6.1	5.0	5.0	6.1	4.5

Nanos conducted an online survey of 1,145 Canadian girls, 14 to 24 years of age, between September 15th to 24th, 2019.



Do you agree, somewhat agree, somewhat disagree or disagree with the following? [RANDOMIZE]

							Region					Age		
			Canada 2019-09	Atlantic	Quebec	Ontario	Manitoba/Saskatchewan	Alberta	British Columbia/North	14 to 15 years old	16 to 17 years old	18 to 19 years old	20 to 21 years old	22 to 24 years old
Question - I find men in positions of power	Total	Unwgt N	1145	129	199	312	152	175	178	123	190	244	226	362
approachable		Wgt N	1000	65	212	399	76	118	129	151	173	185	194	297
	Agree	%	18.8	23.7	18.0	17.3	18.6	21.6	19.4	24.6	22.2	19.5	9.6	19.3
	Somewhat agree	%	38.2	30.8	32.2	39.0	39.0	44.8	42.5	37.7	37.2	36.6	38.7	39.6
	Somewhat disagree	%	27.1	29.8	30.9	28.3	27.0	19.3	23.3	23.8	27.0	26.7	32.6	25.7
	Disagree	%	9.8	9.5	9.4	9.0	12.8	10.0	10.7	6.4	8.7	11.5	11.8	9.7
	Unsure	%	6.2	6.2	9.4	6.4	2.7	4.3	4.1	7.4	4.9	5.8	7.4	5.8

							Region					Age		
			Canada 2019-09	Atlantic	Quebec	Ontario	Manitoba/Saskatchewan	Alberta	British Columbia/North	14 to 15 years old	16 to 17 years old	18 to 19 years old	20 to 21 years old	22 to 24 years old
Question - Think of a CEO, did you picture:	Total	Unwgt N	1145	129	199	312	152	175	178	123	190	244	226	362
		Wgt N	1000	65	212	399	76	118	129	151	173	185	194	297
	A Man	%	39.9	38.2	41.1	39.5	42.5	42.6	35.9	41.7	45.4	43.3	32.5	38.4
	A Woman	%	11.8	7.3	16.2	10.8	9.0	10.8	12.6	11.2	11.5	12.4	12.6	11.4
	l wouldn't assume either	%	43.9	50.8	34.2	46.7	44.7	42.8	48.4	42.4	40.2	37.8	49.8	46.8
	Unsure	%	4.4	3.7	8.5	3.0	3.8	3.8	3.1	4.6	2.8	6.5	5.1	3.3

Nanos conducted an online survey of 1,145 Canadian girls, 14 to 24 years of age, between September 15th to 24th, 2019.



							Region					Age		
			Canada 2019-09	Atlantic	Quebec	Ontario	Manitoba/Saskatchewan	Alberta	British Columbia/North	14 to 15 years old	16 to 17 years old	18 to 19 years old	20 to 21 years old	22 to 24 years old
Question - Do you talk about your leadership	Total	Unwgt N	1145	129	199	312	152	175	178	123	190	244	226	362
aspirations with your family or other		Wgt N	1000	65	212	399	76	118	129	151	173	185	194	297
trusted adults regularly, occasionally	Regularly	%	14.8	11.4	12.0	16.2	11.0	20.1	13.8	15.6	11.1	12.9	11.4	19.8
or never?	Occasionally	%	48.6	55.6	50.3	47.5	46.9	41.7	52.5	42.4	47.1	47.4	53.2	50.2
	Never	%	31.5	26.7	32.7	30.9	36.8	30.5	31.5	34.7	36.5	34.2	28.9	27.0
	Unsure	%	5.2	6.3	4.9	5.4	5.3	7.7	2.3	7.3	5.3	5.5	6.5	3.1

							Region					Age		
			Canada 2019-09	Atlantic	Quebec	Ontario	Manitoba/Saskatchewan	Alberta	British Columbia/North	14 to 15 years old	16 to 17 years old	18 to 19 years old	20 to 21 years old	22 to 24 years old
Question - Do your female peers	Total	Unwgt N	1145	129	199	312	152	175	178	123	190	244	226	362
encourage, somewhat encourage, somewhat		Wgt N	1000	65	212	399	76	118	129	151	173	185	194	297
not encourage or not encourage your	Encourage	%	40.9	40.2	34.6	39.6	45.1	51.2	43.5	38.1	38.7	41.7	42.4	42.0
leadership aspirations?	Somewhat encourage	%	37.4	29.3	39.1	40.9	44.0	28.1	32.7	39.1	42.8	38.4	31.0	37.1
	Somewhat not encourage	%	8.2	7.0	11.7	7.4	4.8	7.8	7.7	9.9	9.4	7.0	9.0	6.7
	Not encourage	%	3.6	9.2	4.6	2.5	1.4	2.4	5.2	2.1	0.9	4.4	5.6	4.2
	Unsure	%	9.9	14.3	10.0	9.6	4.7	10.5	10.9	10.7	8.3	8.4	12.1	9.9

Nanos conducted an online survey of 1,145 Canadian girls, 14 to 24 years of age, between September 15th to 24th, 2019.



							Region					Age		
			Canada 2019-09	Atlantic	Quebec	Ontario	Manitoba/Saskatchewan	Alberta	British Columbia/North	14 to 15 years old	16 to 17 years old	18 to 19 years old	20 to 21 years old	22 to 24 years old
Question - Do your male peers	Total	Unwgt N	1145	129	199	312	152	175	178	123	190	244	226	362
encourage, somewhat encourage, somewhat		Wgt N	1000	65	212	399	76	118	129	151	173	185	194	297
not encourage or not encourage your	Encourage	%	25.8	27.8	24.0	25.5	21.6	31.6	25.7	20.6	26.1	26.1	31.1	24.6
leadership aspirations?	Somewhat encourage	%	38.7	27.6	36.0	41.3	43.3	39.4	37.5	33.7	36.2	39.8	34.4	44.9
	Somewhat not encourage	%	13.5	14.6	18.4	11.9	15.4	7.0	14.3	16.1	14.9	16.2	11.3	11.0
	Not encourage	%	7.5	10.2	8.0	7.7	8.1	7.4	4.6	13.2	7.4	5.9	6.6	6.2
	Unsure	%	14.5	19.7	13.6	13.6	11.7	14.5	17.9	16.4	15.4	12.0	16.7	13.2

Nanos conducted an online survey of 1,145 Canadian girls, 14 to 24 years of age, between September 15th to 24th, 2019.



							Region					Age		
			Canada 2019-09	Atlantic	Quebec	Ontario	Manitoba/Saskatchewan	Alberta	British Columbia/North	14 to 15 years old	16 to 17 years old	18 to 19 years old	20 to 21 years old	22 to 24 years old
Question - When thinking of sports	Total	Unwgt N	1145	129	199	312	152	175	178	123	190	244	226	362
teams at your current or previous high		Wgt N	1000	65	212	399	76	118	129	151	173	185	194	297
school, are (or were) the girls' teams treated the same and did they have the same status as the	The boys' teams are/were treated better and had a higher status	%	48.6	58.0	52.7	46.7	56.7	41.2	44.8	44.6	50.7	51.5	47.3	48.3
same status as the boys' teams?	The girls' teams are/were treated better and had a higher status	%	5.7	2.8	6.7	5.9	5.3	4.8	6.1	5.2	4.2	7.1	5.6	6.1
	Both the girls and the boys are treated the same and have the same status	%	35.2	30.4	31.6	36.9	31.6	41.4	35.0	38.5	37.6	33.0	33.3	34.9
	Unsure	%	10.5	8.8	9.1	10.4	6.3	12.6	14.1	11.7	7.5	8.4	13.8	10.6

Nanos conducted an online survey of 1,145 Canadian girls, 14 to 24 years of age, between September 15th to 24th, 2019.



				Age	
			Canada 2019-09	14 to 17 years old	18 to 24 years old
Question - Which adjectives most describe	Total	Unwgt N	11375	3142	8233
a good leader (choose all that		Wgt N	9936	3220	6717
apply).[RANDOMIZE]	Assertive	%	4.0	3.6	4.1
	Organized	%	7.6	7.7	7.5
	Calm	%	5.2	5.7	4.9
	Smart	%	6.7	6.7	6.7
	Bold	%	3.6	3.6	3.6
	Supportive	%	7.0	6.8	7.0
	Emotional	%	0.9	0.9	0.8
	Patient	%	6.4	6.4	6.4
	Humble	%	4.7	4.4	4.9
	Tactful	%	3.5	3.0	3.7
	Strong	%	5.6	5.4	5.8
	Imposing	%	0.6	0.5	0.6
	Stern	%	1.3	1.4	1.2
	Decisive	%	5.4	5.2	5.4
	Passionate	%	6.3	6.1	6.3
	Confident	%	7.7	7.8	7.6
	Caring	%	5.8	6.1	5.6
	Fearless	%	3.1	3.1	3.2
	Empathetic	%	5.0	4.6	5.2
	Helpful	%	6.2	6.5	6.1
	Passive	%	0.7	0.9	0.6
	Quiet	%	0.4	0.3	0.4
	Timid	%	0.2	0.3	0.1
	Gentle	%	2.2	2.8	1.9
	Unsure	%	0.1	0.3	0.0



				Age	
			Canada 2019-09	14 to 17 years old	18 to 24 years old
Question - Which adjectives describe girls	Total	Unwgt N	11092	2979	8113
(choose all that apply):[RANDOMIZE]		Wgt N	9712	3115	6596
	Assertive	%	2.6	2.9	2.5
	Organized	%	5.1	5.4	4.9
	Calm	%	4.3	4.1	4.4
	Smart	%	6.3	6.4	6.3
	Bold	%	3.7	3.6	3.7
	Supportive	%	5.3	5.6	5.2
	Emotional	%	5.6	5.7	5.5
	Patient	%	4.9	4.9	4.9
	Humble	%	3.8	3.5	3.9
	Tactful	%	2.2	2.2	2.2
	Strong	%	5.3	5.2	5.4
	Imposing	%	1.2	1.1	1.2
	Stern	%	1.4	1.7	1.3
	Decisive	%	2.8	2.9	2.7
	Passionate	%	5.8	5.5	6.0
	Confident	%	5.3	5.1	5.4
	Caring	%	6.1	6.2	6.1
	Fearless	%	3.8	3.7	3.8
	Empathetic	%	5.2	5.0	5.3
	Helpful	%	5.1	5.3	5.0
	Passive	%	2.1	2.1	2.1
	Quiet	%	2.7	2.7	2.7
	Timid	%	2.3	2.4	2.2
	Gentle	%	5.3	5.1	5.4
	Unsure	%	1.7	1.9	1.7

© NANOS RESEARCH



				Age	
			Canada 2019-09	14 to 17 years old	18 to 24 years old
Question - Which adjectives describe boys	Total	Unwgt N	8925	2358	6567
(choose all that apply):[RANDOMIZE]		Wgt N	7711	2454	5257
	Assertive	%	5.7	5.6	5.7
	Organized	%	2.5	2.5	2.5
	Calm	%	2.8	3.2	2.6
	Smart	%	5.5	5.2	5.6
	Bold	%	6.5	6.8	6.4
	Supportive	%	4.2	4.4	4.1
	Emotional	%	2.4	2.6	2.4
	Patient	%	2.9	2.8	2.9
	Humble	%	3.1	2.8	3.2
	Tactful	%	3.5	3.6	3.5
	Strong	%	8.0	8.5	7.8
	Imposing	%	3.9	3.6	4.0
	Stern	%	4.2	3.8	4.4
	Decisive	%	4.9	5.2	4.8
	Passionate	%	4.2	3.7	4.5
	Confident	%	7.1	7.0	7.2
	Caring	%	3.8	3.9	3.8
	Fearless	%	6.0	5.8	6.1
	Empathetic	%	2.5	2.5	2.5
	Helpful	%	4.3	4.3	4.3
	Passive	%	2.7	2.9	2.6
	Quiet	%	2.1	2.0	2.1
	Timid	%	1.9	2.0	1.9
	Gentle	%	2.8	2.8	2.9
	Unsure	%	2.4	2.6	2.3



				Age	
			Canada 2019-09	14 to 17 years old	18 to 24 years old
Question - Do you believe that achieving gender equality benefits:	Total	Unwgt N	1145	313	832
sender equality benefits.		Wgt N	1000	324	676
	Only/mostly women	%	7.9	8.4	7.7
	All genders equally	%	83.6	83.8	83.5
	Only/mostly men	%	1.9	2.1	1.7
	No one	%	2.0	1.7	2.2
	Unsure	%	4.6	3.9	4.9
				Age	
				Age	
			Canada 2019-09	Age 14 to 17 years old	18 to 24 years old
Question - In general do you think irls/women do more. somewhat more.	Total	Unwgt N	Canada 2019-09 1145		18 to 24 years old 832
irls/women do more, somewhat more, he same, somewhat less or less	Total	Unwgt N Wgt N		14 to 17 years old	
Question - In general do you think irls/women do more, somewhat more, he same, somewhat less or less iousehold chores as boys/men in your iome?	Total	-	1145	14 to 17 years old 313	832
irls/women do more, somewhat more, ne same, somewhat less or less ousehold chores as boys/men in your		Wgt N	1145 1000	14 to 17 years old 313 324	832 676
irls/women do more, somewhat more, he same, somewhat less or less ousehold chores as boys/men in your	More	Wgt N %	1145 1000 36.1	14 to 17 years old 313 324 36.3	832 676 36.0
irls/women do more, somewhat more, he same, somewhat less or less ousehold chores as boys/men in your	More Somewhat more	Wgt N %	1145 1000 36.1 36.2	14 to 17 years old 313 324 36.3 36.6	832 676 36.0 36.0
irls/women do more, somewhat more, ne same, somewhat less or less ousehold chores as boys/men in your	More Somewhat more The same	Wgt N % %	1145 1000 36.1 36.2 20.6	14 to 17 years old 313 324 36.3 36.6 19.9	832 676 36.0 36.0 20.9



			Age		
			Canada 2019-09	14 to 17 years old	18 to 24 years old
Question - Do you regularly, occasionally or never feel pressure to change how you act in order to achieve your leadership	Total	Unwgt N Wgt N	1145	313 324	832
aspirations?	Regularly	%	19.0	18.6	19.1
	Occasionally	%	57.0	55.2	58.0
	Never	%	15.9	14.1	16.8
	Unsure	%	8.1	12.2	6.1

Do you agree, somewhat agree, somewhat disagree or disagree with the following statements [RANDOMIZE]

			Age		
			Canada 2019-09	14 to 17 years old	18 to 24 years old
Question - People thought of me as smart growing up	Total	Unwgt N Wgt N	1145	313 324	832
	Agree	%	49.5	48.7	49.9
	Somewhat agree	%	34.0	34.0	34.0
	Somewhat disagree	%	8.8	9.7	8.4
	Disagree	%	4.4	5.5	3.9
	Unsure	%	3.3	2.2	3.8



Do you agree, somewhat agree, somewhat disagree or disagree with the following statements [RANDOMIZE]

			Age		
			Canada 2019-09	14 to 17 years old	18 to 24 years old
Question - Girls and women have the natural abilities required to be good	Total	Unwgt N	1145	313	832
leaders		Wgt N	1000	324	676
	Agree	%	44.4	42.3	45.4
	Somewhat agree	%	37.4	39.3	36.6
	Somewhat disagree	%	9.2	10.4	8.7
	Disagree	%	4.3	4.1	4.4
	Unsure	%	4.6	3.9	5.0

Do you agree, somewhat agree, somewhat disagree or disagree with the following statements [RANDOMIZE]

			Age		
			Canada 2019-09	14 to 17 years old	18 to 24 years old
Question - My opinions are/were valued when I was in school	Total	Unwgt N Wgt N	1145 1000	313 324	832
	Agree	%	28.4	35.7	24.9
	Somewhat agree	%	43.8	40.2	45.5
	Somewhat disagree	%	15.9	11.9	17.8
	Disagree	%	7.3	8.9	6.5
	Unsure	%	4.7	3.4	5.3



Do you agree, somewhat agree, somewhat disagree or disagree with the following statements [RANDOMIZE]

			Age		
			Canada 2019-09	14 to 17 years old	18 to 24 years old
Question - Boys and men have the natural abilities required to be good leaders	Total	Unwgt N	1145	313	832
		Wgt N	1000	324	676
	Agree	%	32.8	30.7	33.8
	Somewhat agree	%	36.9	38.5	36.1
	Somewhat disagree	%	14.7	15.1	14.5
	Disagree	%	10.4	10.7	10.3
	Unsure	%	5.2	4.9	5.3

Do you agree, somewhat agree, somewhat disagree or disagree with the following statements [RANDOMIZE]

			Age		
			Canada 2019-09	14 to 17 years old	18 to 24 years old
Question - My gender holds back my ability to be a leader	Total	Unwgt N	1145	313	832
		Wgt N	1000	324	676
	Agree	%	7.9	5.0	9.3
	Somewhat agree	%	28.8	25.8	30.3
	Somewhat disagree	%	16.7	15.3	17.4
	Disagree	%	40.8	46.8	38.0
	Unsure	%	5.7	7.2	5.0

Nanos conducted an online survey of 1,145 Canadian girls, 14 to 24 years of age, between September 15th to 24th, 2019. <u>www.nanos.co</u>



				Age	
			Canada 2019-09	14 to 17 years old	18 to 24 years old
Question - In general, are you confident, somewhat confident, somewhat not	Total	Unwgt N	1145	313	832
confident or not confident in your leadership abilities?		Wgt N	1000	324	676
	Confident	%	27.1	25.0	28.1
	Somewhat confident	%	48.0	48.0	48.0
	Somewhat not confident	%	14.6	18.0	12.9
	Not confident	%	7.4	7.7	7.3
	Unsure	%	2.9	1.3	3.7

Where do you feel that you had/have opportunities to become a leader? Please rank the following where 1 is the place where you had the best opportunities to become a leader, 2 the second best place to become a leader and so on. [RANDOMIZE]

			Age		
			Canada 2019-09	14 to 17 years old	18 to 24 years old
Question - Rank 1	Total	Unwgt N	1114	304	810
		Wgt N	974	315	659
	Family	%	20.3	19.9	20.4
	In a workplace	%	11.3	5.9	13.8
	Educational institutions	%	15.7	15.9	15.5
	Clubs and Community Groups	%	7.6	7.8	7.5
	Within peer groups	%	16.2	17.9	15.4
	Sports and Activities	%	12.5	12.6	12.4
	Volunteerism and activism	%	10.0	12.4	8.9
	I have had no opportunities to become a leader	%	3.3	3.9	3.0
	Other (specify below)	%	0.1	0.0	0.2
	Unsure	%	3.1	3.8	2.7

Nanos conducted an online survey of 1,145 Canadian girls, 14 to 24 years of age, between September 15th to 24th, 2019. <u>www.nanos.co</u>



Where do you feel that you had/have opportunities to become a leader? Please rank the following where 1 is the place where you had the best opportunities to become a leader, 2 the second best place to become a leader and so on. [RANDOMIZE]

			Age		
			Canada 2019-09	14 to 17 years old	18 to 24 years old
Question - Rank 2	Total	Unwgt N	986	266	720
		Wgt N	865	277	588
	Family	%	16.8	15.4	17.5
	In a workplace	%	10.2	7.1	11.6
	Educational institutions	%	14.0	14.2	13.9
	Clubs and Community Groups	%	14.4	15.4	13.9
	Within peer groups	%	21.5	23.0	20.8
	Sports and Activities	%	12.7	15.4	11.4
	Volunteerism and activism	%	10.2	9.6	10.5
	Other (specify below)	%	0.1	0.0	0.1
	Unsure	%	0.2	0.0	0.3

Where do you feel that you had/have opportunities to become a leader? Please rank the following where 1 is the place where you had the best opportunities to become a leader, 2 the second best place to become a leader and so on. [RANDOMIZE]

				Age		
			Canada 2019-09	14 to 17 years old	18 to 24 years old	
Question - Rank 3	Total	Unwgt N	871	231	640	
		Wgt N	772	242	530	
	Family	%	14.8	12.1	16.1	
	In a workplace	%	12.2	4.9	15.5	
	Educational institutions	%	16.0	15.3	16.3	
	Clubs and Community Groups	%	13.2	16.2	11.8	
	Within peer groups	%	16.6	18.0	15.9	
	Sports and Activities	%	11.1	12.4	10.5	
	Volunteerism and activism	%	16.2	21.0	14.0	



Where do you feel that you had/have opportunities to become a leader? Please rank the following where 1 is the place where you had the best opportunities to become a leader, 2 the second best place to become a leader and so on. [RANDOMIZE]

				Age		
			Canada 2019-09	14 to 17 years old	18 to 24 years old	
Question - Rank 4	Total	Unwgt N	767	198	569	
		Wgt N	678	204	474	
	Family	%	13.8	18.6	11.7	
	In a workplace	%	11.4	8.1	12.9	
	Educational institutions	%	13.5	13.0	13.7	
	Clubs and Community Groups	%	17.3	19.2	16.5	
	Within peer groups	%	15.8	17.5	15.1	
	Sports and Activities	%	12.2	10.1	13.1	
	Volunteerism and activism	%	16.0	13.5	17.1	

Where do you feel that you had/have opportunities to become a leader? Please rank the following where 1 is the place where you had the best opportunities to become a leader, 2 the second best place to become a leader and so on. [RANDOMIZE]

			Age		
			Canada 2019-09	14 to 17 years old	18 to 24 years old
Question - Rank 5	Total	Unwgt N	652	170	482
		Wgt N	577	175	402
	Family	%	13.2	14.2	12.8
	In a workplace	%	16.1	16.7	15.8
	Educational institutions	%	14.4	17.1	13.3
	Clubs and Community Groups	%	15.7	17.5	15.0
	Within peer groups	%	9.3	7.1	10.2
	Sports and Activities	%	14.8	13.4	15.5
	Volunteerism and activism	%	16.4	14.1	17.4



Where do you feel that you had/have opportunities to become a leader? Please rank the following where 1 is the place where you had the best opportunities to become a leader, 2 the second best place to become a leader and so on. [RANDOMIZE]

			Age		
			Canada 2019-09	14 to 17 years old	18 to 24 years old
Question - Rank 6	Total	Unwgt N	546	139	407
		Wgt N	480	141	340
	Family	%	14.4	12.7	15.1
	In a workplace	%	17.6	22.1	15.7
	Educational institutions	%	11.6	9.2	12.6
	Clubs and Community Groups	%	14.6	11.4	15.9
	Within peer groups	%	12.9	13.5	12.6
	Sports and Activities	%	14.6	18.5	13.1
	Volunteerism and activism	%	14.3	12.6	15.0

Where do you feel that you had/have opportunities to become a leader? Please rank the following where 1 is the place where you had the best opportunities to become a leader, 2 the second best place to become a leader and so on. [RANDOMIZE]

			Age		
			Canada 2019-09	14 to 17 years old	18 to 24 years old
Question - Rank 7	Total	Unwgt N	434	105	329
		Wgt N	380	105	275
	Family	%	13.5	16.0	12.5
	In a workplace	%	19.9	23.8	18.4
	Educational institutions	%	11.8	9.4	12.7
	Clubs and Community Groups	%	11.2	11.3	11.2
	Within peer groups	%	7.6	8.9	7.1
	Sports and Activities	%	22.5	15.0	25.4
	Volunteerism and activism	%	13.3	15.6	12.4
	Other (specify below)	%	0.2	0.0	0.3

Nanos conducted an online survey of 1,145 Canadian girls, 14 to 24 years of age, between September 15th to 24th, 2019. <u>www.nanos.co</u>



Where do you feel that you had/have opportunities to become a leader? Please rank the following where 1 is the place where you had the best opportunities to become a leader, 2 the second best place to become a leader and so on. [RANDOMIZE]

			Age		
			Canada 2019-09	14 to 17 years old	18 to 24 years old
Question - Rank 8	Total	Unwgt N	10	4	6
		Wgt N	9	4	5
	Educational institutions	%			
	Clubs and Community Groups	%			
	Within peer groups	%			
	Sports and Activities	%			
	Volunteerism and activism	%			
	At home	%			
	Other (specify below)	%			

			Age		
			Canada 2019-09	14 to 17 years old	18 to 24 years old
Question - Do you regularly, occasionally or never doubt that you have what it	Total	Unwgt N	1145	313	832
takes to be a good leader?		Wgt N	1000	324	676
	Regularly	%	20.1	17.1	21.5
	Occasionally	%	61.2	62.3	60.7
	Never	%	13.8	15.5	13.0
	Unsure	%	4.9	5.0	4.8

Nanos conducted an online survey of 1,145 Canadian girls, 14 to 24 years of age, between September 15th to 24th, 2019. <u>www.nanos.co</u>



				Age		
			Canada 2019-09	14 to 17 years old	18 to 24 years old	
Question - What tools do you think you	Total	Unwgt N	4062	1080	2982	
need to achieve your leadership goals?		Wgt N	3532	1128	2404	
(choose all that apply)	[Education]	%	20.0	20.8	19.6	
	[A mentor]	%	12.6	11.2	13.3	
	[Family support]	%	17.7	18.4	17.3	
	[Community support]	%	13.9	14.1	13.9	
	[Access to leadership courses]	%	9.8	10.2	9.6	
	[Gender equality]	%	14.2	14.2	14.2	
	[Money]	%	9.6	8.3	10.1	
	[Unsure]	%	1.4	1.6	1.4	
	[Confidence/Ambition]	%	0.4	0.8	0.2	
	[Mental capability]	%	0.2	0.2	0.2	
	[Other]	%	0.2	0.2	0.2	

			Age		
			Canada 2019-09	14 to 17 years old	18 to 24 years old
Question - Do you have access to all the	Total	Unwgt N	3130	982	2148
tools you need to achieve your leadership		Wgt N	2743	997	1746
poals? (choose all the tools you currently have access to)	[Education]	%	23.4	23.3	23.5
	[A mentor]	%	8.6	7.9	9.0
	[Family support]	%	22.1	20.7	22.8
	[Community support]	%	10.5	11.2	10.1
	[Access to leadership courses]	%	8.5	8.7	8.4
	[Gender equality]	%	8.2	8.6	7.9
	[Money]	%	6.3	6.3	6.3
	[I have the tools I need]	%	8.4	9.6	7.8
	[Unsure]	%	3.9	3.5	4.1
	[Confidence/Ambition]	%	0.1	0.1	0.1
	[Other]	%	0.1	0.1	0.0



				Age	
			Canada 2019-09	14 to 17 years old	18 to 24 years old
Question - Please reflect for a moment on those in your immediate circle, excluding	Total	Unwgt N	1139	312	827
family who are in a position of power. This means a person who has		Wgt N	995	323	673
authority or influence in your life (for example: teachers, coaches, and		Mean	4.7	5.8	4.3
bosses).How many of those are women? [Open]		Median	4.0	4.0	3.0
	0	%	2.1	0.4	2.9
	1	%	5.7	1.7	7.6
	2	%	10.6	9.6	11.1
	3	%	11.0	10.8	11.1
	4	%	7.5	7.9	7.3
	5	%	9.1	9.6	8.8
	6	%	3.6	4.9	3.0
	7	%	2.0	3.6	1.3
	8	%	1.2	2.3	0.7
	9	%	0.4	0.6	0.4
	10	%	3.7	3.1	4.0
	11	%	0.2	0.4	0.1
	12	%	0.6	0.3	0.8
	13	%	0.2	0.4	0.1
	15	%	1.0	1.4	0.8
	16	%	0.3	0.6	0.1
	19	%	0.1	0.2	0.0
	20	%	0.2	0.2	0.2
	24	%	0.2	0.6	0.0
	25	%	0.1	0.3	0.0
	29	%	0.1	0.0	0.2
	30	%	0.1	0.3	0.1
	50	%	0.1	0.0	0.1
	56	%	0.1	0.3	0.0
	Unsure	%	39.7	40.2	39.5
	80	%	0.0	0.0	0.1

Nanos conducted an online survey of 1,145 Canadian girls, 14 to 24 years of age, between September 15th to 24th, 2019. <u>www.nanos.co</u>



				Age		
			Canada 2019-09	14 to 17 years old	18 to 24 years old	
Question - Please reflect for a moment on those in your immediate circle, excluding	Total	Unwgt N	1120	300	820	
family who are in a position of power. This means a person who has		Wgt N	978	311	667	
authority or influence in your life (for example: teachers, coaches, and bosses)		Mean	4.2	4.4	4.2	
How many of these are men? [Open]		Median	3.0	3.0	3.0	
	0	%	5.0	3.1	5.9	
	1	%	9.4	8.8	9.7	
	2	%	10.6	10.3	10.8	
	3	%	8.4	8.1	8.5	
	4	%	6.2	5.1	6.7	
	5	%	7.0	6.9	7.0	
	6	%	2.6	3.6	2.2	
	7	%	1.3	1.9	1.0	
	8	%	1.9	3.4	1.2	
	9	%	0.8	0.4	1.0	
	10	%	3.5	4.4	3.0	
	11	%	0.1	0.3	0.0	
	12	%	0.4	0.6	0.3	
	13	%	0.1	0.0	0.1	
	14	%	0.3	0.6	0.1	
	15	%	0.5	0.6	0.4	
	20	%	0.2	0.0	0.2	
	22	%	0.1	0.0	0.2	
	28	%	0.1	0.0	0.2	
	30	%	0.2	0.3	0.2	
	36	%	0.0	0.0	0.1	
	40	%	0.0	0.0	0.1	
	50	%	0.1	0.0	0.1	
	Unsure	%	41.0	41.6	40.8	
	100	%	0.1	0.0	0.2	



				Age	
			Canada 2019-09	14 to 17 years old	18 to 24 years old
Question - Do you have a mentor(s)? (Examples of mentors can be people you	Total	Unwgt N	1145	313	832
consider leaders who have provided guidance, leadership, advice, inspiration, counselling, or personal or professional		Wgt N	1000	324	676
insight)	Yes	%	48.2	51.0	46.8
	No	%	42.3	37.1	44.8
	Unsure	%	9.5	11.9	8.4
				Age	
			Canada 2019-09	14 to 17 years old	18 to 24 years old
Question – [IF THEY HAVE A MENTOR] If	Total	Unwgt N	546	156	390
es, what is the gender of your mentor?		Wgt N	480	165	315
	Male	%	23.5	25.3	22.6
	Female	%	75.8	74.1	76.7
	Other	%	0.7	0.7	0.7
Do yo	ou agree, somewhat agree, somew	what disagree or disagree	with the following? [RAN	NDOMIZE] Age	
Question - I expect to be given personally	Total	Unwgt N	Canada 2019-09 1145	14 to 17 years old 313	18 to 24 years old 832
hallenging and interesting work early in ny career/professional life		Wgt N	1000	324	676
	Agree	%	36.8	37.4	36.6
	Somewhat agree	%	44.5	44.9	44.3
	Somewhat disagree	%	9.2	7.3	10.1
	Somewhat disagree Disagree	%	9.2 2.7	7.3 3.2	10.1 2.4

Nanos conducted an online survey of 1,145 Canadian girls, 14 to 24 years of age, between September 15th to 24th, 2019. <u>www.nanos.co</u>



Do you agree, somewhat agree, somewhat disagree or disagree with the following? [RANDOMIZE]

			Age		
			Canada 2019-09	14 to 17 years old	18 to 24 years old
Question - I find women in positions of power approachable	Total	Unwgt N	1145	313	832
		Wgt N	1000	324	676
	Agree	%	36.8	41.1	34.7
	Somewhat agree	%	42.2	37.0	44.7
	Somewhat disagree	%	13.0	13.9	12.5
	Disagree	%	2.8	2.4	3.0
	Unsure	%	5.2	5.5	5.1

Do you agree, somewhat agree, somewhat disagree or disagree with the following? [RANDOMIZE]

			Age		
			Canada 2019-09	14 to 17 years old	18 to 24 years old
Question - I find men in positions of power approachable	Total	Unwgt N	1145	313	832
		Wgt N	1000	324	676
	Agree	%	18.8	23.3	16.6
	Somewhat agree	%	38.2	37.4	38.5
	Somewhat disagree	%	27.1	25.5	27.9
	Disagree	%	9.8	7.7	10.8
	Unsure	%	6.2	6.1	6.2

			Age		
			Canada 2019-09	14 to 17 years old	18 to 24 years old
Question - Think of a CEO, did you picture:	Total	Unwgt N	1145	313	832
		Wgt N	1000	324	676
	A Man	%	39.9	43.7	38.1
	A Woman	%	11.8	11.4	12.0
	I wouldn't assume either	%	43.9	41.2	45.2
	Unsure	%	4.4	3.7	4.7

Nanos conducted an online survey of 1,145 Canadian girls, 14 to 24 years of age, between September 15th to 24th, 2019. <u>www.nanos.co</u>



			Age		
			Canada 2019-09	14 to 17 years old	18 to 24 years old
Question - Do you talk about your leadership aspirations with your family or other trusted adults regularly, occasionally or never?	Total	Unwgt N	1145	313	832
		Wgt N	1000	324	676
	Regularly	%	14.8	13.2	15.5
	Occasionally	%	48.6	44.9	50.3
	Never	%	31.5	35.6	29.5
	Unsure	%	5.2	6.2	4.7
			Age		
			Canada 2019-09	14 to 17 years old	18 to 24 years old
Question - Do your female peers	Total	Unwgt N	1145	313	832
encourage, somewhat encourage, somewhat not encourage or not		Wgt N	1000	324	676
encourage your leadership aspirations?	Encourage	%	40.9	38.4	42.1
	Somewhat encourage	%	37.4	41.1	35.7
	Somewhat not encourage	%	8.2	9.6	7.5
	Not encourage	%	3.6	1.5	4.7
	Unsure	%	9.9	9.4	10.1
				Age	
			Canada 2019-09	14 to 17 years old	18 to 24 years old
Question - Do your male peers encourage, somewhat encourage, somewhat not	Total	Unwgt N	1145	313	832
somewnat encourage, somewnat not encourage or not encourage your leadership aspirations?		Wgt N	1000	324	676
	Encourage	%	25.8	23.5	26.9
	Somewhat encourage	%	38.7	35.0	40.5
	Somewhat not encourage	%	13.5	15.5	12.5
	Not encourage	%	7.5	10.1	6.3
	Unsure	%	14.5	15.9	13.9

Nanos conducted an online survey of 1,145 Canadian girls, 14 to 24 years of age, between September 15th to 24th, 2019. <u>www.nanos.co</u>



			Age		
			Canada 2019-09	14 to 17 years old	18 to 24 years old
Question - When thinking of sports teams at your current or previous high school,	Total	Unwgt N	1145	313	832
are (or were) the girls' teams treated the same and did they have the same status		Wgt N	1000	324	676
as the boys' teams?	The boys' teams are/were treated better and had a higher status	%	48.6	47.9	48.9
	The girls' teams are/were treated better and had a higher status	%	5.7	4.6	6.2
	Both the girls and the boys are treated the same and have the same status	%	35.2	38.0	33.9
	Unsure	%	10.5	9.5	10.9

Boys in Canada: Perceptions of gender equality, leadership and stereotypes

Plan International Canada | Summary

Conducted by Nanos for Plan International Canada, October 2019 Submission 2019-1496











A majority of Canadian boys agree or somewhat agree that men and boys have the natural qualities to be good leaders and feel the same way about women and girls. Overall Canadian boys feel confident in their leadership abilities, and a majority disagree or somewhat disagree that their gender holds them back from being a leader. In terms of what makes a good leader, Canadian boys most often say the words confident and smart describe a good leader, and most often describe their gender with the word strong, and girls with the words caring and emotional.

Canadian boys feel they are equally encouraged by their female and male peers to pursue their leadership aspirations, and are twice as likely to report they never talk about their leadership aspirations with family or trusted adults, rather than regularly.

Canadian boys find women and men in positions of power to be equally approachable, and are six times more likely to picture a CEO as a man rather than a woman. Among those who report having a mentor, the majority of boys say their mentor is a man, rather than a woman.

The "what": stereotypes, beliefs and perceptions

- Canadian boys say 'confident' and 'smart' are the adjectives that best describe a good leader Asked to select which adjectives best describe a good leader, Canadian boys most often selected confident (67%), followed by smart (64%), organized (57%), strong (57%), supportive (54%), helpful (51%), patient (50%), and passionate (50%).
- **Canadian boys say 'caring' and 'emotional' are the adjectives that best describe girls** Asked to select which adjectives best describe girls, Canadian boys most often selected caring (54%) and emotional (53%), followed by smart (50%), gentle (49%), passionate (41%), helpful (40%), and organized (39%).
- Canadian boys say 'strong' is the adjective that best describes boys Asked to select which adjectives best describe boys, Canadian boys most often selected strong (61%), followed by confident (54%), bold (46%), fearless (44%), smart (40%), assertive (36%), and decisive (31%).
- Nearly three in four Canadian boys believe achieving gender equality benefits all genders equally Asked who they believe achieving gender equally benefits the most, a majority of Canadian boys say all genders equally (74%), while 11 per cent say only/mostly women, and three per cent each say no one or only/mostly men. Nine per cent are unsure.

Nearly three in four Canadian boys believe achieving gender equality benefits all genders equally

Canadian boys are equally likely to agree or somewhat agree that both girls and women and boys and men have the natural abilities needed to be good leaders • Just over half of Canadian boys think the girls and women do more or somewhat more household chores than the boys and men in their home – More than one in two Canadian boys say they think girls and women do more (20%) or somewhat more (33%) household chores than the boys and men in their home, while 34 per cent think they do the same amount, five per cent say somewhat less and three per cent say they do less household chores. Five per cent are unsure.

Girl (

NANOS

- More than half of Canadian boys say they occasionally feel pressure to change how they act in order to achieve their leadership aspirations Over one in two Canadian boys say they occasionally feel pressure to change how they act to achieve their leadership aspirations (54%), while 21 per cent say they have never experienced this pressure, and 16 per cent say they have experienced this pressure regularly. Nine per cent are unsure.
- A majority of Canadian boys agree or somewhat agree that people thought of them as smart growing up – Nearly eight in ten Canadian boys agree (42%) or somewhat agree (34%) that people thought of them as smart growing up, while 11 per cent somewhat disagree and seven per cent disagree. Six per cent are unsure.
- Just over three in four Canadian boys agree or somewhat agree that girls and women have the natural abilities needed to be good leaders – A majority of Canadian boys agree (40%) or somewhat agree (36%) that girls and women have the natural abilities required to be good leaders, while 11 per cent somewhat disagree and seven per cent disagree. Seven per cent are unsure.
- Seven in ten Canadian boys agree or somewhat agree that their opinions are or were valued when they were in school A majority of Canadian boys agree (30%) or somewhat agree (41%) that their opinions are/were valued when they were in school, while 15 per cent somewhat disagree and 10 per cent disagree. Six per cent are unsure.
- A majority of Canadian boys agree or somewhat agree that boys and men have the natural abilities required to be good leaders – Over seven in ten Canadian boys agree (38%) or somewhat agree (38%) that boys and men have the natural abilities required to be good leaders, while 11 per cent somewhat disagree and seven per cent disagree. Six per cent are unsure.

PLAN STORAL Girl DNANOS

 More than seven in ten Canadian boys disagree or somewhat disagree that their gender holds back their ability to be a leader – A majority of Canadian boys disagree (58%) or somewhat disagree (15%) that their gender holds back their ability to be a leader, while 12 per cent somewhat agree and nine per cent agree. Seven per cent are unsure.

The "why": Barriers - knowledge, skills, context

- Just over three in four Canadian boys say they are confident or somewhat confident in their leadership abilities A majority of Canadian boys say they are confident (34%) or somewhat confident (42%) in their leadership abilities, while two in ten say they are somewhat not confident (15%) or not confident (five per cent). Five per cent are unsure.
- **Canadian boys most often rank family and sports and activities first as the places where they have had the best opportunities to become a leader** Asked to rank where they feel they have/have had the best opportunities to become a leader, Canadian boys most often rank family and sports and activities first (18% each), followed by within peer groups (16%), in a workplace (14%), educational institutions (11%), volunteerism and activism (eight per cent), and clubs and community groups (eight per cent).
- More than half of Canadian boys say they occasionally doubt they have what it takes to be a good leader – Over half of Canadian boys say they occasionally (56%) doubt that they have what it takes to be a good leader, while 21 per cent say they regularly doubt they have what it takes, and 18 per cent say they never do. Six per cent are unsure.
- Canadian boys most often say education is the tool they need their leadership goals Asked which tools they think they need to achieve their leadership goals, Canadian boys most often select education (23%), followed by family support (18%), community support (14%), a mentor (14%), money (11%), access to leadership courses (nine per cent), and gender equality (eight per cent).
- Canadian boys most often say they have access to education and family support as tools to achieve their leadership goals - Asked which tools they currently have access to that they need to achieve their leadership goals, Canadian boys most often select education (21%) and family support (21%), followed by community support (12%), a mentor (nine per cent), gender equality (nine per cent), money (eight per cent), and access to leadership courses (seven per cent). Nine per cent say they already have the tools they need.

Just over three in four Canadian boys say they are confident or somewhat confident in their leadership abilities

Canadian boys find women and men in positions of power equally approachable Canadian boys say they have an average of 4 women in their lives who are in a position of power –
Asked how many people in their immediate circle who are in a position of power are women, Canadian
boys say an average of 4.0 of them are women, with a median of 3.0. Boys ages 14 to 17 report a higher
average of women in their immediate circle in positions of power (4.6) than boys 18 to 24 (mean of 3.7).

Girl (

) NANOS

- **Canadian boys say they have an average of 5 men in their lives who are in a position of power** Asked how many people in their immediate circle who are in a position of power are men, Canadian boys say an average of 4.8 of them are men, with a median of 3.0.
- **Canadian boys are divided in terms of having a mentor** Asked if they have a mentor, 46 per cent of Canadian boys report they do, while 44 per cent report they do not. Ten per cent are unsure.
- A majority of Canadian boys who report having a mentor, report their mentor is male Among those who report having a mentor, more than seven in ten report their mentor is male (71%), while 28 per cent report their mentor is female. One per cent report their mentor is another gender.
- Eight in ten Canadian boys agree or somewhat agree that they expect to be given personally challenging and interesting work early in their career A majority of Canadian boys agree (41%) or somewhat agree (39%) that they expect to be given personally challenging and interesting work early in their career/professional life, while over one in ten somewhat disagree (10%) or disagree (three per cent). Seven per cent are unsure.
- Just under three in four Canadian boys agree or somewhat agree that they find women in positions of power to be approachable – A majority of Canadian boys agree (37%) or somewhat agree (37%) that they find women in positions of power to be approachable, while 12 per cent somewhat disagree and six per cent disagree. Eight per cent are unsure.
- Just over seven in ten Canadian boys agree or somewhat agree that they find men in positions of power to be approachable A majority of Canadian boys agree (31%) or somewhat agree (40%) that they find men in positions of power to be approachable, while 17 per cent somewhat disagree and four per cent disagree. Seven per cent are unsure.
- Canadian boys are six times more likely to picture a CEO as a man rather than a woman Asked what gender they think of when thinking of a CEO, nearly one in two Canadian boys say they picture a man (49%), while 38 per cent say they would not assume either gender, and eight per cent picture a woman. Five per cent are unsure.

Canadian boys are six times more likely to picture a CEO as a man rather than a woman How: Action (Use your power, talk about it, donate)

• Canadian boys are twice as likely to report they never talk about their leadership aspirations with family or trusted adults, rather than regularly – Over four in ten Canadian boys say they talk about their leadership aspirations with their family or trusted adults occasionally (44%), while 32 per cent say they never do this and 16 per cent say they do this regularly. Seven per cent are unsure. Boys age 14 to 17 are less likely to say they occasionally do this (37%) than boys 18 to 24 (48%).

Girl (

) NANOS

- More than seven in ten Canadian boys say their female peers encourage or somewhat encourage their leadership aspirations – A majority of Canadian boys say their female peers encourage (34%) or somewhat encourage (38%) their leadership aspirations, while five per cent say their female peers do not encourage this and nine per cent say female peers somewhat do not encourage this. Fourteen per cent are unsure.
- Just over seven in ten Canadian boys say their male peers encourage or somewhat encourage their leadership aspirations More than seven in ten Canadian boys say their male peers encourage (31%) or somewhat encourage (41%) their leadership aspirations, while five per cent say their male peers do not encourage this and 11 per cent say they somewhat encourage this. Thirteen per cent are unsure. Boys 14 to 17 are less likely to say their male peers encourage (29%) or somewhat encourage this (36%) than boys 18 to 24 (32% encourage; 43% somewhat encourage).
- Canadian boys are three times more likely to say boys' sports teams at their current or previous high school were treated better than girls' teams – Over four in ten Canadian boys say both the boys' and girls' teams are/were treated equally and had the same status (43%), while 35 per cent say the boy's teams are/were treated better and had a higher status than the girls' teams, and 12 per cent say the girls' teams are/were treated better and have a higher status. Ten per cent are unsure.

Nanos conducted an online survey of 1,065 Canadian boys, between 14 and 24 years of age, between September 15th and 24th 2019. Participants were randomly administered a survey online. The results were statistically checked and weighted by age using the latest Census information and the sample is geographically stratified to be representative of Canada. No margin of error applies to this research. The research was commissioned by Plan International Canada and was conducted by Nanos Research.



TABLE OF CONTENTS





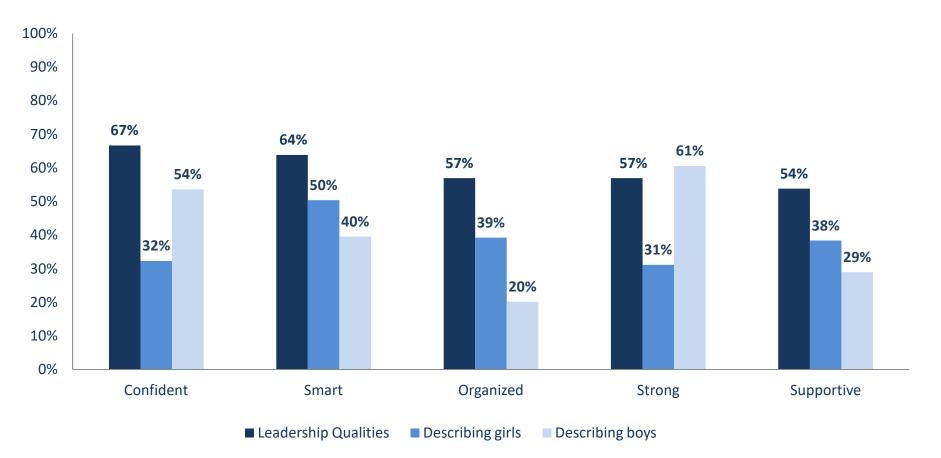
The "what": stereotypes, beliefs and perceptions





Nearly three in four Canadian boys believe achieving gender equality benefits all genders equally

Adjectives describing a good leader **CPLAN**

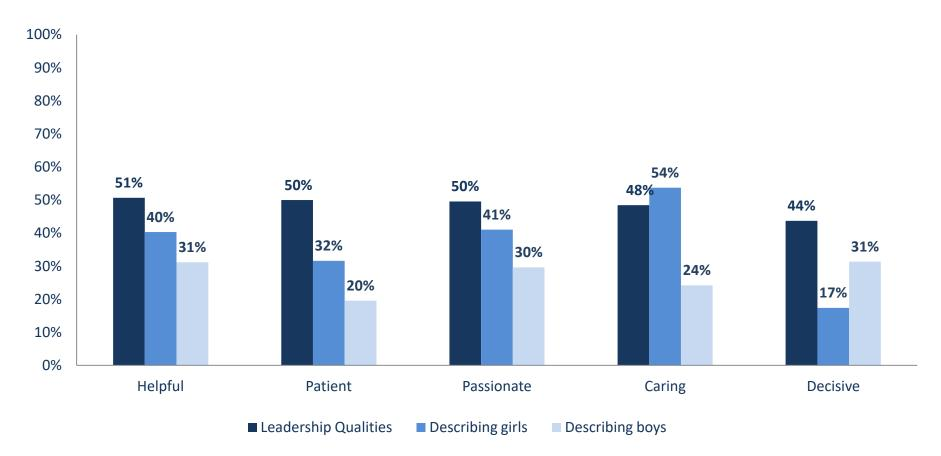


QUESTION – Which adjectives most describe a good leader (choose all that apply).[RANDOMIZE] Which adjectives describe girls (choose all that apply):[RANDOMIZE] Which adjectives describe boys (choose all that apply):[RANDOMIZE]

Source: Nanos Research, online survey, September 15th to September 24th, 2019, n=1065 boys 14-24 years of age.

9

Adjectives describing a good leader **CPLAN**

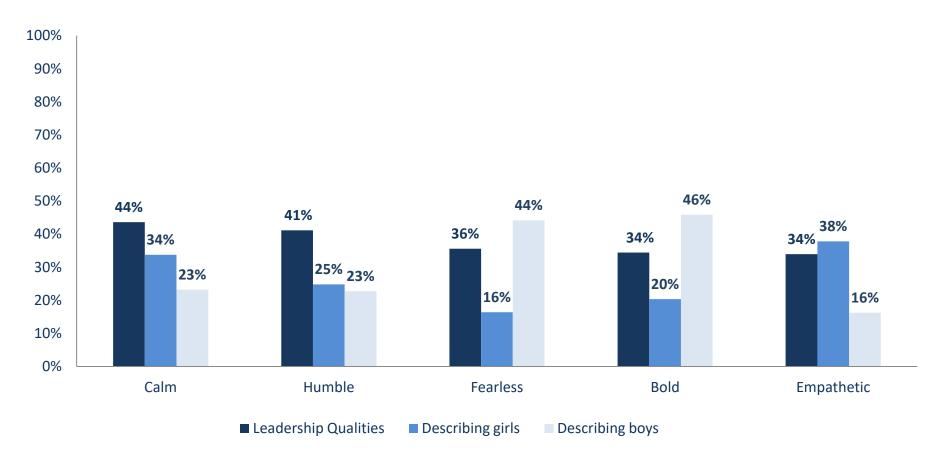


QUESTION – Which adjectives most describe a good leader (choose all that apply).[RANDOMIZE] Which adjectives describe girls (choose all that apply):[RANDOMIZE] Which adjectives describe boys (choose all that apply):[RANDOMIZE]

Source: Nanos Research, online survey, September 15th to September 24th, 2019, n=1065 boys 14-24 years of age.

10

Adjectives describing a good leader

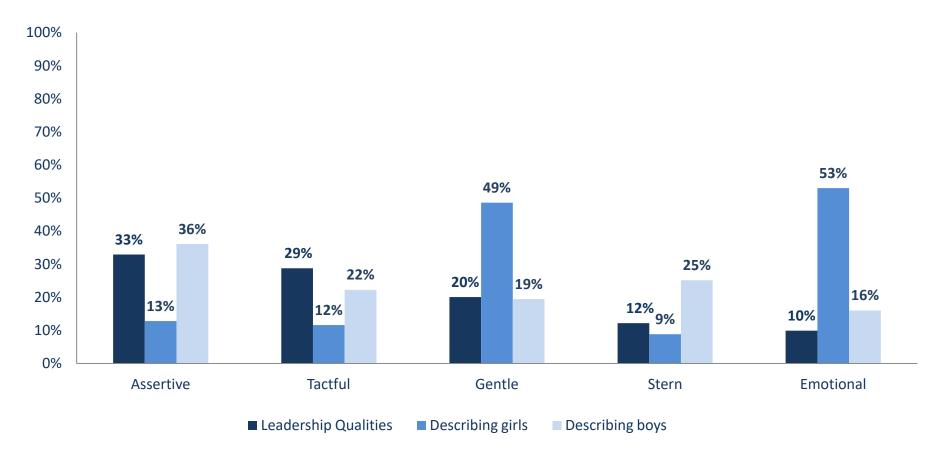


QUESTION – Which adjectives most describe a good leader (choose all that apply).[RANDOMIZE] Which adjectives describe girls (choose all that apply):[RANDOMIZE] Which adjectives describe boys (choose all that apply):[RANDOMIZE]

Source: Nanos Research, online survey, September 15th to September 24th, 2019, n=1065 boys 14-24 years of age.

11

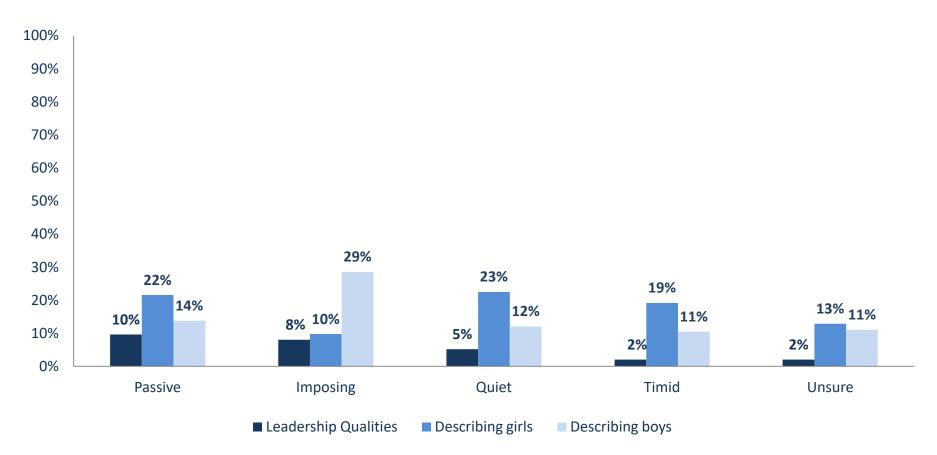
Adjectives describing a good leader **CPLAN**



QUESTION – Which adjectives most describe a good leader (choose all that apply).[RANDOMIZE] Which adjectives describe girls (choose all that apply):[RANDOMIZE] Which adjectives describe boys (choose all that apply):[RANDOMIZE]

Source: Nanos Research, online survey, September 15th to September 24th, 2019, n=1065 boys 14-24 years of age.

Adjectives describing a good leader



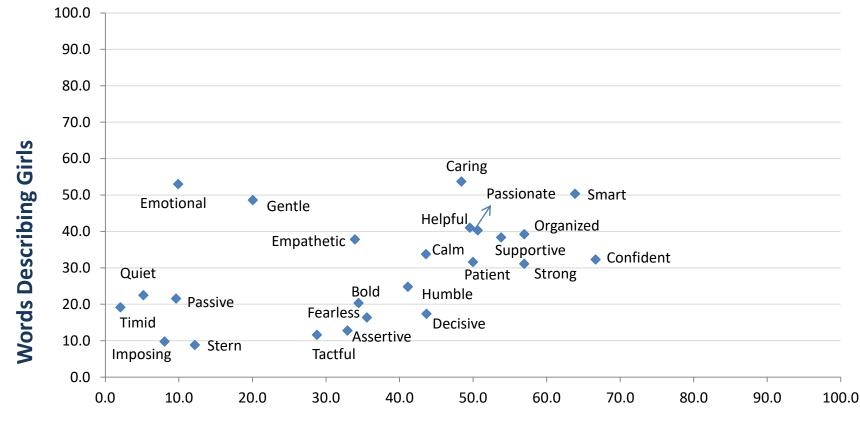
QUESTION – Which adjectives most describe a good leader (choose all that apply).[RANDOMIZE] Which adjectives describe girls (choose all that apply):[RANDOMIZE] Which adjectives describe boys (choose all that apply):[RANDOMIZE]

Source: Nanos Research, online survey, September 15th to September 24th, 2019, n=1065 boys 14-24 years of age.

Describing a good leader versus describing girls



2 15



Words Describing a Good Leader

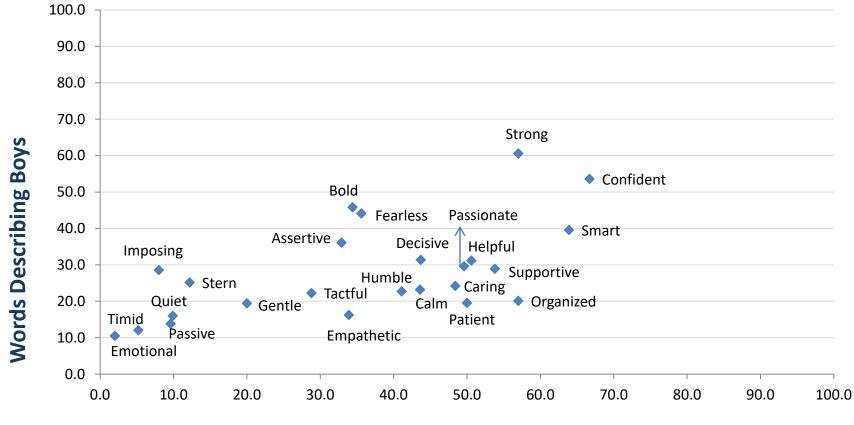
QUESTION – Which adjectives most describe a good leader (choose all that apply).[RANDOMIZE] QUESTION – Which adjectives describe girls (choose all that apply):[RANDOMIZE]

Source: Nanos Research, online survey, September 15th to September 24th, 2019, n=1065 boys 14-24 years of age.

Describing a good leader versus describing boys



2 15



Words Describing a Good Leader

QUESTION – Which adjectives most describe a good leader (choose all that apply).[RANDOMIZE] QUESTION – Which adjectives describe boys (choose all that apply):[RANDOMIZE]

Source: Nanos Research, online survey, September 15th to September 24th, 2019, n=1065 boys 14-24 years of age.

Beneficiaries of gender equality

9%

3%



		All genders equally
	14 to 15 years old (n=141)	75.4%
11%	16 to 17 years old (n=202)	71.1%
	18 to 19 years old (n=220)	76.7%
	20 to 21 years old (n=203)	70.5%
	22 to 24 years old (n=299)	75.3%
	*Weighted to the true population p *Charts may not add up to 100 due	



QUESTION – Do you believe that achieving gender equality benefits:

Completing household chores



		More/ somewhat more
30,5%	14 to 15 years old (n=141)	54.4%
5% 20%	16 to 17 years old (n=202)	53.8%
	18 to 19 years old (n=220)	52.9%
Net score	20 to 21 years old (n=203)	55.4%
	22 to 24 years old (n=299)	49.5%
34% +44.6	*Weighted to the true population p *Charts may not add up to 100 due	
33%		



QUESTION – In general do you think girls/women do more, somewhat more, the same, somewhat less or less household chores as boys/men in your home?

Pressure to change behaviour to achieve leadership aspirations



Occasionally

	14 to 15 years old (n=141) 48.4%
9% 16%	16 to 17 years old (n=202) 48.1%
	18 to 19 years old (n=220) 56.6%
21% Not coore	20 to 21 years old (n=203) 49.9%
Net score	22 to 24 years old (n=299) 60.5%
+4.5	*Weighted to the true population proportion. *Charts may not add up to 100 due to rounding.
54%	
Regularly Occasionally Never	■ Unsure

QUESTION – Do you regularly, occasionally or never feel pressure to change how you act in order to achieve your leadership aspirations?

Agreement with statements about leadership



	1							Net s	core
People thought of me as smart growing up		42	2%		34%	119	<mark>% 7%</mark> 6%	+59).0
Boys and men have the natural abilities required to be good leaders		389	%		38%	119	<mark>% 7%</mark> 6%	+58	3.4
Girls and women have the natural abilities required to be good leaders		40	%		36%	11%	6 <mark>7%</mark> 7%	+58	3.3
My opinions are/were valued when I was in school		30%			41%	15%	<mark>10%</mark> 6%	+46	5.2
My gender holds back my ability to be a leader.	9%	12%	15%		58%		7%	-52	.9
()%	20	%	40%	60%	80%	100	0%	
	■ Agre	ee 🗖 Some	ewhat agree	Some	what disagree 🔳 Disa	agree 🔳 Un	sure	*Charts may r up to 100 due rounding	

QUESTION – Do you agree, somewhat agree, somewhat disagree or disagree with the following statements [RANDOMIZE]

Perceived intelligence growing up



		Agree/ Somewhat agree
5%	14 to 15 years old (n=141)	75.8%
7%	16 to 17 years old (n=202)	73.2%
11%	18 to 19 years old (n=220)	76.7%
Net score 42%	20 to 21 years old (n=203)	76.4%
	22 to 24 years old (n=299)	78.7%
+59.0	*Weighted to the true population p *Charts may not add up to 100 due	
34%		



QUESTION – Do you agree, somewhat agree, somewhat disagree or disagree with the following statements [RANDOMIZE] People thought of me as smart growing up

Women and girls as natural leaders



			Agree/ Somewhat agree
	7%	14 to 15 years o	old (n=141) 76.3%
79	0	16 to 17 years of	old (n=202) 73.1%
11%		18 to 19 years o	old (n=220) 74.7%
	Net score	40% 20 to 21 years of	old (n=203) 74.1%
	159.2	22 to 24 years of	old (n=299) 78.3%
3	+58.3		true population proportion. dd up to 100 due to rounding.



QUESTION – Do you agree, somewhat agree, somewhat disagree or disagree with the following statements [RANDOMIZE] Girls and women have the natural abilities required to be good leaders

Opinions being valued in school



			Agree/ Somewhat agree
	6%	14 to 15 years old (n=141)	74.8%
10	200/	16 to 17 years old (n=202)	67.8%
	30%	18 to 19 years old (n=220)	68.6%
15%	Net score	20 to 21 years old (n=203)	66.3%
		22 to 24 years old (n=299)	72.5%
	+46.2	*Weighted to the true population pathematics and the second secon	-
	41%		



QUESTION – Do you agree, somewhat agree, somewhat disagree or disagree with the following statements [RANDOMIZE] My opinions are/were valued when I was in school

Men and boys as natural leaders



		Agree/ Somewhat agree
6%	14 to 15 years old (n=141)	71.2%
7%	16 to 17 years old (n=202)	74.1%
11% 38%	18 to 19 years old (n=220)	75.9%
Net score	20 to 21 years old (n=203)	76.4%
	22 to 24 years old (n=299)	79.7%
+58.4	*Weighted to the true population p *Charts may not add up to 100 due	



QUESTION – Do you agree, somewhat agree, somewhat disagree or disagree with the following statements [RANDOMIZE] Boys and men have the natural abilities required to be good leaders

Gender as a barrier to being a leader



		Somewhat disagree/ Disagree
7% 9%	14 to 15 years old (n=141)	69.6%
12%	16 to 17 years old (n=202)	70.7%
	18 to 19 years old (n=220)	76.5%
Net score	20 to 21 years old (n=203)	76.5%
-52.9 15	22 to 24 years old (n=299)	72.1%
-52.9	*Weighted to the true population p	
58%	*Charts may not add up to 100 due	to rounding.



QUESTION – Do you agree, somewhat agree, somewhat disagree or disagree with the following statements [RANDOMIZE] My gender holds back my ability to be a leader

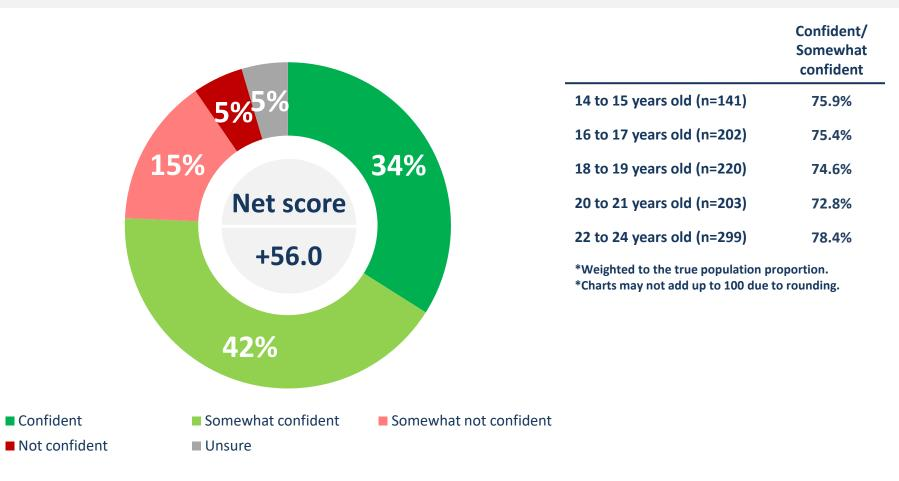
The "why": Barriers – knowledge, skills, context



Boys are six times more likely to picture a CEO as a man rather than a woman; feel men and women in positions of power are equally approachable

Confidence in leadership abilities





QUESTION – In general, are you confident, somewhat confident, somewhat not confident or not confident in your leadership abilities?

Opportunities to become a leader



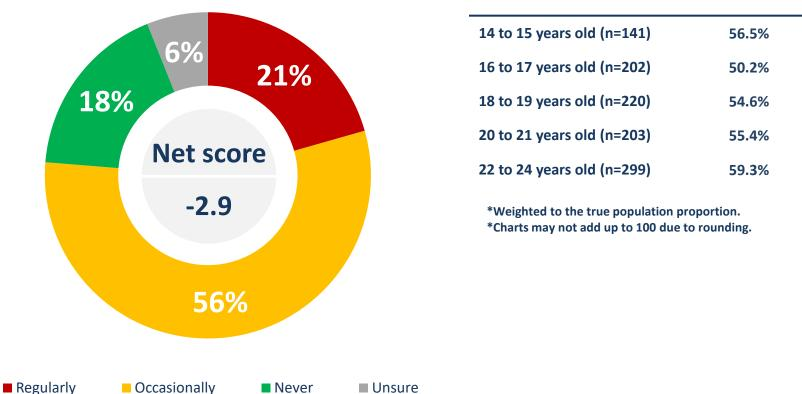
	First ranked (n=1003)	Second ranked (n=906)	Third ranked (n=792)
Sports and Activities	18.4%	18.0%	12.9%
Family	17.8%	15.6%	14.8%
I have had no opportunities to become a leader	17.8%	-	-
Within peer groups	16.0%	18.1%	16.4%
In a workplace	14.0%	11.7%	15.1%
Educational institutions	11.4%	14.4%	14.6%
Volunteerism and activism	8.4%	11.8%	13.5%
Clubs and Community Groups	8.1%	10.1%	12.6%
Unsure	4.1%	-	-
Other (please specify)	1.9%	0.3%	-

QUESTION – Where do you feel that you had/have opportunities to become a leader? Please rank the following where 1 is the place where you had the best opportunities to become a leader, 2 the second best place to become a leader and so on. [RANDOMIZE]

Doubting capability to be a good leader



Occasionally

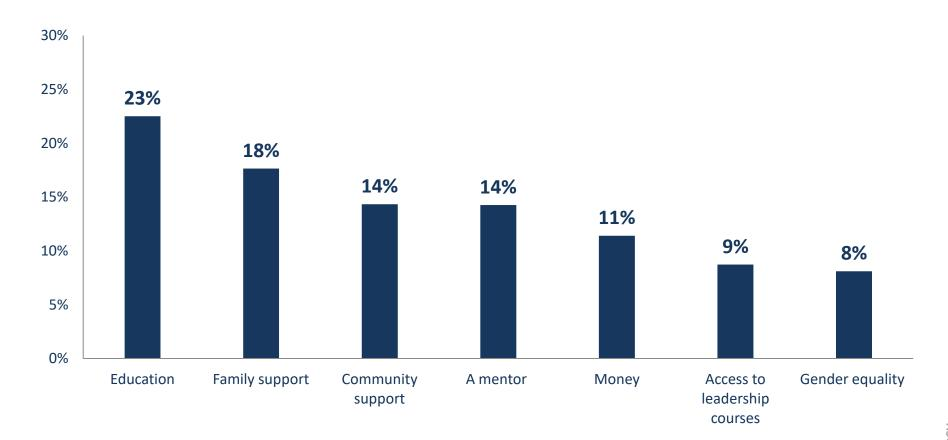


QUESTION – Do you regularly, occasionally or never doubt that you have what it takes to be a good leader?

Source: Nanos Research, online survey, September 15th to September 24th, 2019, n=1065 boys 14-24 years of age.

Top mentions of tools needed to achieve leadership goals



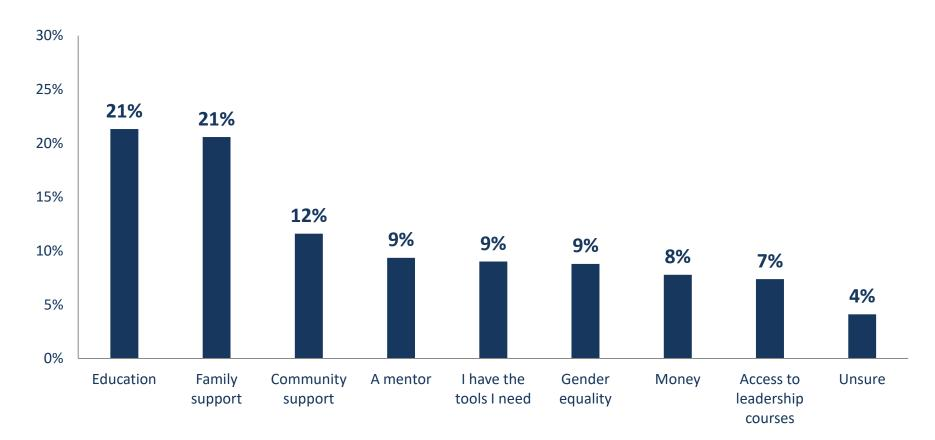


QUESTION – What tools do you think you need to achieve your leadership goals? (choose all that apply)

Source: Nanos Research, online survey, September 15th to September 24th, 2019, n=1065 boys 14-24 years of age.

Top mentions of access to tools needed to achieve leadership goals





QUESTION – Do you have access to all the tools you need to achieve your leadership goals? (choose all the tools you currently have access to)



Mean	Median		Frequency (n=1059)
4.0 3.0	3.0	0-5	46.0%
		6-10	7.1%
		11-15	1.5%
		16-20	0.2%
		21-25	-
		Over 25	0.5%
		Unsure	44.6%

QUESTION – Please reflect for a moment on those in your immediate circle, excluding family who are in a position of power. This means a person who has authority or influence in your life (for example: teachers, coaches, and bosses).

How many of those are women: _____ (enter number)



Mean	Median		Frequency (n=1034)
4.8	3.0	0-5	42.2%
		6-10	8.1%
		11-15	2.6%
		16-20	0.9%
		21-25	-
		Over 25	0.5%
		Unsure	45.8%

QUESTION – Please reflect for a moment on those in your immediate circle, excluding family who are in a position of power. This means a person who has authority or influence in your life (for example: teachers, coaches, and bosses).

How many of those are men: 2 (enter number)

Having a mentor

Yes



	Yes
14 to 15 years old (n=141)	41.9
16 to 17 years old (n=202)	48.2
18 to 19 years old (n=220)	49.2
20 to 21 years old (n=203)	46.7
22 to 24 years old (n=299)	44.7
	-
	16 to 17 years old (n=202) 18 to 19 years old (n=220) 20 to 21 years old (n=203)

QUESTION – Do you have a mentor(s)? (Examples of mentors can be people you consider leaders who have provided guidance, leadership, advice, inspiration, counselling, or personal or professional insight)

Unsure

No

Yes

41.9%

48.2%

49.2%

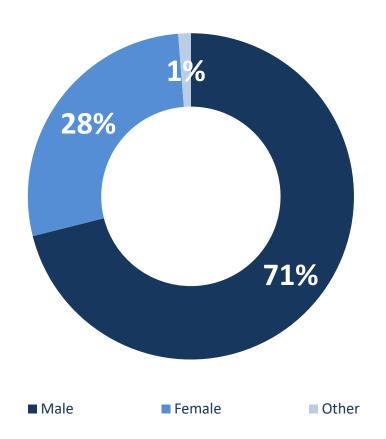
46.7%

44.7%

Gender of mentor



Male



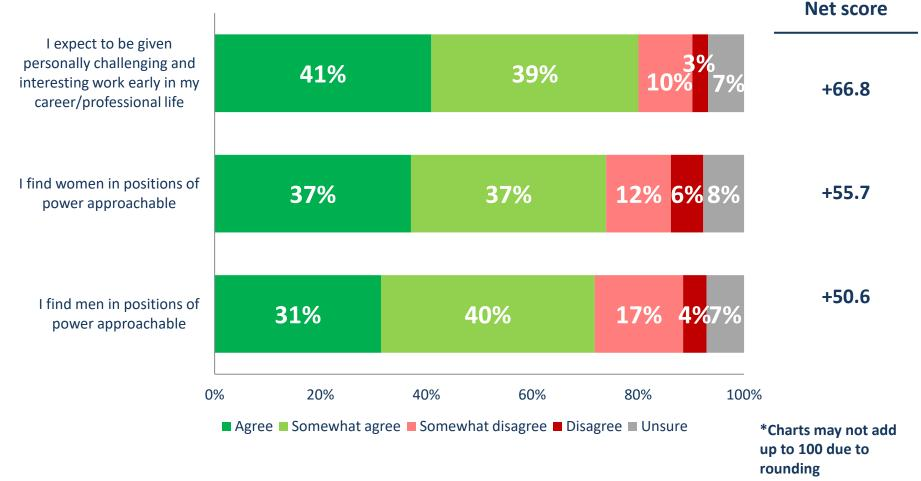
14 to 15 years old (n=61)	77.8%
16 to 17 years old (n=101)	73.1%
18 to 19 years old (n=104)	69.9%
20 to 21 years old (n=101)	71.7%
22 to 24 years old (n=128)	66.6%

*Weighted to the true population proportion. *Charts may not add up to 100 due to rounding.

QUESTION – If yes, what is the gender of your mentor?

Professional life and positions of power





QUESTION – Do you agree, somewhat agree, somewhat disagree or disagree with the following? [RANDOMIZE]

Expectation of interesting work early in professional life

39%



	Agree/ Somewhat agree
14 to 15 years old (n=141)	76.3%
16 to 17 years old (n=202)	76.9%
18 to 19 years old (n=220)	75.3%
20 to 21 years old (n=203)	86.5%
22 to 24 years old (n=299)	82.6%
*Charts may not add up to 100 due	to rounding.
	16 to 17 years old (n=202) 18 to 19 years old (n=220) 20 to 21 years old (n=203)



QUESTION – Do you agree, somewhat agree, somewhat disagree or disagree with the following? [RANDOMIZE]

I expect, to be given personally challenging and interesting work early in my career/professional life

Source: Nanos Research, online survey, September 15th to September 24th, 2019, n=1065 boys 14-24 years of age.

Approachability of women in positions of power



			Agree/ Somewhat agree
	8%	14 to 15 years old (n=141)	69.1%
6	%	16 to 17 years old (n=202)	67.7%
120/	37%	18 to 19 years old (n=220)	74.4%
12%	Net score	20 to 21 years old (n=203)	77.3%
		22 to 24 years old (n=299)	77.8%
	+55.7	*Weighted to the true population pr *Charts may not add up to 100 due t	-
	270/		



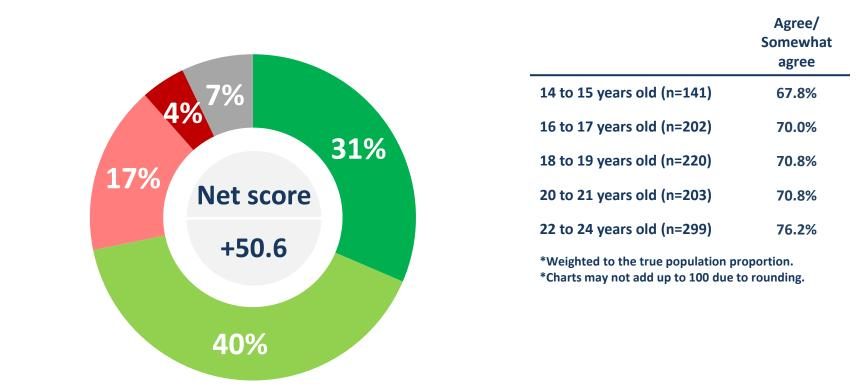
J / 70

QUESTION – Do you agree, somewhat agree, somewhat disagree or disagree with the following? [RANDOMIZE]

I find women in positions of power approachable

Approachability of men in positions of power







QUESTION – Do you agree, somewhat agree, somewhat disagree or disagree with the following? [RANDOMIZE]

I find men in positions of power approachable

Perceived gender of CEO



A man

	38%	5% 49% 8%	
A man	A woman	I wouldn't assume either	Unsure

51.2%
48.7%
51.5%
49.6%
45.6%

*Weighted to the true population proportion. *Charts may not add up to 100 due to rounding.

QUESTION – Think of a CEO, did you picture:

How: Action (Use your power, talk about it, donate)

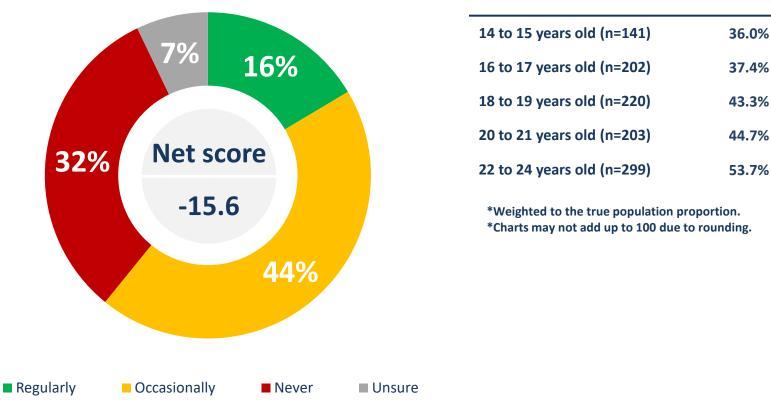


Canadian boys feel equally encouraged to pursue their leadership aspirations by both their male and female peers

Talking about leadership aspirations with family



Occasionally



QUESTION – Do you talk about your leadership aspirations with your family or other trusted adults regularly, occasionally or never?

Female peers encouraging leadership aspirations

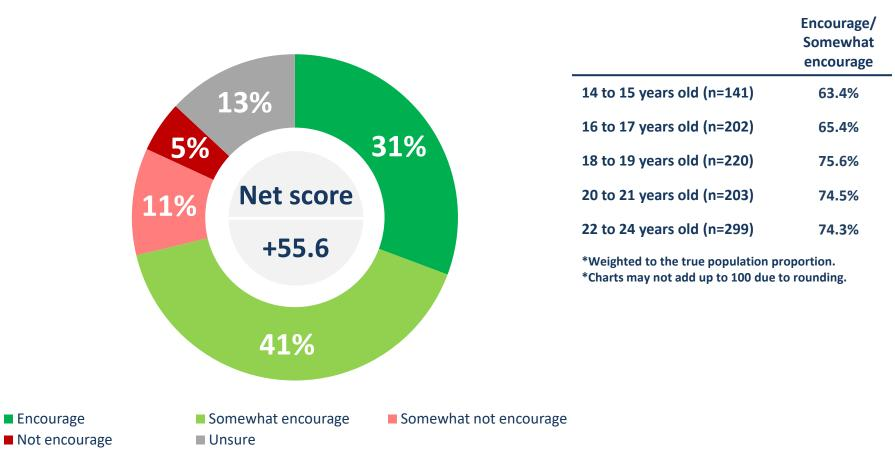


		Encourage/ Somewhat encourage
14%	14 to 15 years old (n=141)	65.7%
	16 to 17 years old (n=202)	67.5%
5% 34%	18 to 19 years old (n=220)	75.5%
9% Net score	20 to 21 years old (n=203)	73.6%
+57.8	22 to 24 years old (n=299)	75.1%
38%	*Weighted to the true population prop *Charts may not add up to 100 due to r	
 Encourage Somewhat encourage Somewhat encourage Somewhat encourage Somewhat encourage 	hat not encourage	

QUESTION – Do your female peers encourage, somewhat encourage, somewhat not encourage or not encourage your leadership aspirations?

Male peers encouraging leadership aspirations





QUESTION – Do your male peers encourage, somewhat encourage, somewhat not encourage or not encourage your leadership aspirations?

Treatment of male versus female sports teams

10[°]

43%



	Both the girls and the boys
14 to 15 years old (n=141)	45.3%
16 to 17 years old (n=202)	51.5%
18 to 19 years old (n=220)	43.5%
20 to 21 years old (n=203)	33.7%
22 to 24 years old (n=299)	43.0%
•	
	16 to 17 years old (n=202) 18 to 19 years old (n=220) 20 to 21 years old (n=203)

The boys' teams are/were treated better and had a higher status
The girls' teams are/were treated better and had a higher status
Both the girls and the boys are treated the same and have the same status
Unsure

12%

QUESTION – When thinking of sports teams at your current or previous high school, are (or were) the girls' teams treated the same and did they have the same status as the boys' teams?

METHODOLOGY





METHODOLOGY



Nanos conducted an online survey of 1,065 Canadian boys, between 14 and 24 years of age, between September 15th and 24th, 2019. Participants were administered a survey online. The results were statistically checked and weighted by age using the latest Census information and the sample is geographically stratified to be representative of Canada.

No margin of error applies to this research.

The research was commissioned by Plan International Canada and was conducted by Nanos Research.

Note: Charts may not add up to 100 due to rounding.

TECHNICAL NOTE



Element	Description	Element	Description	
Research sponsor	Plan International Canada	Weighting of Data	The results were weighted by age using the latest Census information (2016) and the sample is geographically stratified to	
Population and Final Sample Size	1065 Canadian boys 14 to 24 years of age.		ensure a distribution across all regions of Canada. See tables for full weighting disclosure.	
Source of Sample	QuestMindshare and Prodege			
Type of Sample	Non-probability	Screening	Not applicable.	
Margin of Error	No margin of error applies to this research.	Excluded	Individuals younger than 14 years old or older than 24 years old;	
Mode of Survey	Online survey	Demographics	women; individuals without internet could not participate.	
Sampling Method Base	The sampling included Canadian boys from 14 to 24 years old.	Stratification	By age using the latest Census information (2016) and the sample is geographically stratified to be representative of Canada. Smaller areas such as Atlantic Canada were marginally oversampled to allow for a minimum regional sample	
Demographics (Captured)	Atlantic Canada, Quebec, Ontario, Prairies, British Columbia; Boys; between 14 and 24 years old. Six digit postal code was used to validate geography.	Estimated Response Rate	Not applicable.	
Fieldwork/Validation	Not applicable.	Question Order	Question order in the preceding report reflects the order in which they appeared in the original questionnaire.	
Number of Calls	Not applicable.			
Time of Calls	Participants were not called.	Question Content	All questions asked are contained in the report.	
Field Dates	September 15 th to September 24 th , 2019.	Question Wording	The questions in the preceding report are written exactly as they were asked to individuals.	
Language of Survey	The survey was conducted in both English and French.	Research/Data	Nanos Research	
Standards	Nanos Research is a member of the Canadian Research Insights Council (CRIC) and confirms that this research fully complies with all CRIC Standards including the CRIC Public Opinion Research Standards and Disclosure Requirements. https://canadianresearchinsightscouncil.ca/standards/	Collection Supplier	Contact Nanos Research for more information or with any concerns or questions. <u>http://www.nanos.co</u> Telephone:(613) 234-4666 ext. 237 Email: info@nanosresearch.com.	

ABOUT NANOS



NANOS R E S E A R C H



nanos dimap analytika

🍘 nanos 🔰 di

dimap

NANOS RUTHERFORD McKAY & Co.

As one of North America's premier market and public opinion research firms, we put strategic intelligence into the hands of decision makers. The majority of our work is for private sector and public facing organizations and ranges from market studies, managing reputation through to leveraging data intelligence. Nanos Research offers a vertically integrated full service quantitative and qualitative research practice to attain the highest standards and the greatest control over the research process. www.nanos.co

A public relations consultancy for executives and organizations with images to create, issues to manage, relationships to build, and reputations to protect in a digitally disrupted era. We serve senior leaders with PR counsel that is both strategic and social, informed by a deep understanding of analytics, content, communities, media, sustainability and technology. <u>www.signaleadership.com</u>

This international joint venture between <u>dimap</u> and <u>Nanos</u> brings together top research and data experts from North American and Europe to deliver exceptional data intelligence to clients. The team offers data intelligence services ranging from demographic and sentiment microtargeting; consumer sentiment identification and decision conversion; and, data analytics and profiling for consumer persuasion. <u>www.nanosdimap.com</u>

NRM is an affiliate of Nanos Research and Rutherford McKay Associates. Our service offerings are based on decades of professional experience and extensive research and include public acceptance and engagement, communications audits, and narrative development. <u>www.nrmpublicaffairs.com</u>



TABULATIONS







							Region					Age		
			Canada						British	14 to 15	16 to 17	18 to 19	20 to 21	22 to 24
Question -	Total	Unwgt N	2019-09 1065	Atlantic 98	Quebec 226	Ontario 304	Manitoba/Saskatchewan 98	Alberta 166	Columbia/North 173	years old 141	years old 202	years old 220	years old 203	years old 299
Which adjectives	TOLAI	0												
most describe a		Wgt N	1000	62	220	399	72	118	129	164	172	178	192	294
good leader (choose all that	Assertive	%	32.9	31.6	21.5	34.1	40.1	38.1	40.6	23.4	36.7	33.6	33.9	35.0
apply):	Organized	%	57.0	60.6	55.6	56.5	58.8	60.6	54.4	57.8	59.2	55.9	61.1	53.1
[RANDOMIZE]	Calm	%	43.6	43.1	39.4	42.2	55.0	46.1	46.8	41.1	45.6	43.2	45.9	42.5
	Smart	%	63.9	66.5	65.8	64.1	68.6	65.5	54.3	62.7	62.8	66.9	67.0	61.3
	Bold	%	34.4	34.8	31.6	36.2	38.9	31.5	34.0	27.0	38.2	41.3	39.8	28.7
	Supportive	%	53.8	49.0	38.7	57.7	67.5	64.2	52.7	56.6	60.6	57.0	51.5	47.9
	Emotional	%	9.9	5.4	10.2	10.1	14.2	7.3	11.1	9.8	10.8	10.1	12.0	8.0
	Patient	%	50.0	35.5	46.8	52.7	55.7	48.5	52.2	53.0	53.2	47.7	47.9	49.2
	Humble	%	41.1	39.9	38.2	42.0	50.9	38.4	41.1	37.8	44.9	46.5	41.2	37.5
	Tactful	%	28.8	31.0	22.8	29.4	35.0	31.2	30.2	24.7	26.5	27.4	31.2	31.6
	Strong	%	57.0	62.3	43.8	59.3	60.0	65.8	59.7	58.3	56.4	61.5	58.5	52.8
	Imposing	%	8.0	6.9	18.4	4.8	8.2	3.4	5.1	4.7	8.0	9.0	11.5	7.1
	Stern	%	12.2	13.7	8.8	12.6	18.3	14.4	10.4	8.4	10.5	11.2	19.6	11.0
	Decisive	%	43.7	49.8	45.3	40.8	43.3	45.9	44.8	36.4	39.4	45.0	44.4	49.0
	Passionate	%	49.6	53.7	48.9	49.1	49.5	52.1	47.8	45.7	53.7	48.8	55.5	46.0
	Confident	%	66.7	66.9	58.6	68.9	65.9	72.2	68.8	64.0	72.7	66.6	63.4	66.8
	Caring	%	48.4	43.9	44.7	54.8	49.6	42.9	41.4	43.0	56.9	52.0	47.3	45.0
	Fearless	%	35.6	44.3	20.3	41.8	39.9	34.6	36.6	29.8	35.2	39.3	39.9	33.9
	Empathetic	%	33.9	30.1	28.2	35.9	39.6	36.9	33.5	28.3	33.2	41.6	32.1	34.1
	Helpful	%	50.6	52.5	38.9	54.7	62.6	49.9	51.3	53.6	54.1	56.8	51.5	42.7
	Passive	%	9.6	1.7	9.3	11.5	15.0	6.0	8.5	8.7	6.3	11.0	10.5	10.6
	Quiet	%	5.2	4.6	7.5	3.6	6.1	4.0	7.0	1.6	8.6	3.8	5.4	5.8
	Timid	%	2.0	0.5	2.1	2.3	1.4	1.3	3.0	0.8	2.5	1.9	3.3	1.8
	Gentle	%	20.0	13.1	19.0	21.8	23.1	18.3	19.8	18.1	17.9	24.2	27.8	14.8
	Unsure	%	2.0	0.0	2.3	2.6	0.0	3.5	0.7	3.1	2.2	2.0	1.5	1.7



							Region					Age		
			Canada 2019-09	Atlantic	Quebec	Ontario	Manitoba/Saskatchewan	Alberta	British Columbia/North	14 to 15 years old	16 to 17 years old	18 to 19 years old	20 to 21 years old	22 to 24 years old
Question -	Total	Unwgt N	1058	97	222	303	98	165	173	141	199	219	203	296
Which adjectives describe girls		Wgt N	994	62	216	397	72	118	129	164	169	177	192	291
(choose all that	Assertive	%	12.8	13.7	12.4	12.6	13.7	15.5	10.6	5.4	16.2	10.5	17.8	13.1
apply): [RANDOMIZE]	Organized	%	39.2	46.5	41.8	39.4	40.4	37.5	31.9	42.7	42.9	35.3	41.6	36.0
	Calm	%	33.8	33.6	33.1	33.5	40.4	31.9	33.9	31.6	33.8	32.3	36.4	34.1
	Smart	%	50.3	44.3	56.6	50.5	51.1	49.3	42.8	52.0	54.2	46.2	53.1	47.9
	Bold	%	20.3	20.8	21.8	20.6	16.9	21.3	17.8	17.4	18.1	23.4	24.6	18.7
	Supportive	%	38.4	44.5	26.1	40.8	49.5	40.1	40.5	32.6	43.7	37.4	43.2	35.9
	Emotional	%	53.0	56.3	47.7	56.1	59.5	54.4	45.8	52.9	55.5	53.7	55.0	49.8
	Patient	%	31.6	37.1	32.3	29.1	36.2	32.5	32.2	28.2	29.9	33.2	37.6	29.5
	Humble	%	24.8	26.0	21.6	26.9	23.2	23.6	25.1	21.6	28.9	22.7	25.6	25.0
	Tactful	%	11.6	8.6	13.5	11.8	10.3	9.6	11.8	5.8	8.1	10.8	18.1	13.1
	Strong	%	31.1	28.7	31.4	34.4	25.4	31.8	24.3	35.3	31.9	33.2	29.5	28.1
	Imposing	%	9.8	7.9	8.9	11.8	8.4	7.6	8.7	7.8	10.0	10.6	12.8	8.3
	Stern	%	8.8	6.4	5.8	11.6	6.4	5.9	10.5	7.5	7.4	8.7	11.7	8.6
	Decisive	%	17.4	13.6	18.1	16.4	24.0	18.8	15.9	14.4	16.1	15.9	22.7	17.2
	Passionate	%	41.0	43.1	37.4	39.9	47.5	41.6	45.5	36.9	38.3	38.7	42.7	45.2
	Confident	%	32.3	31.9	31.9	34.9	31.1	29.2	28.8	27.5	35.9	28.6	37.5	31.7
	Caring	%	53.7	58.3	46.6	57.9	55.5	53.7	49.4	54.8	53.8	54.9	55.9	50.9
	Fearless	%	16.4	16.8	10.2	20.0	14.7	19.7	13.3	12.4	17.4	16.3	20.3	15.5
	Empathetic	%	37.8	38.5	31.7	38.4	43.4	38.6	42.1	38.3	37.6	33.4	38.0	40.2
	Helpful	%	40.3	39.5	37.3	41.4	42.3	43.2	38.4	32.3	45.1	37.7	47.1	39.1
	Passive	%	21.6	19.9	18.9	22.6	23.8	17.9	25.7	20.6	23.8	23.8	23.3	18.4
	Quiet	%	22.5	27.1	18.6	23.7	21.5	19.1	26.7	16.2	22.8	25.0	25.8	22.2
	Timid	%	19.2	20.6	20.6	18.5	26.9	13.0	19.6	13.4	21.0	20.0	22.6	18.6
	Gentle	%	48.6	54.1	50.0	48.0	56.0	44.2	45.4	46.4	53.6	45.9	51.9	46.4
	Unsure	%	12.9	7.4	14.0	11.7	11.6	15.8	15.4	12.3	15.1	16.2	10.2	11.7



							Region					Age		
			Canada 2019-09	Atlantic	Quebec	Ontario	Manitoba/Saskatchewan	Alberta	British Columbia/North	14 to 15 years old	16 to 17 years old	18 to 19 years old	20 to 21 years old	22 to 24 years old
Question -	Total	Unwgt N	1060	98	224	303	98	164	173	141	200	219	203	297
Which adjectives describe boys		Wgt N	996	62	218	397	72	117	129	164	171	177	192	292
(choose all that	Assertive	%	36.1	39.6	26.9	37.9	32.3	40.4	42.4	30.8	39.1	34.9	35.5	38.4
apply): [RANDOMIZE]	Organized	%	20.1	10.7	21.9	20.9	21.4	24.5	14.5	15.7	23.8	17.7	21.3	21.1
[Calm	%	23.2	20.2	24.4	23.8	23.8	26.6	17.5	22.8	26.1	23.3	22.5	22.1
	Smart	%	39.6	35.0	45.7	40.9	40.2	37.7	28.7	38.6	45.4	35.8	39.2	39.2
	Bold	%	45.8	45.4	39.7	49.8	44.5	43.2	47.2	41.6	47.4	47.2	44.4	47.3
	Supportive	%	28.9	27.3	25.9	32.2	25.2	30.3	25.5	25.6	38.7	27.7	29.6	25.4
	Emotional	%	16.0	11.7	11.3	17.1	12.6	23.7	17.8	12.3	17.5	15.1	20.0	15.2
	Patient	%	19.5	14.9	22.2	19.4	17.5	18.3	19.8	16.0	22.5	15.4	22.1	20.7
	Humble	%	22.7	22.5	19.1	24.7	25.9	24.5	19.1	18.1	25.7	24.3	28.3	18.8
	Tactful	%	22.2	23.9	16.4	25.2	25.5	25.6	17.2	19.1	21.3	19.7	27.0	22.9
	Strong	%	60.6	52.0	59.8	61.7	58.6	62.4	61.8	61.9	68.2	60.3	58.1	57.1
	Imposing	%	28.6	27.8	39.7	25.5	23.7	28.4	22.2	23.1	29.2	27.3	31.5	30.1
	Stern	%	25.2	26.3	20.8	26.2	23.8	32.8	22.4	21.6	25.9	23.7	25.3	27.5
	Decisive	%	31.4	33.0	34.1	29.7	33.2	30.4	31.1	22.6	34.5	26.6	34.2	35.5
	Passionate	%	29.6	28.8	32.3	29.5	29.2	33.0	22.8	25.0	41.2	30.7	28.4	25.5
	Confident	%	53.6	50.9	52.3	56.1	52.0	52.3	51.4	49.9	66.9	51.3	51.2	50.8
	Caring	%	24.2	16.0	30.5	23.9	18.5	27.3	18.9	24.0	30.4	23.6	24.7	20.7
	Fearless	%	44.1	42.0	39.4	48.2	50.3	42.0	39.0	44.6	49.6	43.3	43.0	41.8
	Empathetic	%	16.2	12.3	16.4	16.6	20.8	19.9	10.9	13.9	21.1	16.2	17.6	13.7
	Helpful	%	31.2	35.5	34.8	31.3	33.5	29.3	23.1	26.7	39.1	28.3	32.5	29.9
	Passive	%	13.8	11.0	11.4	14.1	21.0	14.2	14.0	14.0	14.8	11.9	19.6	10.5
	Quiet	%	12.1	12.8	11.9	11.4	11.5	17.6	9.3	7.4	12.6	13.8	18.2	9.3
	Timid	%	10.5	7.6	9.9	11.2	11.7	11.9	8.9	9.1	9.6	11.8	12.8	9.5
	Gentle	%	19.4	14.9	15.0	20.4	23.9	28.4	15.6	15.0	20.1	24.2	21.7	17.2
	Unsure	%	11.0	5.7	9.5	10.8	13.9	13.5	12.9	12.7	10.7	15.9	9.3	8.4



							Region					Age		
			Canada 2019-09	Atlantic	Quebec	Ontario	Manitoba/Saskatchewan	Alberta	British Columbia/North	14 to 15 years old	16 to 17 years old	18 to 19 years old	20 to 21 years old	22 to 24 years old
Question - Do you believe that achieving	Total	Unwgt N	1065	98	226	304	98	166	173	141	202	220	203	299
gender equality benefits:		Wgt N	1000	62	220	399	72	118	129	164	172	178	192	294
	Only/mostly women	%	11.1	16.6	8.3	11.1	14.1	12.0	10.8	12.6	11.4	8.9	14.3	9.5
	All genders equally	%	73.9	66.4	77.6	73.0	72.6	76.7	72.0	75.4	71.1	76.7	70.5	75.3
	Only/mostly men	%	3.2	0.8	3.6	3.9	2.3	2.6	2.4	0.8	0.9	4.1	5.8	3.7
	No one	%	3.0	4.3	3.5	2.3	2.6	3.1	3.8	2.3	4.1	2.0	1.2	4.5
	Unsure	%	8.8	11.9	7.0	9.7	8.4	5.6	10.9	9.0	12.5	8.5	8.2	7.1

							Region					Age		
			Canada 2019-09	Atlantic	Quebec	Ontario	Manitoba/Saskatchewan	Alberta	British Columbia/North	14 to 15 years old	16 to 17 years old	18 to 19 years old	20 to 21 years old	22 to 24 years old
Question - In general lo you think	Total	Unwgt N	1065	98	226	304	98	166	173	141	202	220	203	299
irls/women do more, omewhat more, the		Wgt N	1000	62	220	399	72	118	129	164	172	178	192	294
ame, somewhat less or less household chores as boys/men in	More	%	19.9	17.8	16.8	19.7	22.1	20.8	24.3	23.4	26.1	17.0	22.6	14.2
hores as boys/men in our home?	Somewhat more	%	32.9	26.5	26.3	36.5	42.3	32.2	31.6	31.0	27.7	35.9	32.8	35.3
	The same	%	34.1	39.9	34.7	32.0	29.6	35.7	37.6	32.5	27.4	35.7	28.4	41.6
	Somewhat less	%	5.3	4.2	10.4	4.0	4.5	3.6	3.2	3.0	7.3	6.0	6.6	4.2
l	Less	%	2.9	2.9	4.2	2.7	1.6	4.3	0.9	3.8	2.8	0.5	6.1	1.8
	Unsure	%	4.9	8.7	7.6	5.0	0.0	3.5	2.4	6.4	8.7	5.0	3.5	2.8

www.nanos.co



							Region					Age		
			Canada 2019-09	Atlantic	Quebec	Ontario	Manitoba/Saskatchewan	Alberta	British Columbia/North	14 to 15 years old	16 to 17 years old	18 to 19 years old	20 to 21 years old	22 to 24 years old
Question - Do you regularly, occasionally	Total	Unwgt N	1065	98	226	304	98	166	173	141	202	220	203	299
or never feel pressure to change how you act		Wgt N	1000	62	220	399	72	118	129	164	172	178	192	294
in order to achieve your leadership	Regularly	%	16.3	14.6	17.1	16.4	15.4	17.8	15.0	10.7	21.0	18.7	19.5	13.3
aspirations?	Occasionally	%	53.7	55.4	51.3	52.8	54.3	54.2	58.6	48.4	48.1	56.6	49.9	60.5
	Never	%	20.8	20.9	21.3	22.3	15.8	18.3	20.2	22.9	16.7	16.4	26.1	21.2
	Unsure	%	9.2	9.0	10.4	8.5	14.5	9.6	6.2	18.0	14.1	8.3	4.5	5.0

Do you agree, somewhat agree, somewhat disagree or disagree with the following statements [RANDOMIZE]

							Region					Age		
			Canada 2019-09	Atlantic	Quebec	Ontario	Manitoba/Saskatchewan	Alberta	British Columbia/North	14 to 15 years old	16 to 17 years old	18 to 19 years old	20 to 21 years old	22 to 24 years old
Question - People thought of me as smart	Total	Unwgt N	1065	98	226	304	98	166	173	141	202	220	203	299
growing up		Wgt N	1000	62	220	399	72	118	129	164	172	178	192	294
	Agree	%	42.3	48.6	44.1	43.0	38.5	42.1	36.0	47.0	45.0	41.8	38.2	40.9
	Somewhat agree	%	34.3	34.3	32.0	34.0	39.5	32.9	37.2	28.8	28.2	34.9	38.2	37.8
	Somewhat disagree	%	10.9	2.3	10.7	10.7	10.3	12.5	15.1	8.8	10.7	11.7	10.6	12.0
	Disagree	%	6.7	4.2	7.7	7.2	4.4	8.3	4.3	7.2	6.7	6.7	8.9	5.0
	Unsure	%	5.9	10.6	5.5	5.1	7.3	4.2	7.3	8.2	9.5	4.9	4.1	4.2

Nanos conducted an online survey of 1,065 Canadian boys, 14 to 24 years of age, between September 15th to 24th, 2019.



Do you agree, somewhat agree, somewhat disagree or disagree with the following statements [RANDOMIZE]

							Region					Age		
			Canada 2019-09	Atlantic	Quebec	Ontario	Manitoba/Saskatchewan	Alberta	British Columbia/North	14 to 15 years old	16 to 17 years old	18 to 19 years old	20 to 21 years old	22 to 24 years old
Question - Girls and women have the	Total	Unwgt N	1065	98	226	304	98	166	173	141	202	220	203	299
natural abilities required to be good		Wgt N	1000	62	220	399	72	118	129	164	172	178	192	294
leaders	Agree	%	39.5	44.9	37.1	41.6	38.8	38.6	35.4	41.3	36.9	36.9	42.1	39.8
	Somewhat agree	%	36.2	33.4	30.8	38.8	38.9	37.9	35.1	35.0	36.2	37.8	32.0	38.5
	Somewhat disagree	%	10.7	14.9	14.1	7.6	12.1	9.2	13.4	9.0	8.2	12.3	11.9	11.5
	Disagree	%	6.7	1.2	8.6	5.6	4.7	9.0	8.5	3.2	8.8	7.2	6.8	7.0
	Unsure	%	7.0	5.6	9.4	6.4	5.5	5.3	7.5	11.6	9.9	5.8	7.2	3.2

Do you agree, somewhat agree, somewhat disagree or disagree with the following statements [RANDOMIZE]

							Region					Age		
			Canada 2019-09	Atlantic	Quebec	Ontario	Manitoba/Saskatchewan	Alberta	British Columbia/North	14 to 15 years old	16 to 17 years old	18 to 19 years old	20 to 21 years old	22 to 24 years old
Question - My opinions are/were valued when	Total	Unwgt N	1065	98	226	304	98	166	173	141	202	220	203	299
I was in school		Wgt N	1000	62	220	399	72	118	129	164	172	178	192	294
	Agree	%	29.7	32.0	29.7	30.4	28.9	32.9	23.9	35.5	28.0	33.6	23.9	28.9
	Somewhat agree	%	40.5	38.4	33.0	42.0	45.0	45.6	42.3	39.3	39.8	35.0	42.4	43.6
	Somewhat disagree	%	14.5	9.3	16.0	13.8	10.7	11.7	20.8	7.9	12.2	15.1	20.2	15.3
	Disagree	%	9.5	18.8	12.1	7.1	11.6	6.3	9.5	10.0	9.6	10.1	9.1	8.9
	Unsure	%	5.9	1.5	9.2	6.7	3.9	3.5	3.5	7.3	10.4	6.2	4.4	3.3



Do you agree, somewhat agree, somewhat disagree or disagree with the following statements [RANDOMIZE]

							Region					Age		
			Canada 2019-09	Atlantic	Quebec	Ontario	Manitoba/Saskatchewan	Alberta	British Columbia/North	14 to 15 years old	16 to 17 years old	18 to 19 years old	20 to 21 years old	22 to 24 years old
Question - Boys and men have the natural	Total	Unwgt N	1065	98	226	304	98	166	173	141	202	220	203	299
abilities required to be good leaders		Wgt N	1000	62	220	399	72	118	129	164	172	178	192	294
	Agree	%	38.3	47.6	40.6	36.9	35.8	39.5	34.5	36.3	38.0	37.0	41.7	38.1
	Somewhat agree	%	37.8	33.2	27.4	41.4	46.2	39.3	40.4	34.9	36.1	38.9	34.7	41.6
	Somewhat disagree	%	11.1	9.3	16.5	8.8	8.5	10.4	12.1	13.6	10.9	9.1	10.7	11.4
	Disagree	%	6.6	1.2	7.3	7.1	5.0	7.5	6.5	6.3	6.2	8.7	7.9	4.8
	Unsure	%	6.2	8.7	8.2	5.9	4.5	3.3	6.5	8.8	8.8	6.3	4.9	4.1

Do you agree, somewhat agree, somewhat disagree or disagree with the following statements [RANDOMIZE]

							Region					Age		
			Canada 2019-09	Atlantic	Quebec	Ontario	Manitoba/Saskatchewan	Alberta	British Columbia/North	14 to 15 years old	16 to 17 years old	18 to 19 years old	20 to 21 years old	22 to 24 years old
Question - My gender holds back my ability to	Total	Unwgt N	1065	98	226	304	98	166	173	141	202	220	203	299
be a leader		Wgt N	1000	62	220	399	72	118	129	164	172	178	192	294
	Agree	%	8.6	6.1	9.2	10.4	12.4	5.7	4.2	9.6	9.5	6.9	6.8	9.8
	Somewhat agree	%	11.6	17.2	9.1	11.7	8.0	12.8	14.0	8.1	9.8	11.9	14.2	12.9
	Somewhat disagree	%	15.2	7.7	15.9	13.6	13.9	14.4	23.6	18.4	9.3	12.0	16.8	17.6
	Disagree	%	57.9	66.0	55.5	58.5	59.4	61.0	52.7	51.2	61.4	64.5	59.7	54.5
	Unsure	%	6.7	2.9	10.4	5.8	6.2	6.0	5.5	12.6	10.0	4.8	2.4	5.3



							Region					Age		
			Canada 2019-09	Atlantic	Quebec	Ontario	Manitoba/Saskatchewan	Alberta	British Columbia/North	14 to 15 years old	16 to 17 years old	18 to 19 years old	20 to 21 years old	22 to 24 years old
Question - In general, are you confident,	Total	Unwgt N	1065	98	226	304	98	166	173	141	202	220	203	299
somewhat confident, somewhat not		Wgt N	1000	62	220	399	72	118	129	164	172	178	192	294
confident or not confident in your leadership abilities?	Confident	%	34.0	45.3	34.6	33.1	28.2	31.7	35.3	30.9	35.4	35.8	35.2	32.9
	Somewhat confident	%	41.7	41.6	38.4	41.9	52.0	41.9	41.2	45.0	40.0	38.8	37.6	45.5
	Somewhat not confident	%	14.7	8.7	12.8	15.6	14.9	15.7	17.0	12.7	13.1	16.0	16.2	15.0
	Not confident	%	5.0	4.4	6.3	4.7	2.3	7.4	3.4	4.4	4.6	4.3	8.6	3.7
	Unsure	%	4.6	0.0	7.8	4.8	2.6	3.3	3.0	7.1	6.8	5.2	2.4	2.9

Nanos conducted an online survey of 1,065 Canadian boys, 14 to 24 years of age, between September 15th to 24th, 2019.



Where do you feel that you had/have opportunities to become a leader? Please rank the following where 1 is the place where you had the best opportunities to become a leader, 2 the second best place to become a leader and so on.

		-					Region					Age		
			Canada 2019-09	Atlantic	Quebec	Ontario	Manitoba/Saskatchewan	Alberta	British Columbia/North	14 to 15 years old	16 to 17 years old	18 to 19 years old	20 to 21 years old	22 to 24 years old
Question - Rank 1	Total	Unwgt N	1003	96	207	286	90	157	167	135	193	201	189	285
		Wgt N	940	61	201	375	68	112	123	155	164	163	180	277
	Family	%	15.7	13.5	18.4	16.3	21.3	10.1	13.0	12.0	14.7	18.8	13.3	18.3
	In a workplace	%	12.5	15.2	11.5	11.0	14.2	14.8	14.1	6.0	8.2	13.1	12.2	18.4
	Educational institutions	%	10.3	12.8	5.3	11.4	10.0	11.3	12.8	12.1	16.6	11.5	9.4	5.4
	Clubs and Community Groups	%	7.3	9.4	7.2	9.0	1.4	5.2	6.7	6.1	5.7	7.1	6.2	9.8
	Within peer groups	%	15.0	21.9	11.6	15.2	14.8	19.9	12.3	18.9	19.4	13.0	13.9	12.1
	Sports and Activities	%	17.9	10.7	21.7	16.7	14.7	18.9	19.8	24.5	15.4	18.7	19.1	14.5
	Volunteerism and activism	%	7.5	5.8	8.1	7.6	4.8	8.9	7.6	6.5	4.6	8.5	8.3	8.8
	Other (specify below)	%	1.2	1.5	0.5	1.2	2.1	1.0	2.4	2.0	0.5	1.1	0.3	1.9
	Unsure	%	7.0	2.5	8.2	7.6	9.3	6.2	5.0	6.3	10.9	4.1	9.9	5.0
	I have had no opportunities to become a leader	%	5.5	6.8	7.6	4.1	7.5	3.7	6.3	5.7	4.1	4.0	7.4	5.8

Nanos conducted an online survey of 1,065 Canadian boys, 14 to 24 years of age, between September 15th to 24th, 2019.



Where do you feel that you had/have opportunities to become a leader? Please rank the following where 1 is the place where you had the best opportunities to become a leader, 2 the second best place to become a leader and so on.

		-					Region					Age		
			Canada 2019-09	Atlantic	Quebec	Ontario	Manitoba/Saskatchewan	Alberta	British Columbia/North	14 to 15 years old	16 to 17 years old	18 to 19 years old	20 to 21 years old	22 to 24 years old
Question - Rank 2	Total	Unwgt N	927	88	186	264	82	149	158	121	173	189	174	270
		Wgt N	865	56	179	346	59	107	118	141	145	154	162	263
	Family	%	15.3	16.2	17.9	15.6	11.0	14.6	12.8	15.5	12.4	17.1	18.1	14.0
	In a workplace	%	11.5	14.2	16.0	7.4	15.9	13.6	11.6	6.8	11.4	10.9	6.3	17.7
	Educational institutions	%	13.3	17.2	12.5	13.9	13.3	14.9	9.7	14.6	12.9	14.2	12.5	12.8
	Clubs and Community Groups	%	8.9	7.0	4.4	11.7	9.9	5.4	10.7	5.5	12.9	10.0	9.7	7.3
	Within peer groups	%	16.4	16.0	12.3	19.3	19.8	14.4	14.9	22.4	15.1	15.3	14.4	16.0
	Sports and Activities	%	15.6	7.3	20.3	13.7	18.0	18.1	14.9	16.1	15.6	13.9	15.5	16.5
	Volunteerism and activism	%	10.5	12.4	7.7	12.2	5.0	9.0	13.0	10.8	12.4	10.8	13.5	7.3
	Other (specify below)	%	2.3	6.2	2.2	2.0	0.0	1.8	2.9	2.1	1.8	1.5	4.8	1.6
	Unsure	%	2.3	1.0	2.7	2.3	2.0	2.5	2.3	0.9	3.8	2.7	1.6	2.4
	I have had no opportunities to become a leader	%	3.8	2.5	4.0	2.0	5.3	5.6	7.3	5.4	1.9	3.5	3.7	4.3

Nanos conducted an online survey of 1,065 Canadian boys, 14 to 24 years of age, between September 15th to 24th, 2019.



Where do you feel that you had/have opportunities to become a leader? Please rank the following where 1 is the place where you had the best opportunities to become a leader, 2 the second best place to become a leader and so on.

							Region					Age		
			Canada 2019-09	Atlantic	Quebec	Ontario	Manitoba/Saskatchewan	Alberta	British Columbia/North	14 to 15 years old	16 to 17 years old	18 to 19 years old	20 to 21 years old	22 to 24 years old
Question - Rank 3	Total	Unwgt N	818	69	156	232	78	136	147	108	157	169	154	230
		Wgt N	759	43	151	303	57	96	110	127	131	136	142	222
	Family	%	14.1	12.9	14.2	11.7	17.5	16.5	17.1	16.5	14.0	11.1	15.6	13.7
	In a workplace	%	13.0	8.2	17.2	14.4	10.6	10.4	8.7	13.3	10.9	10.3	17.1	13.0
	Educational institutions	%	12.9	18.4	15.0	11.1	17.5	13.6	9.9	13.9	14.7	15.8	5.8	14.0
	Clubs and Community Groups	%	11.8	11.3	7.8	12.0	11.7	14.7	14.2	10.3	9.8	15.3	12.0	11.4
	Within peer groups	%	15.1	16.3	13.6	13.9	18.7	16.0	17.4	14.4	19.3	13.3	14.5	14.6
	Sports and Activities	%	11.9	14.6	12.2	11.2	4.5	13.5	14.9	7.0	17.8	14.9	12.0	9.4
	Volunteerism and activism	%	12.8	14.7	11.5	16.1	10.9	7.9	9.7	17.8	8.8	13.3	13.5	11.5
	Other (specify below)	%	3.0	2.1	4.3	3.2	3.3	1.7	1.8	1.0	2.5	2.1	5.9	3.1
	Unsure	%	2.2	0.7	1.8	1.8	0.8	2.8	4.7	1.6	1.8	1.1	1.5	4.0
	I have had no opportunities to become a leader	%	3.2	0.8	2.3	4.6	4.4	2.8	1.6	4.2	0.4	3.0	2.1	5.3



Where do you feel that you had/have opportunities to become a leader? Please rank the following where 1 is the place where you had the best opportunities to become a leader, 2 the second best place to become a leader and so on.

		-					Region					Age		
			Canada 2019-09	Atlantic	Quebec	Ontario	Manitoba/Saskatchewan	Alberta	British Columbia/North	14 to 15 years old	16 to 17 years old	18 to 19 years old	20 to 21 years old	22 to 24 years old
Question - Rank 4	Total	Unwgt N	707	60	125	211	69	119	123	96	137	148	131	195
		Wgt N	663	38	121	276	51	84	92	111	117	119	123	192
	Family	%	13.9	14.3	14.0	12.6	17.2	18.6	11.5	15.2	15.5	13.8	13.5	12.7
	In a workplace	%	14.1	14.3	16.7	13.0	8.6	11.5	19.0	14.7	12.7	14.2	15.9	13.2
	Educational institutions	%	12.4	12.3	13.6	10.6	12.6	16.8	12.4	11.1	14.7	10.2	13.2	12.7
	Clubs and Community Groups	%	13.4	14.7	13.3	13.3	14.7	11.2	14.7	19.7	11.2	12.5	9.3	14.4
	Within peer groups	%	14.8	8.0	9.7	18.0	14.8	17.9	12.3	9.4	19.2	12.3	10.6	19.5
	Sports and Activities	%	13.4	16.0	11.3	13.4	16.3	15.1	12.1	11.3	11.6	16.2	17.8	11.4
	Volunteerism and activism	%	11.0	9.2	9.6	13.7	9.3	6.7	10.8	15.2	10.4	11.9	10.9	8.5
	Other (specify below)	%	1.3	3.2	0.6	1.5	3.2	1.5	0.0	0.0	0.0	2.0	1.0	2.7
	Unsure	%	2.2	5.2	4.0	1.6	1.2	0.8	2.4	0.0	2.9	1.4	3.9	2.5
	I have had no opportunities to become a leader	%	3.3	2.6	7.2	2.3	2.3	0.0	4.7	3.3	1.8	5.5	3.7	2.4

Nanos conducted an online survey of 1,065 Canadian boys, 14 to 24 years of age, between September 15th to 24th, 2019.



Where do you feel that you had/have opportunities to become a leader? Please rank the following where 1 is the place where you had the best opportunities to become a leader, 2 the second best place to become a leader and so on.

		-					Region					Age		
			Canada 2019-09	Atlantic	Quebec	Ontario	Manitoba/Saskatchewan	Alberta	British Columbia/North	14 to 15 years old	16 to 17 years old	18 to 19 years old	20 to 21 years old	22 to 24 years old
Question - Rank 5	Total	Unwgt N	591	49	100	179	59	106	98	76	120	123	108	164
		Wgt N	557	32	96	234	45	76	74	89	104	100	100	164
	Family	%	12.5	15.5	12.7	13.8	12.1	10.4	9.2	15.0	12.5	9.1	12.4	13.2
	In a workplace	%	13.2	9.3	10.8	14.0	14.2	12.9	15.1	11.8	8.1	16.5	13.2	15.1
	Educational institutions	%	13.6	23.0	14.1	14.3	8.0	12.0	11.5	16.8	9.9	15.8	12.8	13.2
	Clubs and Community Groups	%	13.7	18.1	15.6	11.7	10.4	19.1	12.4	15.4	17.3	11.2	12.3	13.0
	Within peer groups	%	11.0	7.2	11.5	9.2	7.4	11.9	19.0	9.0	14.7	12.2	11.5	8.6
	Sports and Activities	%	12.6	6.3	11.4	16.6	12.4	9.1	7.8	11.3	16.3	12.7	8.2	13.5
	Volunteerism and activism	%	13.8	10.1	14.3	10.1	27.7	17.2	14.7	12.4	14.4	14.9	13.7	13.7
	Other (specify below)	%	2.2	0.0	2.3	2.0	0.0	1.9	5.5	3.5	1.5	2.2	2.8	1.6
	Unsure	%	3.4	0.3	4.4	3.6	3.3	4.3	2.0	1.7	1.2	2.7	5.1	5.2
	I have had no opportunities to become a leader	%	4.0	10.2	2.9	4.8	4.5	1.2	2.8	3.0	4.0	2.6	8.0	3.0

Nanos conducted an online survey of 1,065 Canadian boys, 14 to 24 years of age, between September 15th to 24th, 2019.



Where do you feel that you had/have opportunities to become a leader? Please rank the following where 1 is the place where you had the best opportunities to become a leader, 2 the second best place to become a leader and so on.

		-					Region					Age		
			Canada 2019-09	Atlantic	Quebec	Ontario	Manitoba/Saskatchewan	Alberta	British Columbia/North	14 to 15 years old	16 to 17 years old	18 to 19 years old	20 to 21 years old	22 to 24 years old
Question - Rank 6	Total	Unwgt N	498	43	82	151	47	87	88	59	99	102	93	145
		Wgt N	470	30	79	198	35	61	67	70	85	83	88	145
	Family	%	11.9	10.2	11.0	13.9	7.3	7.7	14.0	16.1	11.4	13.8	7.8	11.6
	In a workplace	%	12.8	2.0	14.7	13.9	8.7	18.2	9.0	13.4	15.2	15.6	13.2	9.1
	Educational institutions	%	11.5	14.4	8.7	11.4	17.7	11.3	10.4	13.1	14.9	5.9	13.1	10.8
	Clubs and Community Groups	%	18.3	25.0	16.9	19.9	12.5	17.3	16.7	16.7	17.3	18.3	21.7	17.7
	Within peer groups	%	11.7	15.3	16.9	8.3	14.1	11.9	12.3	11.1	5.6	18.5	13.6	10.4
	Sports and Activities	%	11.6	4.7	8.2	12.2	21.7	12.8	10.4	7.6	8.5	6.9	13.5	16.8
	Volunteerism and activism	%	13.2	16.0	5.3	14.9	16.3	14.7	13.4	15.6	18.2	12.2	4.1	15.2
	Other (specify below)	%	2.0	2.0	3.8	1.3	0.0	1.6	3.3	1.8	2.5	0.8	1.7	2.7
	Unsure	%	2.9	8.6	5.9	1.4	0.0	0.0	5.4	2.8	3.7	0.9	6.0	1.6
	I have had no opportunities to become a leader	%	4.2	2.0	8.5	2.8	1.8	4.5	5.3	1.8	2.8	7.1	5.3	3.9

Nanos conducted an online survey of 1,065 Canadian boys, 14 to 24 years of age, between September 15th to 24th, 2019.

www.nanos.co



Where do you feel that you had/have opportunities to become a leader? Please rank the following where 1 is the place where you had the best opportunities to become a leader, 2 the second best place to become a leader and so on.

							Region					Age		
			Canada 2019-09	Atlantic	Quebec	Ontario	Manitoba/Saskatchewan	Alberta	British Columbia/North	14 to 15 years old	16 to 17 years old	18 to 19 years old	20 to 21 years old	22 to 24 years old
Question - Rank 7	Total	Unwgt N	416	36	63	131	42	73	71	48	77	86	82	123
		Wgt N	394	25	60	172	32	51	53	55	68	70	77	124
	Family	%	12.9	11.9	11.9	14.7	8.3	15.9	8.9	13.9	19.7	12.8	11.0	10.1
	In a workplace	%	16.4	23.3	9.1	18.5	17.7	11.1	19.2	18.3	24.9	14.7	15.5	12.5
	Educational institutions	%	13.2	7.4	10.3	16.6	9.2	12.6	11.2	13.7	3.8	17.5	17.2	13.2
	Clubs and Community Groups	%	9.6	5.2	4.4	7.5	19.8	14.1	13.8	10.5	9.0	7.0	5.7	13.5
	Within peer groups	%	6.6	7.7	8.5	9.0	0.0	5.2	1.3	4.7	5.2	7.4	7.1	7.3
	Sports and Activities	%	11.1	12.2	16.2	10.5	6.6	10.3	10.3	15.0	6.1	16.1	6.4	12.2
	Volunteerism and activism	%	16.5	17.7	23.9	13.1	15.9	21.7	13.6	7.1	20.8	16.7	18.0	17.1
	Other (specify below)	%	4.4	3.5	6.3	3.9	8.1	3.8	2.3	7.2	2.3	2.0	5.5	4.9
	Unsure	%	3.7	8.6	8.2	1.5	7.5	0.0	4.6	4.1	4.3	2.3	6.0	2.5
	I have had no opportunities to become a leader	%	5.6	2.4	1.3	4.7	6.9	5.3	14.8	5.5	4.0	3.6	7.5	6.6



Where do you feel that you had/have opportunities to become a leader? Please rank the following where 1 is the place where you had the best opportunities to become a leader, 2 the second best place to become a leader and so on.

		-					Region					Age		
			Canada 2019-09	Atlantic	Quebec	Ontario	Manitoba/Saskatchewan	Alberta	British Columbia/North	14 to 15 years old	16 to 17 years old	18 to 19 years old	20 to 21 years old	22 to 24 years old
Question - Rank 8	Total	Unwgt N	244	19	46	69	27	36	47	31	45	47	54	67
		Wgt N	226	13	44	90	19	26	34	33	40	39	50	65
	Family	%	6.4		4.3	8.3		10.6	6.6	11.8	2.6	12.4	4.4	3.9
	In a workplace	%	7.2		6.3	8.0		11.4	4.6	3.4	9.7	10.5	5.3	7.1
	Educational institutions	%	8.2		10.6	4.7		8.3	16.5	0.9	8.4	7.1	8.7	12.1
	Clubs and Community Groups	%	9.4		10.0	7.2		15.5	10.3	4.2	12.3	8.1	17.7	4.8
	Within peer groups	%	8.2		17.8	2.7		4.3	7.2	7.9	0.0	6.2	8.2	14.4
	Sports and Activities	%	10.8		10.6	9.1		9.1	8.6	18.1	8.9	13.5	8.3	8.4
	Volunteerism and activism	%	8.5		4.1	11.2		3.9	12.1	4.1	6.7	1.8	14.0	11.6
	Other (specify below)	%	11.7		6.4	15.1		6.0	9.9	18.1	6.0	21.4	5.4	11.0
	Unsure	%	11.1		16.6	8.8		11.3	12.0	7.4	14.1	10.0	9.3	13.4
	I have had no opportunities to become a leader	%	18.5		13.2	24.8		19.5	12.1	24.1	31.4	9.0	18.7	13.2

Nanos conducted an online survey of 1,065 Canadian boys, 14 to 24 years of age, between September 15th to 24th, 2019.



Where do you feel that you had/have opportunities to become a leader? Please rank the following where 1 is the place where you had the best opportunities to become a leader, 2 the second best place to become a leader and so on.

		-					Region					Age		
			Canada 2019-09	Atlantic	Quebec	Ontario	Manitoba/Saskatchewan	Alberta	British Columbia/North	14 to 15 years old	16 to 17 years old	18 to 19 years old	20 to 21 years old	22 to 24 years old
Question - Rank 9	Total	Unwgt N	209	17	41	60	22	29	40	29	38	39	47	56
		Wgt N	193	11	39	79	16	21	28	31	33	32	41	56
	Family	%	5.1		6.7	1.8			5.6		0.0	4.7	10.0	7.6
	In a workplace	%	4.5		9.6	1.6			0.0		6.8	0.0	6.7	5.0
	Educational institutions	%	4.1		2.2	1.7			10.8		0.0	0.0	6.8	5.1
	Clubs and Community Groups	%	9.0		11.4	7.4			13.3		5.2	9.6	6.4	13.9
	Within peer groups	%	8.1		11.0	8.6			10.4		0.0	7.9	9.2	10.2
	Sports and Activities	%	5.8		2.0	10.4			4.9		3.5	6.1	8.5	7.7
	Volunteerism and activism	%	12.2		15.4	15.0			9.5		20.5	11.3	10.4	13.8
	Other (specify below)	%	9.6		5.9	10.8			5.0		15.5	15.6	8.8	1.6
	Unsure	%	24.2		12.9	32.9			23.6		23.6	29.1	20.6	21.6
	I have had no opportunities to become a leader	%	17.3		23.0	9.6			17.0		25.0	15.7	12.7	13.5

Nanos conducted an online survey of 1,065 Canadian boys, 14 to 24 years of age, between September 15th to 24th, 2019.



Where do you feel that you had/have opportunities to become a leader? Please rank the following where 1 is the place where you had the best opportunities to become a leader, 2 the second best place to become a leader and so on.

	-					Region					Age		
		Canada 2019-09	Atlantic	Quebec	Ontario	Manitoba/Saskatchewan	Alberta	British Columbia/North	14 to 15 years old	16 to 17 years old	18 to 19 years old	20 to 21 years old	22 to 24 years old
Total	Unwgt N	145	13	26	43	18	20	25	21	31	28	26	39
	Wgt N	133	7	25	56	13	14	18	22	27	22	22	39
Family	%	8.2			2.8					7.8	6.2	11.5	12.3
In a workplace	%	6.6			10.3					5.9	3.4	9.8	7.6
Educational institutions	%	6.5			12.2					10.6	0.0	7.0	4.0
Clubs and Community Groups	%	9.7			11.3					7.9	6.7	13.9	6.6
Within peer groups	%	4.9			2.4					0.0	3.4	11.2	2.2
Sports and Activities	%	1.8			0.0					1.7	0.0	4.0	2.6
Volunteerism and activism	%	4.6			5.0					0.0	0.0	9.1	7.3
Other (specify below)	%	21.6			21.5					40.4	15.7	11.7	27.1
Unsure	%	20.9			16.9					11.7	36.2	7.3	16.7
l have had no opportunities to become a leader	%	15.3			17.5					14.1	28.3	14.6	13.6
	Family In a workplace Educational institutions Clubs and Community Groups Within peer groups Sports and Activities Volunteerism and activism Other (specify below) Unsure I have had no opportunities to	N Wgt N Family % In a workplace % Educational institutions % Clubs and Community Groups % Within peer groups % Sports and Activities % Volunteerism and activism % Other (specify below) % Unsure % I have had no opportunities to %	2019-09TotalUnwgt N145 NWgt N133Family%8.2In a workplace%6.6Educational institutions%6.5Clubs and Community Groups%9.7Within peer groups%4.9Sports and Activities%1.8Volunteerism and activism%21.6Unsure%20.9I have had no opportunities to%15.3	2019-09AtlanticTotalUnwgt N14513NWgt N1337Family%8.2In a workplace%6.6Educational institutions%6.5Clubs and Community Groups%9.7Within peer groups%4.9Sports and Activities%1.8Volunteerism and activism%21.6Unsure%20.9I have had no opportunities to%15.3	Z019-09AtlanticQuebecTotalUnwgt N1451326NWgt N133725Family%8.211313In a workplace%6.611Educational institutions%6.511Clubs and Community Groups%4.911Within peer groups%4.611Volunteerism and activism%21.611Unsure%20.9111I have had no opportunities to%15.311	Z019-09AtlanticQuebecOntarioTotalUnwgt N145132643Wgt N13372556Family%8.22.8In a workplace%6.610.3Educational institutions%6.512.2Clubs and Community Groups%9.711.3Within peer groups%4.92.4Sports and Activities%1.80.0Volunteerism and activism%21.65.0Other (specify below)%20.916.9I have had no opportunities to%15.317.5	Canada 2019-09Atlantic QuebecOntarioManitoba/SaskatchewanTotalUnwgt N14513264318Wgt N1337255613Family%8.22.810.3In a workplace%6.610.3Educational institutions%6.512.2Clubs and Community Groups%9.711.3Within peer groups%4.92.4Sports and Activities%1.80.0Volunteerism and activism%21.65.0Other (specify below)%20.916.9I have had no opportunities to%15.317.5	$\begin{tabular}{ c c c c c } \hline Canada \\ 2019-09 & Atlantic Quebec Ontario Manitoba/Saskatchewan Alberta \\ \hline 2019-09 & Atlantic Quebec Ontario Manitoba/Saskatchewan Alberta \\ \hline Total & Unwgt N & 145 & 13 & 26 & 43 & 18 & 20 \\ \hline Wgt N & 133 & 7 & 25 & 56 & 13 & 14 \\ \hline Family & % & 8.2 & & & & & & & \\ In a workplace & % & 6.6 & & & & & & & & \\ In a workplace & % & 6.6 & & & & & & & & & \\ In a workplace & % & 6.6 & & & & & & & & & \\ In a workplace & % & 6.6 & & & & & & & & & \\ In a workplace & % & 6.6 & & & & & & & & & \\ In a workplace & % & 6.6 & & & & & & & & & \\ In a workplace & % & 6.6 & & & & & & & & & & \\ In a workplace & % & 6.6 & & & & & & & & & & & \\ In a workplace & % & 6.6 & & & & & & & & & & & & & & & & &$	Canada 2019-09Atlantic< QuebeQuebeOntarioManitoba/SaskatchewanAlbertaBritish Columbia/NorthTotalUnwgt 	Canada 2019-09Atlantic QuebecQuebecOntarioManitoba/SaskatchewanAlbertaBirtish Columbia/North 14 to 15 years oldTotalUnwgt N Wgt N14513264318202521Manitoba/Saskatchewan14182225212122Family%8.22.55613141822Family%6.610.312.210.312.211.3141822Educational institutions%6.512.211.314182414.114.1Outser groups%4.92.413.31414.114.114.1Volunteerism and activism%21.621.550.016.916.9I have had no opportunities to%15.315.317.517.517.5	Canada 2019-09 Atlantic 2019-09 Quebec Atlantic Ontario Manitoba/Saskatchewan Alberta British Columbia/North 14 to 15 years old 16 to 17 years old Total Unwit Wig N 145 13 26 43 18 20 25 21 31 Manitoba/Saskatchewan Manitoba/Saskatchewan 14 18 22 27 Family % 8.2	Canada 2019-09 Atlantic Atlantic Quebec Quebec Ontario Mantoba/Saskatchewan Alberta British Columbia/North 14 to 15 years old 16 to 17 years old 18 to 19 years old Total Unwgt Wgt N 145 13 26 43 18 20 25 21 31 28 Mgt N 133 7 25 56 13 14 18 22 27 22 Family % 8.2 2.8 7.8 6.2 In a workplace % 6.6 10.3 12.2 10.6 0.0 Clubs and Community Groups % 6.5 11.3 1.4 1.4 1.4 1.7 0.0 3.4 Sports and Activities % 1.8 5.0 1.7 0.0 0.0 Unsure % 20.9 16.9 11.7 36.2 </td <td>International constraints Atlantic course Outsing course Alberta columbia/North Bittish columbia/North 14 to 15 years old 16 to 17 years old 18 to 19 years old <th< td=""></th<></td>	International constraints Atlantic course Outsing course Alberta columbia/North Bittish columbia/North 14 to 15 years old 16 to 17 years old 18 to 19 years old years old <th< td=""></th<>

Nanos conducted an online survey of 1,065 Canadian boys, 14 to 24 years of age, between September 15th to 24th, 2019.



		_					Region					Age		
		_	Canada 2019-09	Atlantic	Quebec	Ontario	Manitoba/Saskatchewan	Alberta	British Columbia/North	14 to 15 years old	16 to 17 years old	18 to 19 years old	20 to 21 years old	22 to 24 years old
Question - Do you regularly, occasionally	Total	Unwgt N	1065	98	226	304	98	166	173	141	202	220	203	299
or never doubt that you have what it takes		Wgt N	1000	62	220	399	72	118	129	164	172	178	192	294
to be a good leader?	Regularly	%	20.6	11.7	25.3	22.0	22.0	17.5	14.6	19.5	20.2	19.4	25.8	18.8
	Occasionally	%	55.7	56.1	45.7	56.8	51.3	63.0	65.0	56.5	50.2	54.6	55.4	59.3
	Never	%	17.7	26.1	21.2	15.7	19.6	14.6	15.3	16.0	22.4	19.4	15.8	16.0
	Unsure	%	6.1	6.1	7.8	5.6	7.1	5.0	5.1	8.0	7.3	6.6	3.1	5.9



							Region					Age		
			Canada 2019-09	Atlantic	Quebec	Ontario	Manitoba/Saskatchewan	Alberta	British Columbia/North	14 to 15 years old	16 to 17 years old	18 to 19 years old	20 to 21 years old	22 to 24 years old
Question - What tools do you think	Total	Unwgt N	3036	286	547	908	315	488	492	381	549	648	602	856
you need to		Wgt N	2831	182	530	1186	218	353	362	442	453	525	575	836
achieve your leadership goals?	[Education]	%	22.7	24.6	23.0	21.7	25.0	24.1	22.0	24.3	25.4	21.1	23.0	21.2
(choose all that	[A mentor]	%	14.4	14.3	12.9	14.3	15.8	14.3	15.8	10.2	13.2	14.3	12.2	18.7
apply)	[Family support]	%	17.8	17.3	19.3	17.9	15.2	17.4	17.6	18.2	18.5	19.0	17.7	16.6
	[Community support]	%	14.4	16.4	12.7	15.7	12.5	13.0	14.0	17.4	14.2	15.0	14.4	12.5
	[Access to leadership courses]	%	8.8	10.2	7.0	9.2	9.3	8.7	9.4	6.7	9.8	8.8	9.0	9.2
	[Gender equality]	%	8.2	5.1	9.3	7.8	6.6	9.1	9.6	9.9	6.8	8.4	8.9	7.3
	[Money]	%	11.5	9.8	11.8	11.5	14.9	11.5	9.8	9.4	7.6	11.4	13.7	13.4
	[Unsure]	%	2.2	2.3	4.0	1.9	0.8	2.0	1.7	3.9	4.6	1.9	1.1	1.1

							Region					Age		
			Canada 2019-09	Atlantic	Quebec	Ontario	Manitoba/Saskatchewan	Alberta	British Columbia/North	14 to 15 years old	16 to 17 years old	18 to 19 years old	20 to 21 years old	22 to 24 years old
Question - Do you have access to all	Total	Unwgt N	2912	257	562	880	242	487	484	416	577	611	525	783
the tools you need		Wgt N	2752	169	551	1136	181	356	359	488	482	514	498	770
to achieve your eadership goals?	[Education]	%	21.3	20.1	22.1	21.0	25.5	21.6	19.4	22.3	21.6	20.8	21.6	20.8
choose all the tools	[A mentor]	%	9.4	9.0	8.1	9.1	8.2	11.1	11.2	8.2	9.2	9.6	8.0	11.0
ou currently have	[Family support]	%	20.6	20.3	22.2	19.8	21.8	18.2	22.5	18.4	21.8	20.4	22.0	20.5
access to)	[Community support]	%	11.6	12.6	11.6	12.2	11.7	11.5	9.2	13.0	10.1	13.1	10.9	11.1
	[Access to leadership courses]	%	7.4	8.8	6.3	7.5	4.7	8.4	8.3	7.2	8.2	5.7	7.8	7.8
	[Gender equality]	%	8.8	8.8	8.8	9.3	9.5	6.4	9.3	8.9	7.9	8.0	9.8	9.2
	[Money]	%	7.8	6.4	6.7	8.5	6.6	8.3	7.8	7.7	6.0	8.1	8.8	8.0
[]	[I have the tools I need]	%	9.0	9.9	8.9	8.7	7.3	11.2	8.4	11.2	10.4	9.9	7.0	7.4
	[Unsure]	%	4.1	4.1	5.3	3.8	4.7	3.3	3.8	3.0	4.8	4.4	4.1	4.2

Nanos conducted an online survey of 1,065 Canadian boys, 14 to 24 years of age, between September 15th to 24th, 2019.

www.nanos.co



							Region					Age		
			Canada 2019-09	Atlantic	Quebec	Ontario	Manitoba/Saskatchewan	Alberta	British Columbia/North	14 to 15 years old	16 to 17 years old	18 to 19 years old	20 to 21 years old	22 to 24 years old
Question - Please reflect	Total	Unwgt N	1053	98	219	303	96	165	172	140	200	218	200	295
for a moment on those in		Wgt N	990	62	213	398	71	118	128	163	171	176	190	290
your immediate circle, excluding family who are		Mean	4.0	4.9	4.6	3.9	4.0	2.9	4.1	4.5	4.7	5.5	3.5	2.8
in a position of		Median	3.0	3.0	3.0	3.0	3.0	2.0	3.0	3.0	4.0	3.0	3.0	2.0
power. This means a person who has authority	0	%	3.5	5.9	3.6	3.0	0.7	5.5	3.9	0.8	1.4	3.0	5.8	5.3
or influence in your life	1	%	7.8	10.1	7.0	7.7	8.4	8.8	6.9	4.7	7.5	6.2	10.4	8.8
(for example: teachers, coaches, and bosses). How	2	%	13.0	11.5	9.9	13.3	9.6	16.0	17.0	14.4	9.0	9.4	11.1	17.9
many of those are	3	%	9.7	6.3	5.0	11.9	14.2	12.4	7.5	7.6	6.2	12.5	8.3	12.2
women? [Open]	4	%	5.9	10.7	2.7	5.3	9.4	7.3	7.6	8.3	7.1	8.7	3.6	3.6
	5	%	6.0	1.5	5.8	7.3	8.9	3.0	5.4	6.3	7.1	7.1	8.4	2.8
	6	%	1.8	4.3	1.1	2.1	1.3	0.8	1.9	1.1	3.0	3.2	0.7	1.3
	7	%	1.3	5.5	0.4	1.5	0.0	1.4	0.7	0.2	1.8	2.2	0.0	1.8
	8	%	1.1	0.9	1.3	0.6	0.8	1.3	2.1	0.8	3.3	1.5	0.5	0.0
	9	%	0.4	0.0	0.4	0.3	0.9	0.0	0.5	0.0	0.0	0.4	1.5	0.0
	10	%	2.7	1.1	4.4	2.7	4.0	0.4	2.0	0.7	2.9	5.3	4.7	0.8
	11	%	0.1	1.0	0.0	0.0	0.0	0.0	0.0	0.0	0.0	0.0	0.0	0.2
	12	%	0.8	1.1	0.9	1.4	0.0	0.0	0.0	1.7	1.7	0.0	0.0	0.9
	13	%	0.3	3.6	0.0	0.0	1.3	0.0	0.0	0.0	1.3	0.0	0.5	0.0
	15	%	0.3	1.9	0.4	0.0	0.0	0.6	0.0	0.0	0.2	0.5	0.4	0.3
	16	%	0.1	0.0	0.0	0.0	0.7	0.0	0.0	0.0	0.3	0.0	0.0	0.0
	18	%	0.2	0.0	0.0	0.3	0.0	0.5	0.0	0.8	0.0	0.3	0.0	0.0
	29	%	0.1	0.0	0.0	0.0	0.0	0.0	0.6	0.0	0.4	0.0	0.0	0.0
	30	%	0.1	1.4	0.0	0.0	0.0	0.0	0.0	0.5	0.0	0.0	0.0	0.0
	34	%	0.1	0.0	0.6	0.0	0.0	0.0	0.0	0.7	0.0	0.0	0.0	0.0
	50	%	0.1	0.0	0.4	0.0	0.0	0.0	0.0	0.0	0.0	0.4	0.0	0.0
	69	%	0.2	0.0	0.0	0.3	0.0	0.0	0.5	0.0	0.0	1.0	0.0	0.0
	Unsure	%	44.7	33.4	56.2	42.3	39.8	42.2	43.5	51.3	46.8	38.2	44.1	44.0

Nanos conducted an online survey of 1,065 Canadian boys, 14 to 24 years of age, between September 15th to 24th, 2019.

www.nanos.co



							Region					Age		
			Canada 2019-09	Atlantic	Quebec	Ontario	Manitoba/Saskatchewan	Alberta	British Columbia/North	14 to 15 years old	16 to 17 years old	18 to 19 years old	20 to 21 years old	22 to 24 years old
Question -	Total	Unwgt N	1034	95	222	297	96	159	165	137	193	211	200	293
How many of these are		Wgt N	974	60	216	390	71	114	123	160	166	171	189	288
men?		Mean	4.8	5.0	5.8	4.7	4.8	4.3	4.4	4.2	5.5	5.4	5.0	4.4
[Open]		Median	3.0	3.0	3.0	3.0	4.0	3.0	3.0	3.0	4.0	3.0	3.0	2.0
	0	%	3.1	4.8	2.7	3.5	3.5	3.2	1.7	0.0	0.4	4.4	3.4	5.5
	1	%	7.7	9.3	7.7	7.8	2.4	7.3	9.8	2.8	3.4	6.8	11.3	11.1
	2	%	11.2	13.4	10.0	11.6	12.9	9.4	11.7	8.7	8.4	14.2	11.5	12.3
	3	%	8.2	6.6	6.0	7.6	11.1	12.6	9.0	13.0	7.2	7.5	6.5	7.6
	4	%	5.5	5.2	1.0	7.9	6.1	2.6	8.3	6.3	8.7	3.6	4.5	5.1
	5	%	6.4	7.5	4.1	7.4	8.9	7.1	4.5	7.9	5.4	9.1	7.2	3.9
	6	%	2.3	1.8	2.2	2.3	3.2	2.6	2.5	3.9	3.4	1.9	1.0	2.1
	7	%	1.4	0.0	0.8	2.0	2.7	1.1	1.2	0.0	1.7	3.1	1.2	1.3
	8	%	1.7	1.7	1.3	2.0	2.1	2.2	0.9	2.0	2.3	1.7	1.4	1.4
	9	%	0.9	0.0	1.8	0.6	1.8	0.8	0.4	0.9	1.3	0.7	1.3	0.6
	10	%	1.6	1.5	2.2	1.8	0.8	1.7	0.6	2.4	0.0	2.2	1.8	1.6
	11	%	0.1	0.0	0.0	0.0	0.0	0.8	0.0	0.0	0.6	0.0	0.0	0.0
	12	%	1.1	1.0	1.3	1.0	0.7	0.6	1.6	0.0	2.6	0.5	1.5	0.8
	13	%	0.4	3.7	0.0	0.3	0.0	0.6	0.0	0.8	1.3	0.0	0.0	0.3
	14	%	0.3	0.0	0.7	0.0	0.6	0.0	0.4	0.0	0.5	0.9	0.0	0.0
	15	%	0.7	1.2	0.9	0.3	1.6	1.4	0.6	0.0	1.3	2.4	0.0	0.3
	18	%	0.2	0.0	0.4	0.4	0.0	0.0	0.0	0.0	0.0	0.4	0.0	0.5
	20	%	0.7	3.8	0.4	0.6	0.0	0.4	0.6	0.0	1.0	2.6	0.0	0.2
	21	%	0.0	0.0	0.0	0.0	0.0	0.4	0.0	0.0	0.3	0.0	0.0	0.0
	26	%	0.1	0.0	0.0	0.0	1.3	0.0	0.0	0.0	0.0	0.0	0.5	0.0
	69	%	0.1	0.0	0.0	0.0	0.0	0.0	0.6	0.0	0.0	0.4	0.0	0.0
	Unsure	%	45.8	38.5	55.9	42.5	40.3	45.2	45.8	51.3	50.2	37.4	46.2	44.9
	100	%	0.2	0.0	0.0	0.4	0.0	0.0	0.0	0.0	0.0	0.0	0.0	0.6
	150	%	0.1	0.0	0.4	0.0	0.0	0.0	0.0	0.0	0.0	0.0	0.5	0.0





							Region					Age		
		_	Canada 2019-09	Atlantic	Quebec	Ontario	Manitoba/Saskatchewan	Alberta	British Columbia/North	14 to 15 years old	16 to 17 years old	18 to 19 years old	20 to 21 years old	22 to 24 years old
Question - Do you have a mentor(s)? (Examples	Total	Unwgt N	1065	98	226	304	98	166	173	141	202	220	203	299
of mentors can be people you consider leaders who have		Wgt N	1000	62	220	399	72	118	129	164	172	178	192	294
provided guidance, leadership, advice, inspiration, counselling,	Yes	%	46.0	47.4	40.4	46.2	50.8	56.2	42.6	41.9	48.2	49.2	46.7	44.7
professional insight)	No	%	44.1	45.6	48.3	43.5	44.3	33.7	47.8	45.0	38.4	38.7	48.7	47.3
	Unsure	%	9.8	7.0	11.3	10.4	4.8	10.1	9.6	13.1	13.4	12.1	4.7	7.9

	-					Region					Age		
		Canada 2019-09	Atlantic	Quebec	Ontario	Manitoba/Saskatchewan	Alberta	British Columbia/North	14 to 15 years old	16 to 17 years old	18 to 19 years old	20 to 21 years old	22 to 24 years old
Total	Unwgt N	495	45	91	141	46	95	77	61	101	104	101	128
	Wgt N	461	30	89	184	37	66	55	69	83	87	90	132
Male	%	71.1	86.1	62.5	67.7	75.7	73.9	81.4	77.8	73.1	69.9	71.7	66.6
Female	%	27.7	11.4	37.5	30.9	23.2	23.9	17.4	20.8	24.8	29.2	26.2	33.1
Other	%	1.2	2.5	0.0	1.4	1.1	2.2	1.1	1.5	2.0	0.8	2.1	0.3
	Male Female	N Wgt N Male % Female %	Z019-09 Total Unwgt N 495 N Wgt N 461 Male % 71.1 Female % 27.7	2019-09 Atlantic Total Unwgt N 495 45 Wgt N 461 30 Male % 71.1 86.1 Female % 27.7 11.4	2019-09 Atlantic Quebec Total Unwgt N 495 45 91 Wgt N 461 30 89 Male % 71.1 86.1 62.5 Female % 27.7 11.4 37.5	2019-09 Atlantic Quebec Ontario Total Unwgt N 495 45 91 141 Wgt N 461 30 89 184 Male % 71.1 86.1 62.5 67.7 Female % 27.7 11.4 37.5 30.9	Canada 2019-09 Atlantic Atlantic Quebec Quebec Ontario Manitoba/Saskatchewan Total Unwgt N 495 45 91 141 46 Wgt N 461 30 89 184 37 Male % 71.1 86.1 62.5 67.7 75.7 Female % 27.7 11.4 37.5 30.9 23.2	Canada 2019-09 Atlantic Atlantic Quebec Quebec Ontario Manitoba/Saskatchewan Alberta Total Unwgt N 495 45 91 141 46 95 Wgt N 461 30 89 184 37 66 Male % 71.1 86.1 62.5 67.7 75.7 73.9 Female % 27.7 11.4 37.5 30.9 23.2 23.9	Canada 2019-09 Atlantic 495 Quebec Quebec Ontario Manitoba/Saskatchewan Alberta British Columbia/North Total Unwgt N 495 45 91 141 46 95 77 Wgt N 461 30 89 184 37 66 55 Male % 71.1 86.1 62.5 67.7 75.7 73.9 81.4 Female % 27.7 11.4 37.5 30.9 23.2 23.9 17.4	Canada 2019-09 Atlantic Atlantic Quebec Ontario Manitoba/Saskatchewan Alberta British Columbia/North 14 to 15 years old Total Unwgt N 495 45 91 141 46 95 77 61 Wgt N 461 30 89 184 37 66 55 69 Male % 71.1 86.1 62.5 67.7 75.7 73.9 81.4 77.8 Female % 27.7 11.4 37.5 30.9 23.2 23.9 17.4 20.8	Canada 2019-09 Atlantic Atlantic Quebec Quebec Ontario Manitoba/Saskatchewan Alberta British Columbia/North 14 to 15 16 to 17 Total Unwgt N 495 45 91 141 46 95 77 61 101 Wgt N 461 30 89 184 37 66 55 69 83 Male % 71.1 86.1 62.5 67.7 75.7 73.9 81.4 77.8 73.1 Female % 27.7 11.4 37.5 30.9 23.2 23.9 17.4 20.8 24.8	Canada 2019-09 Atlantic Atlantic Quebec Quebec Ontario Manitoba/Saskatchewan Alberta British Columbia/North 14 to 15 16 to 17 18 to 19 years old years o	Canada 2019-09 Atlantic Atlantic Quebec Ontario Manitoba/Saskatchewan Alberta British Columbia/North 14 to 15 16 to 17 18 to 19 20 to 21 Total Unwgt N 495 45 91 141 46 95 77 61 101 104 101 Wgt N 461 30 89 184 37 66 55 69 83 87 90 Male % 71.1 86.1 62.5 67.7 73.9 81.4 77.8 73.1 69.9 71.7 Female % 27.7 11.4 37.5 30.9 23.2 23.9 17.4 20.8 24.8 29.2 26.2

Nanos conducted an online survey of 1,065 Canadian boys, 14 to 24 years of age, between September 15th to 24th, 2019.

www.nanos.co



Do you agree, somewhat agree, somewhat disagree or disagree with the following? [RANDOMIZE]

							Region					Age		
			Canada 2019-09	Atlantic	Quebec	Ontario	Manitoba/Saskatchewan	Alberta	British Columbia/North	14 to 15 years old	16 to 17 years old	18 to 19 years old	20 to 21 years old	22 to 24 years old
Question - I expect to be given personally	Total	Unwgt N	1065	98	226	304	98	166	173	141	202	220	203	299
challenging and interesting work early		Wgt N	1000	62	220	399	72	118	129	164	172	178	192	294
in my career/professional life	Agree	%	40.9	51.6	43.7	40.3	40.2	37.3	36.8	45.0	36.2	38.5	40.8	43.0
	Somewhat agree	%	39.1	34.0	31.1	41.4	43.7	42.6	42.6	31.3	40.7	36.8	45.7	39.6
	Somewhat disagree	%	10.2	6.4	11.4	8.9	8.2	10.4	14.9	9.7	12.2	13.4	5.7	10.2
	Disagree	%	3.0	4.6	4.6	3.0	2.4	2.0	0.5	1.6	1.7	4.9	4.9	2.0
	Unsure	%	6.8	3.4	9.2	6.4	5.5	7.7	5.2	12.4	9.1	6.4	2.8	5.2

Do you agree, somewhat agree, somewhat disagree or disagree with the following? [RANDOMIZE]

							Region					Age		
			Canada 2019-09	Atlantic	Quebec	Ontario	Manitoba/Saskatchewan	Alberta	British Columbia/North	14 to 15 years old	16 to 17 years old	18 to 19 years old	20 to 21 years old	22 to 24 years old
Question - I find women in positions of	Total	Unwgt N	1065	98	226	304	98	166	173	141	202	220	203	299
power approachable		Wgt N	1000	62	220	399	72	118	129	164	172	178	192	294
	Agree	%	37.1	55.4	28.5	37.5	39.7	43.0	35.0	38.5	35.2	36.8	40.0	35.7
	Somewhat agree	%	36.9	34.9	34.9	37.8	41.1	34.0	38.5	30.6	32.5	37.6	37.3	42.1
	Somewhat disagree	%	12.2	8.7	16.1	11.3	12.0	10.1	12.5	10.0	15.3	13.7	12.2	10.9
	Disagree	%	6.1	0.0	8.0	6.2	5.8	4.6	7.0	6.1	6.1	4.3	5.2	7.7
	Unsure	%	7.7	1.0	12.5	7.3	1.4	8.2	7.1	14.9	10.9	7.5	5.3	3.6

|--|



Do you agree, somewhat agree, somewhat disagree or disagree with the following? [RANDOMIZE]

							Region					Age		
			Canada 2019-09	Atlantic	Quebec	Ontario	Manitoba/Saskatchewan	Alberta	British Columbia/North	14 to 15 years old	16 to 17 years old	18 to 19 years old	20 to 21 years old	22 to 24 years old
Question - I find men in positions of power	Total	Unwgt N	1065	98	226	304	98	166	173	141	202	220	203	299
approachable		Wgt N	1000	62	220	399	72	118	129	164	172	178	192	294
	Agree	%	31.4	44.2	24.7	34.3	38.2	27.8	27.7	35.1	31.0	31.5	28.1	31.8
	Somewhat agree	%	40.3	37.2	35.8	39.8	45.2	47.2	42.4	32.7	39.0	39.3	42.7	44.4
	Somewhat disagree	%	16.7	11.0	23.4	15.7	9.6	15.4	16.1	17.1	15.1	18.3	20.5	13.9
	Disagree	%	4.4	7.0	6.3	2.4	5.3	3.3	6.8	2.5	4.6	3.8	4.0	6.1
	Unsure	%	7.1	0.5	9.9	7.8	1.6	6.4	7.1	12.5	10.3	7.0	4.7	3.8

							Region					Age		
			Canada 2019-09	Atlantic	Quebec	Ontario	Manitoba/Saskatchewan	Alberta	British Columbia/North	14 to 15 years old	16 to 17 years old	18 to 19 years old	20 to 21 years old	22 to 24 years old
Question - Think of a CEO, did you picture:	Total	Unwgt N	1065	98	226	304	98	166	173	141	202	220	203	299
		Wgt N	1000	62	220	399	72	118	129	164	172	178	192	294
	A Man	%	48.9	35.6	48.5	50.0	54.3	48.0	50.3	51.2	48.7	51.5	49.6	45.6
	A Woman	%	8.3	9.5	8.3	8.9	8.9	6.4	7.5	8.0	8.6	6.0	8.7	9.5
	l wouldn't assume either	%	38.3	54.3	34.4	37.8	35.6	38.7	39.6	32.1	38.4	37.2	39.1	41.7
	Unsure	%	4.6	0.6	8.8	3.4	1.2	6.9	2.6	8.7	4.3	5.3	2.7	3.1

Nanos conducted an online survey of 1,065 Canadian boys, 14 to 24 years of age, between September 15th to 24th, 2019.

www.nanos.co



		_					Region					Age		
			Canada 2019-09	Atlantic	Quebec	Ontario	Manitoba/Saskatchewan	Alberta	British Columbia/North	14 to 15 years old	16 to 17 years old	18 to 19 years old	20 to 21 years old	22 to 24 years old
Question - Do you talk about your leadership	Total	Unwgt N	1065	98	226	304	98	166	173	141	202	220	203	299
aspirations with your family or other trusted		Wgt N	1000	62	220	399	72	118	129	164	172	178	192	294
adults regularly, occasionally or never?	Regularly	%	16.4	16.7	17.3	17.5	10.4	14.8	16.5	17.5	14.1	17.1	17.5	16.1
	Occasionally	%	44.4	40.8	43.7	40.4	61.1	48.0	47.2	36.0	37.4	43.3	44.7	53.7
	Never	%	32.0	32.0	31.5	34.1	27.2	33.2	28.2	33.9	39.7	30.0	34.7	26.0
	Unsure	%	7.1	10.4	7.5	8.0	1.3	4.1	8.1	12.6	8.8	9.5	3.2	4.2

							Region					Age		
			Canada 2019-09	Atlantic	Quebec	Ontario	Manitoba/Saskatchewan	Alberta	British Columbia/North	14 to 15 years old	16 to 17 years old	18 to 19 years old	20 to 21 years old	22 to 24 years old
Question - Do your female peers	Total	Unwgt N	1065	98	226	304	98	166	173	141	202	220	203	299
encourage, somewhat encourage, somewhat		Wgt N	1000	62	220	399	72	118	129	164	172	178	192	294
not encourage or not encourage your	Encourage	%	33.8	40.7	33.0	31.4	34.2	39.5	33.4	29.8	35.4	34.9	36.5	32.6
leadership aspirations?	Somewhat encourage	%	38.3	39.8	39.3	37.1	38.0	37.8	39.8	35.9	32.1	40.6	37.1	42.5
	Somewhat not encourage	%	9.1	7.9	8.7	10.6	4.2	5.4	12.3	9.2	6.1	8.9	10.5	10.1
	Not encourage	%	5.2	1.3	5.2	6.4	6.7	3.5	4.2	4.3	6.2	4.7	6.2	4.8
	Unsure	%	13.6	10.3	13.7	14.5	16.9	13.8	10.3	20.8	20.2	10.8	9.7	10.0

Nanos conducted an online survey of 1,065 Canadian boys, 14 to 24 years of age, between September 15th to 24th, 2019.



							Region					Age		
			Canada 2019-09	Atlantic	Quebec	Ontario	Manitoba/Saskatchewan	Alberta	British Columbia/North	14 to 15 years old	16 to 17 years old	18 to 19 years old	20 to 21 years old	22 to 24 years old
Question - Do your male peers encourage,	Total	Unwgt N	1065	98	226	304	98	166	173	141	202	220	203	299
somewhat encourage, somewhat not		Wgt N	1000	62	220	399	72	118	129	164	172	178	192	294
encourage or not encourage your	Encourage	%	30.7	39.3	28.3	32.9	30.4	24.7	29.7	29.0	28.8	36.1	29.9	30.0
leadership aspirations?	Somewhat encourage	%	40.6	32.9	38.8	40.6	35.8	47.9	43.1	34.4	36.6	39.5	44.6	44.3
	Somewhat not encourage	%	10.6	11.8	14.1	8.3	12.3	9.8	11.2	10.4	10.4	9.4	12.6	10.3
	Not encourage	%	5.1	4.6	5.8	5.1	7.3	3.1	4.5	6.9	5.6	4.1	4.5	4.6
	Unsure	%	13.1	11.4	13.0	13.2	14.2	14.4	11.4	19.3	18.6	11.0	8.4	10.7

							Region					Age		
			Canada 2019-09	Atlantic	Quebec	Ontario	Manitoba/Saskatchewan	Alberta	British Columbia/North	14 to 15 years old	16 to 17 years old	18 to 19 years old	20 to 21 years old	22 to 24 years old
Question - When thinking of sports	Total	Unwgt N	1065	98	226	304	98	166	173	141	202	220	203	299
teams at your		Wgt N	1000	62	220	399	72	118	129	164	172	178	192	294
current or previous high school, are (or were) the girls' teams treated	The boys' teams are/were treated better and had a higher status	%	35.0	30.8	31.0	33.5	33.6	44.5	41.0	29.5	29.1	35.9	42.4	36.3
the same and did they have the same status as the boys' teams?	The girls' teams are/were treated better and had a higher status	%	11.9	8.2	14.9	12.4	16.1	6.9	9.2	10.0	8.0	12.1	16.4	12.1
,	Both the girls and the boys are treated the same and have the same status	%	43.1	49.5	39.4	46.2	44.5	41.6	37.6	45.3	51.5	43.5	33.7	43.0
	Unsure	%	10.0	11.5	14.7	8.0	5.9	7.1	12.2	15.2	11.4	8.5	7.6	8.6

Nanos conducted an online survey of 1,065 Canadian boys, 14 to 24 years of age, between September 15th to 24th, 2019.

www.nanos.co



				Age	
			Canada 2019-09	14 to 17 years old	18 to 24 years old
Question - Which adjectives most	Total	Unwgt N	9324	3015	6309
describe a good leader (choose all		Wgt N	8603	2857	5746
that apply): [RANDOMIZE]	Assertive	%	3.8	3.6	4.0
	Organized	%	6.6	6.9	6.5
	Calm	%	5.1	5.1	5.0
	Smart	%	7.4	7.4	7.4
	Bold	%	4.0	3.9	4.1
	Supportive	%	6.3	6.9	5.9
	Emotional	%	1.2	1.2	1.1
	Patient	%	5.8	6.3	5.6
	Humble	%	4.8	4.9	4.7
	Tactful	%	3.3	3.0	3.5
	Strong	%	6.6	6.8	6.6
	Imposing	%	0.9	0.8	1.0
	Stern	%	1.4	1.1	1.6
	Decisive	%	5.1	4.5	5.4
	Passionate	%	5.8	5.9	5.7
	Confident	%	7.8	8.1	7.6
	Caring	%	5.6	5.9	5.5
	Fearless	%	4.1	3.8	4.3
	Empathetic	%	3.9	3.6	4.1
	Helpful	%	5.9	6.3	5.7
	Passive	%	1.1	0.9	1.2
	Quiet	%	0.6	0.6	0.6
	Timid	%	0.2	0.2	0.3
	Gentle	%	2.3	2.1	2.4
	Unsure	%	0.2	0.3	0.2



				Age	
			Canada 2019-09	14 to 17 years old	18 to 24 years old
Question - Which adjectives describe	Total	Unwgt N	7790	2512	5278
rls (choose all that apply): RANDOMIZE]		Wgt N	7245	2382	4863
[RANDOMIZE]	Assertive	%	1.8	1.5	1.9
	Organized	%	5.4	6.0	5.1
	Calm	%	4.6	4.6	4.7
	Smart	%	6.9	7.4	6.6
	Bold	%	2.8	2.5	2.9
	Supportive	%	5.3	5.4	5.2
	Emotional	%	7.3	7.6	7.1
	Patient	%	4.3	4.1	4.5
	Humble	%	3.4	3.5	3.3
	Tactful	%	1.6	1.0	1.9
	Strong	%	4.3	4.7	4.1
	Imposing	%	1.3	1.2	1.4
	Stern	%	1.2	1.0	1.3
	Decisive	%	2.4	2.1	2.5
	Passionate	%	5.6	5.3	5.8
	Confident	%	4.4	4.4	4.4
	Caring	%	7.4	7.6	7.3
	Fearless	%	2.2	2.1	2.3
	Empathetic	%	5.2	5.3	5.1
	Helpful	%	5.5	5.4	5.6
	Passive	%	3.0	3.1	2.9
	Quiet	%	3.1	2.7	3.3
	Timid	%	2.6	2.4	2.7
	Gentle	%	6.7	7.0	6.5
	Unsure	%	1.8	1.9	1.7



				Age	
			Canada 2019-09	14 to 17 years old	18 to 24 years old
Question - Which adjectives describe	Total	Unwgt N	7354	2480	4874
boys (choose all that apply):		Wgt N	6828	2341	4487
[RANDOMIZE]	Assertive	%	5.3	5.0	5.4
	Organized	%	2.9	2.8	3.0
	Calm	%	3.4	3.5	3.3
	Smart	%	5.8	6.0	5.6
	Bold	%	6.7	6.4	6.8
	Supportive	%	4.2	4.6	4.0
	Emotional	%	2.3	2.1	2.4
	Patient	%	2.8	2.8	2.9
	Humble	%	3.3	3.1	3.4
	Tactful	%	3.2	2.9	3.4
	Strong	%	8.8	9.3	8.6
	Imposing	%	4.2	3.8	4.4
	Stern	%	3.7	3.4	3.8
	Decisive	%	4.6	4.1	4.8
	Passionate	%	4.3	4.8	4.1
	Confident	%	7.8	8.4	7.5
	Caring	%	3.5	3.9	3.3
	Fearless	%	6.4	6.8	6.3
	Empathetic	%	2.4	2.5	2.3
	Helpful	%	4.5	4.7	4.5
	Passive	%	2.0	2.1	2.0
	Quiet	%	1.8	1.4	1.9
	Timid	%	1.5	1.3	1.6
	Gentle	%	2.8	2.5	3.0
	Unsure	%	1.6	1.7	1.6



			Age			
			Canada 2019-09	14 to 17 years old	18 to 24 years old	
Question - Do you believe that achieving gender equality benefits:	Total	Unwgt N	1065	343	722	
achieving gender equality benefits.		Wgt N	1000	337	664	
	Only/mostly women	%	11.1	12.0	10.7	
	All genders equally	%	73.9	73.2	74.3	
	Only/mostly men	%	3.2	0.8	4.4	
	No one	%	3.0	3.2	2.9	
	Unsure	%	8.8	10.8	7.8	

			Canada 2019-09	14 to 17 years old	18 to 24 years old
Question - In general do you think girls/women do more, somewhat	Total	Unwgt N	1065	343	722
more, the same, somewhat less or less household chores as boys/men in		Wgt N	1000	337	664
your home?	More	%	19.9	24.8	17.4
	Somewhat more	%	32.9	29.3	34.8
	The same	%	34.1	29.9	36.2
	Somewhat less	%	5.3	5.2	5.4
	Less	%	2.9	3.3	2.7
	Unsure	%	4.9	7.6	3.6

Age



				Age	
			Canada 2019-09	14 to 17 years old	18 to 24 years old
Question - Do you regularly,	Total	Unwgt N	1065	343	722
occasionally or never feel pressure to change how you act in order to		Wgt N	1000	337	664
achieve your leadership aspirations?	Regularly	%	16.3	16.0	16.5
	Occasionally	%	53.7	48.2	56.4
	Never	%	20.8	19.7	21.3
	Unsure	%	9.2	16.0	5.8

Do you agree, somewhat agree, somewhat disagree or disagree with the following statements [RANDOMIZE]

				Age	
			Canada 2019-09	14 to 17 years old	18 to 24 years old
Question - People thought of me as smart growing up	Total	Unwgt N Wgt N	1065	343 337	722
	Agree	%	42.3	46.0	40.4
	-				
	Somewhat agree	%	34.3	28.5	37.2
	Somewhat disagree	%	10.9	9.8	11.5
	Disagree	%	6.7	6.9	6.6
	Unsure	%	5.9	8.9	4.3



Do you agree, somewhat agree, somewhat disagree or disagree with the following statements [RANDOMIZE]

				Age	
			Canada 2019-09	14 to 17 years old	18 to 24 years old
Question - Girls and women have the natural abilities required to be good	Total	Unwgt N	1065	343	722
leaders		Wgt N	1000	337	664
	Agree	%	39.5	39.0	39.7
	Somewhat agree	%	36.2	35.6	36.4
	Somewhat disagree	%	10.7	8.5	11.8
	Disagree	%	6.7	6.1	7.0
	Unsure	%	7.0	10.7	5.0

Do you agree, somewhat agree, somewhat disagree or disagree with the following statements [RANDOMIZE]

				Age	
			Canada 2019-09	14 to 17 years old	18 to 24 years old
Question - My opinions are/were valued when I was in school	Total	Unwgt N Wgt N	1065 1000	343 337	722 664
	Agree	%	29.7	31.6	28.7
	Somewhat agree	%	40.5	39.5	41.0
	Somewhat disagree	%	14.5	10.1	16.6
	Disagree	%	9.5	9.8	9.3
	Unsure	%	5.9	8.9	4.4

Nanos conducted an online survey of 1,065 Canadian boys, 14 to 24 years of age, between September 15th to 24th, 2019. www.nanos.co



Do you agree, somewhat agree, somewhat disagree or disagree with the following statements [RANDOMIZE]

			Age		
			Canada 2019-09	14 to 17 years old	18 to 24 years old
Question - Boys and men have the natural abilities required to be good leaders	Total	Unwgt N	1065	343	722
		Wgt N	1000	337	664
	Agree	%	38.3	37.2	38.9
	Somewhat agree	%	37.8	35.5	38.9
	Somewhat disagree	%	11.1	12.2	10.6
	Disagree	%	6.6	6.3	6.8
	Unsure	%	6.2	8.8	4.9

Do you agree, somewhat agree, somewhat disagree or disagree with the following statements [RANDOMIZE]

			Age		
			Canada 2019-09	14 to 17 years old	18 to 24 years old
Question - My gender holds back my ability to be a leader	Total	Unwgt N Wgt N	1065 1000	343 337	722 664
	Agree	%	8.6	9.6	8.2
	Somewhat agree	%	11.6	8.9	13.0
	Somewhat disagree	%	15.2	13.8	15.9
	Disagree	%	57.9	56.4	58.7
	Unsure	%	6.7	11.3	4.3



			Age		
			Canada 2019-09	14 to 17 years old	18 to 24 years old
Question - In general, are you confident, somewhat confident,	Total	Unwgt N	1065	343	722
somewhat not confident or not confident in your leadership abilities?		Wgt N	1000	337	664
	Confident	%	34.0	33.2	34.4
	Somewhat confident	%	41.7	42.5	41.4
	Somewhat not confident	%	14.7	12.9	15.6
	Not confident	%	5.0	4.5	5.3
	Unsure	%	4.6	6.9	3.4

				Age	
			Canada 2019-09	14 to 17 years old	18 to 24 years old
Question - Rank 1	Total	Unwgt N	1003	328	675
		Wgt N	940	319	621
	Family	%	17.8	14.6	19.4
	In a workplace	%	14.0	8.6	16.8
	Educational institutions	%	11.4	15.8	9.1
	Clubs and Community Groups	%	8.1	6.6	8.9
	Within peer groups	%	16.0	19.9	14.0
	Sports and Activities	%	18.4	19.9	17.6
	Volunteerism and activism	%	8.4	6.7	9.2
	I have had no opportunities to become a leader	%	1.9	2.4	1.6
	Unsure	%	4.1	5.3	3.4



Where do you feel that you had/have opportunities to become a leader? Please rank the following where 1 is the place where you had the best opportunities to become a leader, 2 the second best place to become a leader and so on.

				Age	
			Canada 2019-09	14 to 17 years old	18 to 24 years old
Question - Rank 2	Total	Unwgt N	906	287	619
		Wgt N	847	279	567
	Family	%	15.6	15.0	15.8
	In a workplace	%	11.7	9.2	13.0
	Educational institutions	%	14.4	14.7	14.2
	Clubs and Community Groups	%	10.1	11.1	9.6
	Within peer groups	%	18.1	20.0	17.2
	Sports and Activities	%	18.0	17.7	18.1
	Volunteerism and activism	%	11.8	11.7	11.9
	Other (specify below)	%	0.3	0.6	0.1

				Age	
			Canada 2019-09	14 to 17 years old	18 to 24 years old
Question - Rank 3	Total	Unwgt N	792	263	529
		Wgt N	736	255	481
	Family	%	14.8	15.3	14.5
	In a workplace	%	15.1	13.3	16.0
	Educational institutions	%	14.6	14.1	14.9
	Clubs and Community Groups	%	12.6	11.1	13.4
	Within peer groups	%	16.4	18.5	15.4
	Sports and Activities	%	12.9	13.0	12.9
	Volunteerism and activism	%	13.5	14.7	12.9



Where do you feel that you had/have opportunities to become a leader? Please rank the following where 1 is the place where you had the best opportunities to become a leader, 2 the second best place to become a leader and so on.

				Age	
			Canada 2019-09	14 to 17 years old	18 to 24 years old
Question - Rank 4	Total	Unwgt N	688	228	460
		Wgt N	645	223	421
	Family	%	15.5	16.0	15.3
	In a workplace	%	15.7	13.7	16.7
	Educational institutions	%	13.6	14.5	13.2
	Clubs and Community Groups	%	15.6	17.0	14.9
	Within peer groups	%	14.7	13.8	15.2
	Sports and Activities	%	13.1	12.8	13.2
	Volunteerism and activism	%	11.7	12.3	11.5

			Age		
			Canada 2019-09	14 to 17 years old	18 to 24 years old
Question - Rank 5	Total	Unwgt N	573	192	381
		Wgt N	540	189	351
	Family	%	14.6	18.2	12.7
	In a workplace	%	14.9	11.4	16.7
	Educational institutions	%	13.1	12.8	13.3
	Clubs and Community Groups	%	14.3	14.5	14.2
	Within peer groups	%	12.6	11.4	13.2
	Sports and Activities	%	15.2	15.5	15.0
	Volunteerism and activism	%	15.3	16.2	14.8



Where do you feel that you had/have opportunities to become a leader? Please rank the following where 1 is the place where you had the best opportunities to become a leader, 2 the second best place to become a leader and so on.

				Age	
			Canada 2019-09	14 to 17 years old	18 to 24 years old
Question - Rank 6	Total	Unwgt N	478	150	328
		Wgt N	448	145	302
	Family	%	10.5	9.2	11.1
	In a workplace	%	14.0	16.8	12.6
	Educational institutions	%	14.2	15.5	13.6
	Clubs and Community Groups	%	19.8	17.7	20.8
	Within peer groups	%	12.2	9.9	13.3
	Sports and Activities	%	13.4	10.9	14.6
	Volunteerism and activism	%	15.9	19.9	14.0

				Age	
			Canada 2019-09	14 to 17 years old	18 to 24 years old
Question - Rank 7	Total	Unwgt N	383	117	266
		Wgt N	361	114	247
	Family	%	15.5	18.3	14.3
	In a workplace	%	15.1	23.3	11.3
	Educational institutions	%	13.1	9.8	14.6
	Clubs and Community Groups	%	15.6	18.6	14.2
	Within peer groups	%	9.0	6.1	10.3
	Sports and Activities	%	11.0	8.3	12.3
	Volunteerism and activism	%	20.6	15.7	22.9



Where do you feel that you had/have opportunities to become a leader? Please rank the following where 1 is the place where you had the best opportunities to become a leader, 2 the second best place to become a leader and so on.

				Age	
			Canada 2019-09	14 to 17 years old	18 to 24 years old
Question - Rank 8	Total	Unwgt N	5	3	2
		Wgt N	4	2	2
	In a workplace	%			
	Sports and Activities	%			
	Other (specify below)	%			

Age

			Canada 2019-09	14 to 17 years old	18 to 24 years old
Question - Do you regularly, occasionally or never doubt that you	Total	Unwgt N	1065	343	722
have what it takes to be a good leader?		Wgt N	1000	337	664
	Regularly	%	20.6	19.9	21.0
	Occasionally	%	55.7	53.3	56.9
	Never	%	17.7	19.3	16.8
	Unsure	%	6.1	7.6	5.3

Nanos conducted an online survey of 1,065 Canadian boys, 14 to 24 years of age, between September 15th to 24th, 2019. www.nanos.co



				Age	
			Canada 2019-09	14 to 17 years old	18 to 24 years old
Question - What tools do you think	Total	Unwgt N	3070	943	2127
you need to achieve your leadership		Wgt N	2859	905	1953
goals? (choose all that apply)	[Education]	%	22.5	24.6	21.5
	[A mentor]	%	14.3	Canada 2019-09 14 to 17 years old 3070 943 2859 905 22.5 24.6 14.3 11.7 17.7 18.1 14.3 15.7 8.7 8.2 8.1 8.3 11.4 8.4 2.2 4.2 0.4 0.3	15.4
	[Family support]	%	17.7	18.1	17.4
	[Community support]	%	14.3	15.7	13.7
	[Access to leadership courses]	%	8.7	8.2	9.0
	[Gender equality]	%	8.1	8.3	8.0
	[Money]	%	11.4	8.4	12.8
	[Unsure]	%	2.2	4.2	1.3
	[Education]	%	0.4	0.3	0.5
	[A mentor]	%	0.4	0.5	0.3

				Age	
			Canada 2019-09	14 to 17 years old	18 to 24 years old
Question - Do you have access to all	Total	Unwgt N	2915	994	1921
the tools you need to achieve your		Wgt N	2755	971	1784
leadership goals? (choose all the tools you currently have access to)	[Education]	%	21.3	21.9	21.0
	[A mentor]	%	9.4	14 to 17 years old 994 971 21.9 8.7 20.1 11.5 7.7 8.4 6.9 10.8 3.9	9.7
	[Family support]	%	20.6	20.1	20.9
	[Community support]	%	11.6	11.5	11.6
	[Access to leadership courses]	%	7.4	7.7	7.2
	[Gender equality]	%	8.8	8.4	9.0
	[Money]	%	7.8	6.9	8.3
	[I have the tools I need]	%	9.0	10.8	8.0
	[Unsure]	%	4.1	3.9	4.2
	[Other]	%	0.1	0.1	0.1



				Age	
			Canada 2019-09	14 to 17 years old	18 to 24 years old
Question - Please reflect for a moment on those in your immediate	Total	Unwgt N	1059	340	719
circle, excluding family who are in a position of power. This means a		Wgt N	995	334	662
person who has authority or influence in your life (for example:		Mean	4.0	4.6	3.7
influence in your life (for example: teachers, coaches, and bosses).How many of those are women? [Open]		Median	3.0	3.0	3.0
	0	%	3.5	1.1	4.8
	1	%	8.1	6.1	9.1
	2	%	12.9	11.6	13.6
	3	%	9.6	6.9	11.0
	4	%	5.9	7.7	5.0
	5	%	5.9	6.7	5.5
	6	%	1.8	2.1	1.6
	7	%	1.3	1.0	1.4
	8	%	1.1	2.1	0.5
	9	%	0.4	0.0	0.5
	10	%	2.7	1.8	3.1
	11	%	0.1	0.0	0.1
	12	%	0.8	1.7	0.4
	13	%	0.3	0.7	0.1
	15	%	0.3	0.1	0.4
	16	%	0.0	0.1	0.0
	18	%	0.2	0.4	0.1
	29	%	0.1	0.2	0.0
	30	%	0.1	0.3	0.0
	34	%	0.1	0.4	0.0
	50	%	0.1	0.0	0.1
	69	%	0.2	0.0	0.3
	Unsure	%	44.6	49.0	42.4



				Age		
			Canada 2019-09	14 to 17 years old	18 to 24 years old	
Question - Please reflect for a noment on those in your immediate	Total	Unwgt N	1034	330	704	
circle, excluding family who are in a position of power. This means a person who has authority or influence in your life (for example: teachers, coaches, and bosses) How many of these are men? [Open]		Wgt N	974	326	648	
		Mean	4.8	4.9	4.8	
		Median	3.0	4.0	3.0	
	0	%	3.1	0.2	4.6	
	1	%	7.7	3.1	10.0	
	2	%	11.2	8.5	12.6	
	3	%	8.2	10.1	7.2	
	4	%	5.5	7.5	4.5	
	5	%	6.4	6.6	6.3	
	6	%	2.3	3.6	1.7	
	7	%	1.4	0.9	1.7	
	8	%	1.7	2.1	1.5	
	9	%	0.9	1.1	0.9	
	10	%	1.6	1.2	1.8	
	11	%	0.1	0.3	0.0	
	12	%	1.1	1.3	0.9	
	13	%	0.4	1.1	0.1	
	14	%	0.3	0.3	0.2	
	15	%	0.7	0.7	0.8	
	18	%	0.2	0.0	0.3	
	20	%	0.7	0.5	0.8	
	21	%	0.0	0.1	0.0	
	26	%	0.1	0.0	0.1	
	69	%	0.1	0.0	0.1	
	Unsure	%	45.8	50.7	43.3	
	100	%	0.2	0.0	0.2	
	150	%	0.1	0.0	0.1	

Nanos conducted an online survey of 1,065 Canadian boys, 14 to 24 years of age, between September 15th to 24th, 2019. <u>www.nanos.co</u>



				Age	
			Canada 2019-09	14 to 17 years old	18 to 24 years old
Question - Do you have a mentor(s)? (Examples of mentors can be people	Total	Unwgt N	1065	343	722
pou consider leaders who have provided guidance, leadership, advice, inspiration, counselling, or personal or professional insight)		Wgt N	1000	337	664
	Yes	%	46.0	45.1	46.5
	No	%	44.1	41.6	45.4
	Unsure	%	9.8	13.2	8.1
				Age	
			Canada 2019-09	14 to 17 years old	18 to 24 years old
Question – [IF THEY HAVE A MENTOR] If yes, what is the gender of	Total	Unwgt N	495	162	333
your mentor?		Wgt N	461	152	309
	Male	%	71.1	75.2	69.0
	Female	%	27.7	23.0	30.0
	Other	%	1.2	1.8	1.0
Do	you agree, somewhat agree, some	ewhat disagree or disag	ree with the following? [R	ANDOMIZE]	
			Canada 2019-09	14 to 17 vears old	18 to 24 vears old
	Total	Unwgt N	Canada 2019-09 1065	14 to 17 years old 343	18 to 24 years old 722
personally challenging and interesting work early in my career/professional	Total	Unwgt N Wgt N			
personally challenging and interesting work early in my career/professional	Total Agree	-	1065	343	722
personally challenging and interesting work early in my career/professional		Wgt N	1065 1000	343 337	722
personally challenging and interesting work early in my career/professional	Agree	Wgt N %	1065 1000 40.9	343 337 40.5	722 664 41.2
Question - I expect to be given personally challenging and interesting work early in my career/professional life	Agree Somewhat agree	Wgt N %	1065 1000 40.9 39.1	343 337 40.5 36.2	722 664 41.2 40.6

Nanos conducted an online survey of 1,065 Canadian boys, 14 to 24 years of age, between September 15th to 24th, 2019. <u>www.nanos.co</u>



Do you agree, somewhat agree, somewhat disagree or disagree with the following? [RANDOMIZE]

			Age		
			Canada 2019-09	14 to 17 years old	18 to 24 years old
Question - I find women in positions of power approachable	Total	Unwgt N	1065	343	722
		Wgt N	1000	337	664
	Agree	%	37.1	36.8	37.2
	Somewhat agree	%	36.9	31.6	39.5
	Somewhat disagree	%	12.2	12.7	12.0
	Disagree	%	6.1	6.1	6.1
	Unsure	%	7.7	12.8	5.1

Do you agree, somewhat agree, somewhat disagree or disagree with the following? [RANDOMIZE]

			Age		
			Canada 2019-09	14 to 17 years old	18 to 24 years old
Question - I find men in positions of power approachable	Total	Unwgt N	1065	343	722
power approachable		Wgt N	1000	337	664
	Agree	%	31.4	33.0	30.6
	Somewhat agree	%	40.3	35.9	42.6
	Somewhat disagree	%	16.7	16.1	17.0
	Disagree	%	4.4	3.6	4.9
	Unsure	%	7.1	11.4	4.9



Do you agree, somewhat agree, somewhat disagree or disagree with the following? [RANDOMIZE]

			Age		
			Canada 2019-09	14 to 17 years old	18 to 24 years old
Question - Think of a CEO, did you picture:	Total	Unwgt N	1065	343	722
octure:		Wgt N	1000	337	664
	A Man	%	48.9	49.9	48.3
	A Woman	%	8.3	8.3	8.3
	I wouldn't assume either	%	38.3	35.3	39.7
	Unsure	%	4.6	6.5	3.6

			Canada 2019-09	14 to 17 years old	18 to 24 years old
Question - Do you talk about your leadership aspirations with your	Total	Unwgt N	1065	343	722
family or other trusted adults regularly, occasionally or never?		Wgt N	1000	337	664
	Regularly	%	16.4	15.8	16.8
	Occasionally	%	44.4	36.7	48.3
	Never	%	32.0	36.9	29.6
	Unsure	%	7.1	10.7	5.3

Age

Age

			Canada 2019-09	14 to 17 years old	18 to 24 years old
Question - Do your female peers encourage, somewhat encourage,	Total	Unwgt N	1065	343	722
somewhat not encourage or not encourage your leadership		Wgt N	1000	337	664
aspirations?	Encourage	%	33.8	32.6	34.3
	Somewhat encourage	%	38.3	34.0	40.4
	Somewhat not encourage	%	9.1	7.6	9.9
	Not encourage	%	5.2	5.3	5.2
	Unsure	%	13.6	20.5	10.1

© NANOS RESEARCH



			Age		
			Canada 2019-09	14 to 17 years old	18 to 24 years old
Question - Do your male peers encourage, somewhat encourage,	Total	Unwgt N	1065	343	722
somewhat not encourage or not		Wgt N	1000	337	664
encourage your leadership aspirations?	Encourage	%	30.7	28.9	31.6
	Somewhat encourage	%	40.6	35.6	43.1
	Somewhat not encourage	%	10.6	10.4	10.7
	Not encourage	%	5.1	6.3	4.5
	Unsure	%	13.1	18.9	10.1
				Age	

			Canada 2019-09	14 to 17 years old	18 to 24 years old
Question - When thinking of sports teams at your current or previous	Total	Unwgt N	1065	343	722
high school, are (or were) the girls' teams treated the same and did they		Wgt N	1000	337	664
have the same status as the boys' teams?	The boys' teams are/were treated better and had a higher status	%	35.0	29.3	37.9
	The girls' teams are/were treated better and had a higher status	%	11.9	9.0	13.3
	Both the girls and the boys are treated the same and have the same status	%	43.1	48.5	40.4
	Unsure	%	10.0	13.3	8.3

Nanos conducted an online survey of 1,065 Canadian boys, 14 to 24 years of age, between September 15th to 24th, 2019. <u>www.nanos.co</u>

ww.manos.c