Conservatives 33, Liberals 32, NDP 19, Greens 9, BQ 6, PPC 1

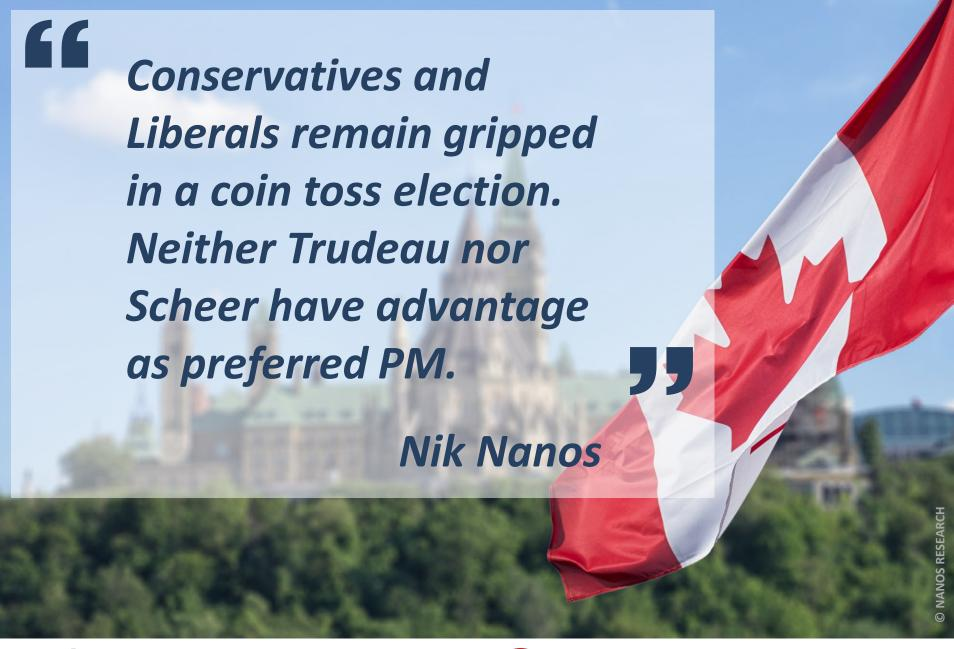
Nightly Tracking, three day rolling average ending October 15th, 2019 Released October 16th, 2019













NATIONAL BALLOT

A national dual-frame (land+cell) random telephone survey is conducted nightly by Nanos Research throughout the campaign using live agents. Each evening a new group of 400 eligible voters are interviewed. The daily tracking figures are based on a three-day rolling sample comprised of 1,200 interviews. To update the tracking a new day of interviewing is added and the oldest day dropped. The margin of error for a survey of 1,200 respondents is ±2.8 percentage points, 19 times out of 20.

Contact: Nik Nanos nik@nanos.co Ottawa: (613) 234-4666 x 237

Website: www.nanos.co

Methodology:

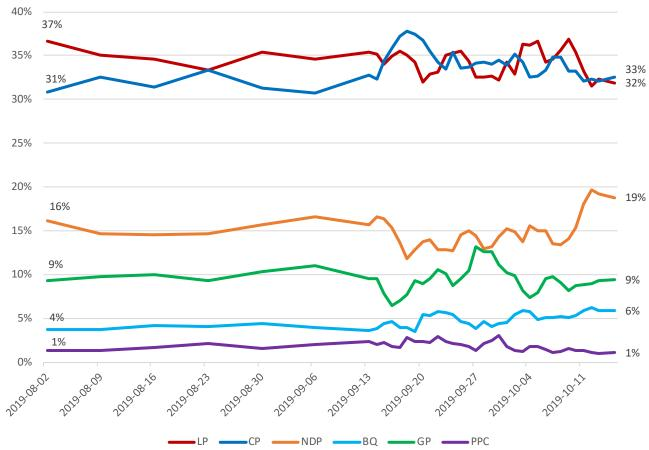
www.nanos.co/method

Subscribe to the Nanos data portals to get access to detailed demographic and regional breakdowns.

UNDECIDED > 10%

Question: If a FEDERAL election were held today, could you please rank your top two current local voting preferences? [First ranked response]

Source: CTV, Globe, Nanos nightly election tracking ending October 15th, 2019. The data below represents the weekly tracking for August 2019. Nightly election tracking started on September 11th, 2019.







PREFERRED PRIME MINIST

A national dual-frame (land+cell) random telephone survey is conducted nightly by Nanos Research throughout the campaign using live agents. Each evening a new group of 400 eligible voters are interviewed. The daily tracking figures are based on a three-day rolling sample comprised of 1,200 interviews. To update the tracking a new day of interviewing is added and the oldest day dropped. The margin of error for a survey of 1,200 respondents is ±2.8 percentage points, 19 times out of 20.

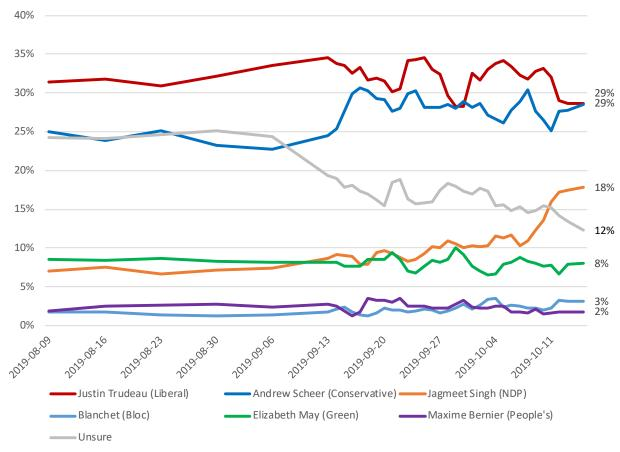
Contact: Nik Nanos nik@nanos.co Ottawa: (613) 234-4666 x 237

Website: www.nanos.co

Methodology: www.nanos.co/method

<u>Subscribe</u> to the Nanos data portals to get access to detailed demographic and regional breakdowns.

Question: Of the current federal political party leaders, could you please rank your top two current local preferences for Prime Minister? [ROTATE PARTY LEADERS] [First ranked response] **Source:** CTV, Globe, Nanos nightly election tracking ending October 15th, 2019. The data below represents the weekly tracking for August 2019. Nightly election tracking started on September 11th, 2019.







BALLOT AND PREFERRED PM

A national dual-frame (land+cell) random telephone survey is conducted nightly by Nanos Research throughout the campaign using live agents. Each evening a new group of 400 eligible voters are interviewed. The daily tracking figures are based on a three-day rolling sample comprised of 1,200 interviews. To update the tracking a new day of interviewing is added and the oldest day dropped. The margin of error for a survey of 1,200 respondents is ±2.8 percentage points, 19 times out of 20.

Contact: Nik Nanos nik@nanos.co Ottawa: (613) 234-4666 x 237

Website: www.nanos.co

Methodology:

www.nanos.co/method

<u>Subscribe</u> to the Nanos data portals to get access to detailed demographic and regional breakdowns.

Question: If a FEDERAL election were held today, could you please rank your top two current <u>local</u> voting preferences? [First ranked response]

Source: CTV, Globe, Nanos nightly election tracking ending October 15th, 2019. The data below represents the weekly tracking for August, 2019. Nightly election tracking started on September 11th, 2019.

	Party	2019-10-15	2019-10-13	Oct 18 2015 (Election)	4 Weeks Ago	High (Since Aug 2)	Low (Since Aug 2)
	Liberal	31.9%	32.3%	39.4%	35.4%	36.9%	31.5%
Ballot*	Conservative	32.5%	32.1%	31.8%	31.3%	37.8%	30.7%
	NDP	18.8%	19.2%	19.7%	15.7%	19.7%	11.8%
	Bloc	5.9%	5.9%	4.6%	4.4%	6.2%	3.5%
	Green	9.4%	9.3%	3.4%	10.3%	13.2%	6.5%
	People's	1.1%	1.0%		1.6%	3.0%	1.0%

^{*}Note: Order of parties listed in the table are based on the number of seats for each party in the House of Commons at Dissolution.

**UNDECIDED > 10%

Question: Of the current federal political party leaders, could you please rank your top two current local preferences for Prime Minister? [ROTATE PARTY LEADERS] [First ranked response]

Source: CTV, Globe, Nanos nightly election tracking ending October 15th, 2019. The data below represents the weekly tracking for August 2019. Nightly election tracking started on September 11th, 2019.

	Leader	2019-10-15	2019-10-13	4 Weeks Ago	High (Since Aug 2)	Low (Since Aug 2)
	Trudeau	28.7%	28.7%	32.2%	34.5%	28.3%
	Scheer	28.5%	27.8%	23.2%	30.7%	22.7%
Preferred	Singh	17.8%	17.5%	7.2%	17.8%	6.7%
PM*	Blanchet	3.1%	3.1%	1.3%	3.8%	1.3%
FIVI	May	8.0%	7.9%	8.3%	10.1%	6.5%
	Bernier	1.8%	1.7%	2.8%	3.5%	1.2%
	Unsure	12.3%	13.4%	25.1%	25.1%	12.3%

^{*}Note: Order of federal party leaders listed in the table are based on the number of seats for each party in the House of Commons at Dissolution.



SURVEY METHODOLOGY



A national random telephone survey of 1,200 Canadians is conducted by Nanos Research throughout the campaign over a three day period. Each evening a new group of 400 eligible voters are interviewed. The daily tracking figures are based on a three-day rolling sample comprised of 1,200 interviews. To update the tracking a new day of interviewing is added and the oldest day dropped. The margin of error for a survey of 1,200 respondents is ± 2.8 percentage points, 19 times out of 20.

The respondent sample is stratified geographically and by gender. The data may be weighted by age according to data from the 2016 Canadian Census administered by Statistics Canada. Percentages reported may not add up to 100 due to rounding.

TECHNICAL NOTE

Element	Description	Element	Description					
Research sponsor	CTV/Globe and Mail/Nanos Research 1,200 Randomly selected individuals; three night rolling average of 400 voters a night; closing weekend oversample. The interviews are compiled into a three day rolling average of 1,200 interviews, where each week the oldest group of 400 interviews is dropped and a new group of 400 interviews is added. Dynata Probability ±2.8 percentage points, 19 times out of 20. Tracking; RDD dual frame (land- and cell-lines) random telephone survey. The sample included both land- and cell-lines RDD (Random Digit Dialed) across Canada.		The results were weighted by age and gender using the latest Census information (2016) and the sample is geographically stratified to ensure a distribution across all regions of Canada. See tables for full weighting disclosure					
Population and Final Sample Size	400 voters a night; closing weekend oversample. The interviews are compiled into a three day rolling average of 1,200 interviews, where	Weighting of Data						
Sample Size	9 1		Screening ensured potential respondents did not work in the market research industry, in the advertising industry, in the media or a					
Source of Sample	Dynata	Screening	political party prior to administering the survey to ensure the integrity of the data.					
Type of Sample	Probability	Excluded	Individuals younger than 18 years old; individuals without land or cell					
Margin of Error	± 2.8 percentage points, 19 times out of 20.	Demographics	lines could not participate.					
Mode of Survey	, , , , , , , , , , , , , , , , , , , ,	Stratification	By age and gender using the latest Census information (2016) and the sample is geographically stratified to be representative of Canada.					
Sampling Method Base	·	Structure	Smaller areas such as Atlantic Canada were marginally oversampled to allow for a minimum regional sample.					
Demographics (Captured)	· · ·	Estimated Response Rate	7 percent, consistent with industry norms.					
		Question Order	An open-ended national issue of concern question and party vote					
Demographics (Other)	Age, gender, education, income		consideration questions are asked ahead of the ballot question.					
Fieldwork/Validation	Live CATI interviews with live supervision to validate work.	Overtion Contest	Decided voters include individuals who reported as leaning in their					
Number of Calls	Maximum of five call backs.	Question Content	preferences.					
Time of Calls		Question Wording	The question in the preceding report was written exactly as they were asked to individuals.					
Field Dates	October 12, 13 & 15, 2019.	Research/Data	Nessa Passayah					
Language of Survey	The survey was conducted in both English and French.	Collection Supplier	Nanos Research					
Standards	Nanos Research is a member of the Canadian Research Insights Council (CRIC) and confirms that this research fully complies with all CRIC Standards including the CRIC Public Opinion Research Standards and Disclosure Requirements. https://canadianresearchinsightscouncil.ca/standards/	Contact	Contact Nanos Research for more information or with any concerns or questions. www.nanos.co Telephone:(613) 234-4666 ext. 237 Email: info@nanosresearch.com.					







NANOS DATA PORTALS



<u>Subscribe now</u> for just \$4 a month (\$48 for a 12 month subscription) to have unlimited access including national, regional, and demographic trend lines to the following dashboards in the political portal:

- Nightly 2019 Canadian Federal Election Tracking (August 2019 to present)
- Nightly Undecided Tracking (August 2019 to present)
- Nightly Preferred PM Tracking Canada (August 2019 to present)
- Nightly Party Power Index Tracking Canada (August 2019 to present)
- Nightly Consider Voting for the Liberal Party of Canada (August 2019 to present)
- Nightly Consider Voting for the Conservative Party of Canada (August 2019 to present)
- Nightly Consider Voting for the NDP of Canada (August 2019 to present)
- Nightly Consider Voting for the Green Party of Canada (August 2019 to present)
- Nightly Consider Voting for the Bloc Québécois (August 2019 to present)
- Nightly Consider Voting for the People's Party of Canada (August 2019 to present)

In addition to this, paid subscribers have access to the following Nanos Data Portals:

- Weekly Political Portal with Federal Data (2014 to present)
- Weekly Canadian Consumer Confidence Tracking (2008 to present)
- Weekly Issue Tracking Canada (2015 to present)
- Canada-US Relations Annual Tracking (2005 to present)
- The Nanos Annual Public Policy Map (2015 to present)
- The Mood of Canada Annual Tracking Survey (2007 to present)



ABOUT NANOS





As one of North America's premier market and public opinion research firms, we put strategic intelligence into the hands of decision makers. The majority of our work is for private sector and public facing organizations and ranges from market studies, managing reputation through to leveraging data intelligence. Nanos Research offers a vertically integrated full service quantitative and qualitative research practice to attain the highest standards and the greatest control over the research process. www.nanos.co



A public relations consultancy for executives and organizations with images to create, issues to manage, relationships to build, and reputations to protect in a digitally disrupted era. We serve senior leaders with PR counsel that is both strategic and social, informed by a deep understanding of analytics, content, communities, media, sustainability and technology. www.signaleadership.com

nanos dimap analytika



dimap

This international joint venture between <u>dimap</u> and <u>Nanos</u> brings together top research and data experts from North American and Europe to deliver exceptional data intelligence to clients. The team offers data intelligence services ranging from demographic and sentiment microtargeting; consumer sentiment identification and decision conversion; and, data analytics and profiling for consumer persuasion. www.nanosdimap.com

NANOS RUTHERFORD McKAY & Co.

NRM is an affiliate of Nanos Research and Rutherford McKay Associates. Our service offerings are based on decades of professional experience and extensive research and include public acceptance and engagement, communications audits, and narrative development. www.nrmpublicaffairs.com



			Region						Gender				Age			
			Tracking Oct 12, 13 & 15/19	Atlantic	Quebec	Ontario	Prairies	British Columbia	Male	Female	18 to 29	30 to 39	40 to 49	50 to 59	60 plus	
Vote Profile	Total	Unwgt N	1222	121	304	363	247	187	630	592	198	155	209	260		
		Wgt N	1200	80	280	460	221	159	581	619	229	197	200	227	347	
	Liberal	%	28.7													
	Conservative	%	29.3													
	NDP	%	17.0													
	Bloc	%	5.4					Λvails	able to Subs	cribare Only						
	Green	%	8.5				Available to Subscribers Only									
	People's	%	1.0													
	Other	%	0.3													
	Undecided	%	9.9													
				Region Ge					Gen	sender Age						
			Tracking Oct 12, 13 & 15/19	Atlantic	Quebec	Ontario	Prairies	British Columbia	Male	Female	18 to 29	30 to 39	40 to 49	50 to 59	60 plus	
Ballot	Total	Unwgt N	1094	104	260	338	224		566	528	166	142		236		
Danot		Wgt N	1082	69	242	426	201		526	556	198	182		209		
	Liberal	%	31.9	00	2.12	120	201		020	000	100	102	101	200	011	
	Conservative	%	32.5													
	NDP	%	18.8													
	Bloc	%	5.9					Δvaila	able to Subs	cribers Only						
	Green	%	9.4													
	People's	%	1.1													
	Other	%	0.3													
					D	ofile> Powe	r Indov									
				Region					Gender				Age			
			Tracking Oct 12, 13 & 15/19	Atlantic	Quebec	Ontario	Prairies	British Columbia	Male	Female	18 to 29	30 to 39	40 to 49	50 to 59	60 plus	
First ranked Preferred Prime	Total	Unwgt N	1222	121	304	363	247		630	592		155	209			
Minister		Wgt N	1200	80	280	460	221		581	619		197	200	227		
	Justin Trudeau	%	28.7					.00	551	0.0		.57	230		511	
	Andrew Scheer	%	28.5													
	Jagmeet Singh	%	17.8													
	Yves-François Blanchet	%	3.1					Availa	able to Subs	cribers Only						
	Elizabeth May	%	8.0					Availe								
	Maxime Bernier	%	1.8													
			1.0													