# Liberals 33, Conservatives 32, NDP 18, Greens 9, BQ 6, PPC 1

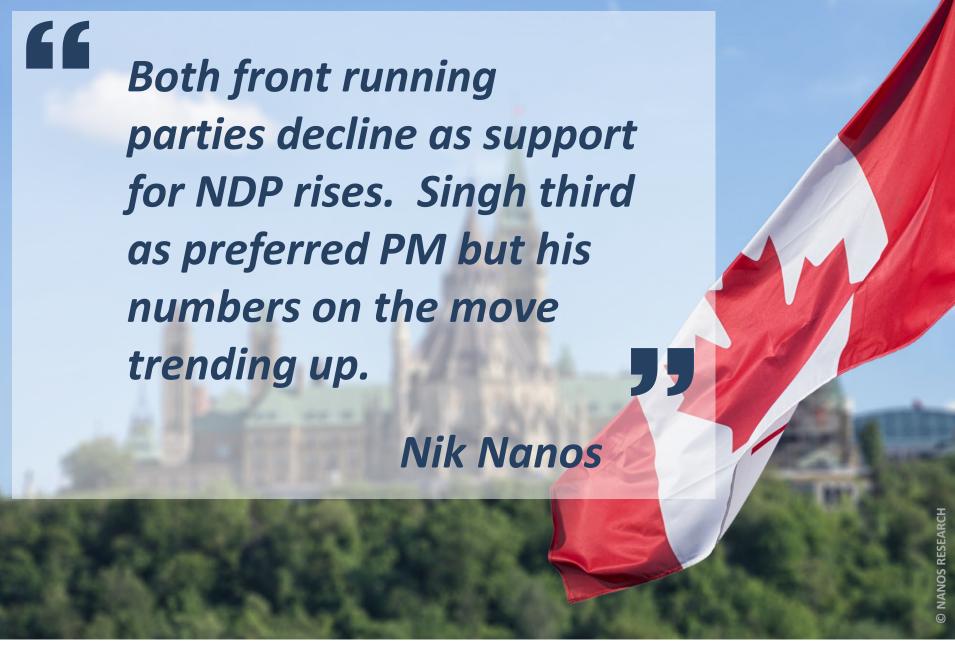
Nightly Tracking, three day rolling average ending October 11<sup>th</sup>, 2019 Released October 12<sup>th</sup>, 2019













NATIONAL BALLOT

A national dual-frame (land+cell) random telephone survey is conducted nightly by Nanos Research throughout the campaign using live agents. Each evening a new group of 400 eligible voters are interviewed. The daily tracking figures are based on a three-day rolling sample comprised of 1,200 interviews. To update the tracking a new day of interviewing is added and the oldest day dropped. The margin of error for a survey of 1,200 respondents is ±2.8 percentage points, 19 times out of 20.

Contact: Nik Nanos nik@nanos.co Ottawa: (613) 234-4666 x 237

Website: www.nanos.co Methodology:

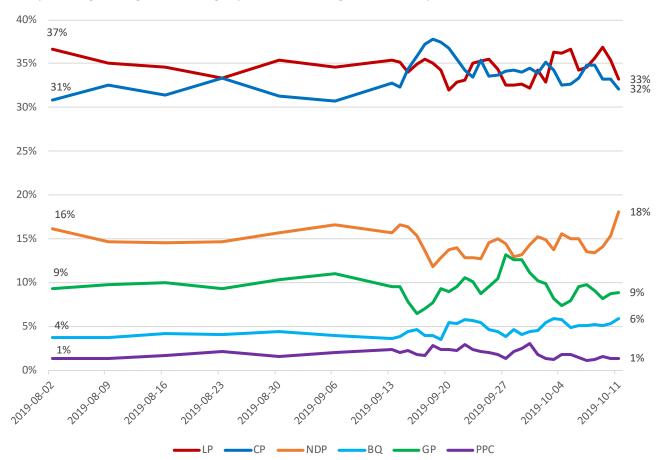
www.nanos.co/method

Subscribe to the Nanos data portals to get access to detailed demographic and regional breakdowns.

**UNDECIDED > 12%** 

Question: If a FEDERAL election were held today, could you please rank your top two current local voting preferences? [First ranked response]

Source: CTV, Globe, Nanos nightly election tracking ending October 11th, 2019. The data below represents the weekly tracking for August 2019. Nightly election tracking started on September 11th, 2019.







© NANOS RESEARCH

## PREFERRED PRIME MINIST

A national dual-frame (land+cell) random telephone survey is conducted nightly by Nanos Research throughout the campaign using live agents. Each evening a new group of 400 eligible voters are interviewed. The daily tracking figures are based on a three-day rolling sample comprised of 1,200 interviews. To update the tracking a new day of interviewing is added and the oldest day dropped. The margin of error for a survey of 1,200 respondents is ±2.8 percentage points, 19 times out of 20.

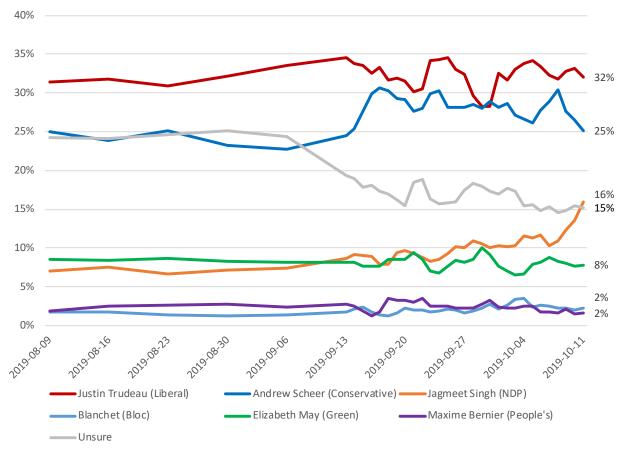
Contact: Nik Nanos nik@nanos.co Ottawa: (613) 234-4666 x 237

Website: www.nanos.co

Methodology: www.nanos.co/method

<u>Subscribe</u> to the Nanos data portals to get access to detailed demographic and regional breakdowns.

**Question:** Of the current federal political party leaders, could you please rank your top two current local preferences for Prime Minister? [ROTATE PARTY LEADERS] [First ranked response] **Source:** CTV, Globe, Nanos nightly election tracking ending October 11<sup>th</sup>, 2019. The data below represents the weekly tracking for August 2019. Nightly election tracking started on September 11<sup>th</sup>, 2019.







### BALLOT AND PREFERRED PM

A national dual-frame (land+cell) random telephone survey is conducted nightly by Nanos Research throughout the campaign using live agents. Each evening a new group of 400 eligible voters are interviewed. The daily tracking figures are based on a three-day rolling sample comprised of 1,200 interviews. To update the tracking a new day of interviewing is added and the oldest day dropped. The margin of error for a survey of 1,200 respondents is ±2.8 percentage points, 19 times out of 20.

Contact: Nik Nanos nik@nanos.co Ottawa: (613) 234-4666 x 237

Website: www.nanos.co

Methodology:

www.nanos.co/method

<u>Subscribe</u> to the Nanos data portals to get access to detailed demographic and regional breakdowns.

**Question:** If a FEDERAL election were held today, could you please rank your top two current <u>local</u> voting preferences? [First ranked response]

Source: CTV, Globe, Nanos nightly election tracking ending October 11<sup>th</sup>, 2019. The data below represents the weekly tracking for August, 2019. Nightly election tracking started on September 11<sup>th</sup>, 2019.

	Party	2019-10-11	2019-10-10	Oct 18 2015 (Election)	4 Weeks Ago	High (Since Aug 2)	Low (Since Aug 2)
	Liberal	33.2%	35.4%	39.4%	35.4%	36.9%	32.0%
	Conservative	32.1%	33.2%	31.8%	31.3%	37.8%	30.7%
Ballot*	NDP	18.1%	15.3%	19.7%	15.7%	18.1%	11.8%
Dallot	Bloc	5.9%	5.3%	4.6%	4.4%	5.9%	3.5%
	Green	8.9%	8.8%	3.4%	10.3%	13.2%	6.5%
	People's	1.4%	1.4%		1.6%	3.0%	1.1%

<sup>\*</sup>Note: Order of parties listed in the table are based on the number of seats for each party in the House of Commons at Dissolution.

#### \*\*UNDECIDED > 12%

**Question:** Of the current federal political party leaders, could you please rank your top two current local preferences for Prime Minister? [ROTATE PARTY LEADERS] [First ranked response]

**Source:** CTV, Globe, Nanos nightly election tracking ending October 11<sup>th</sup>, 2019. The data below represents the weekly tracking for August 2019. Nightly election tracking started on September 11<sup>th</sup>, 2019.

	Leader	2019-10-11	2019-10-10	4 Weeks Ago	High (Since Aug 2)	Low (Since Aug 2)
	Trudeau	32.0%	33.2%	32.2%	34.5%	28.3%
	Scheer	25.1%	26.5%	23.2%	30.7%	22.7%
Duefermed	Singh	15.9%	13.6%	7.2%	15.9%	6.7%
Preferred PM*	Blanchet	2.3%	2.0%	1.3%	3.8%	1.3%
PIVI*	May	7.8%	7.7%	8.3%	10.1%	6.5%
	Bernier	1.6%	1.5%	2.8%	3.5%	1.2%
	Unsure	15.2%	15.4%	25.1%	25.1%	14.6%

<sup>\*</sup>Note: Order of federal party leaders listed in the table are based on the number of seats for each party in the House of Commons at Dissolution.





#### SURVEY METHODOLOGY



A national random telephone survey of 1,200 Canadians is conducted by Nanos Research throughout the campaign over a three day period. Each evening a new group of 400 eligible voters are interviewed. The daily tracking figures are based on a three-day rolling sample comprised of 1,200 interviews. To update the tracking a new day of interviewing is added and the oldest day dropped. The margin of error for a survey of 1,200 respondents is  $\pm 2.8$  percentage points, 19 times out of 20.

The respondent sample is stratified geographically and by gender. The data may be weighted by age according to data from the 2016 Canadian Census administered by Statistics Canada. Percentages reported may not add up to 100 due to rounding.

#### TECHNICAL NOTE

Element	Description	Element	Description					
Research sponsor			The results were weighted by age and gender using the latest Census					
Population and Final Sample Size	1,200 Randomly selected individuals; three night rolling average of 400 voters a night; closing weekend oversample. The interviews are compiled into a three day rolling average of 1,200 interviews, where	Weighting of Data	information (2016) and the sample is geographically stratified to ensure a distribution across all regions of Canada. See tables for full weighting disclosure					
Sample Size	each week the oldest group of 400 interviews is dropped and a new group of 400 interviews is added.		Screening ensured potential respondents did not work in the market research industry, in the advertising industry, in the media or a					
Source of Sample	Dynata	Screening	political party prior to administering the survey to ensure the integ of the data.					
Type of Sample	Probability	Excluded	Individuals younger than 18 years old; individuals without land or cell					
Margin of Error	$\pm 2.8$ percentage points, 19 times out of 20.	Demographics	lines could not participate.					
Mode of Survey	Tracking; RDD dual frame (land- and cell-lines) random telephone survey.	Stratification	By age and gender using the latest Census information (2016) and the sample is geographically stratified to be representative of Canada.					
Sampling Method Base	The sample included both land- and cell-lines RDD (Random Digit Dialed) across Canada.	Strutification	Smaller areas such as Atlantic Canada were marginally oversampled to allow for a minimum regional sample.					
Demographics (Captured)	Atlantic Canada, Quebec, Ontario, Prairies, British Columbia; Men and Women; 18 years and older.	Estimated Response Rate	7 percent, consistent with industry norms.					
	Six digit postal code was used to validate geography.	Question Order	An open-ended national issue of concern question and party vote					
Demographics (Other)	Age, gender, education, income		consideration questions are asked ahead of the ballot question.					
Fieldwork/Validation	Live CATI interviews with live supervision to validate work.	Overtire Contest	Decided voters include individuals who reported as leaning in their					
Number of Calls	Maximum of five call backs.	Question Content	preferences.					
Time of Calls	Individuals were called between 6:30-9:30pm local time for the respondent.	Question Wording	The question in the preceding report was written exactly as they were asked to individuals.					
Field Dates	October 9 to 11, 2019.	Research/Data	Nessa Passayah					
Language of Survey	The survey was conducted in both English and French.	Collection Supplier	Nanos Research					
Standards	Nanos Research is a member of the Canadian Research Insights Council (CRIC) and confirms that this research fully complies with all CRIC Standards including the CRIC Public Opinion Research Standards and Disclosure Requirements. <a href="https://canadianresearchinsightscouncil.ca/standards/">https://canadianresearchinsightscouncil.ca/standards/</a>	Contact	Contact Nanos Research for more information or with any concerns or questions.  www.nanos.co Telephone:(613) 234-4666 ext. 237 Email: info@nanosresearch.com.					





#### NANOS DATA PORTALS



<u>Subscribe now</u> for just \$4 a month (\$48 for a 12 month subscription) to have unlimited access including national, regional, and demographic trend lines to the following dashboards in the political portal:

- Nightly 2019 Canadian Federal Election Tracking (August 2019 to present)
- Nightly Undecided Tracking (August 2019 to present)
- Nightly Preferred PM Tracking Canada (August 2019 to present)
- Nightly Party Power Index Tracking Canada (August 2019 to present)
- Nightly Consider Voting for the Liberal Party of Canada (August 2019 to present)
- Nightly Consider Voting for the Conservative Party of Canada (August 2019 to present)
- Nightly Consider Voting for the NDP of Canada (August 2019 to present)
- Nightly Consider Voting for the Green Party of Canada (August 2019 to present)
- Nightly Consider Voting for the Bloc Québécois (August 2019 to present)
- Nightly Consider Voting for the People's Party of Canada (August 2019 to present)

In addition to this, paid subscribers have access to the following Nanos Data Portals:

- Weekly Political Portal with Federal Data (2014 to present)
- Weekly Canadian Consumer Confidence Tracking (2008 to present)
- Weekly Issue Tracking Canada (2015 to present)
- Canada-US Relations Annual Tracking (2005 to present)
- The Nanos Annual Public Policy Map (2015 to present)
- The Mood of Canada Annual Tracking Survey (2007 to present)



### **ABOUT NANOS**





As one of North America's premier market and public opinion research firms, we put strategic intelligence into the hands of decision makers. The majority of our work is for private sector and public facing organizations and ranges from market studies, managing reputation through to leveraging data intelligence. Nanos Research offers a vertically integrated full service quantitative and qualitative research practice to attain the highest standards and the greatest control over the research process. <a href="https://www.nanos.co">www.nanos.co</a>

#### nanos dimap analytika



dimap

This international joint venture between <u>dimap</u> and <u>Nanos</u> brings together top research and data experts from North American and Europe to deliver exceptional data intelligence to clients. The team offers data intelligence services ranging from demographic and sentiment microtargeting; consumer sentiment identification and decision conversion; and, data analytics and profiling for consumer persuasion. www.nanosdimap.com

NANOS RUTHERFORD McKAY & Co.

NRM is an affiliate of Nanos Research and Rutherford McKay Associates. Our service offerings are based on decades of professional experience and extensive research and include public acceptance and engagement, communications audits, and narrative development. www.nrmpublicaffairs.com





					Reg	ion			Gen	der		Age				
			Tracking Oct 9 to 11/19	Atlantic	Quebec	Ontario	Prairies	British Columbia	Male	Female	18 to 29	30 to 39	40 to 49	50 to 59	60 plus	
Vote Profile	Total	Unwgt N	1228	123	301	367	256	181	619	609	197	194	206	233	398	
		Wgt N	1200	80	280	461	221	158	581	619	229	197	200	227	347	
	Liberal	%	29.1													
	Conservative	%	28.2													
	NDP	%	15.9													
	Bloc	%	5.2													
	Green	%	7.8					Available to Subscribers Only								
	People's	%	1.3													
	Other	%	0.3													
	Undecided	%	12.2													

				Region					Gender					Age		
			Tracking Oct 9 to 11/19	Atlantic	Quebec	Ontario	Prairies	British Columbia	Male	Female	18 to 29	30 to 39	40 to 49	50 to 59	60 plus	
Ballot	Total	Unwgt N	1073	105	262	322	227	157	552	521	175	170	184	192		
		Wgt N	1053	68	245	402	202	136	521	533	210	171	176	189	307	
	Liberal	%	33.2													
	Conservative	%	32.1													
	NDP	%	18.1													
	Bloc	%	5.9					Availa	ble to Subs	cribers Only						
	Green	%	8.9													
	People's	%	1.4													
	Other	%	0.3													

#### Profile> Power Index

				Region					Gen	der		Age			
			Tracking Oct 9 to 11/19	Atlantic	Quebec	Ontario	Prairies	British Columbia	Male	Female	18 to 29	30 to 39	40 to 49	50 to 59	60 plus
First ranked Preferred Prime	Total	Unwgt N	1228	123	301	367	256	181	619	609	197	194	206	233	398
Minister		Wgt N	1200	80	280	461	221	158	581	619	229	197	200	227	347
	Justin Trudeau	%	32.0												
	Andrew Scheer	%	25.1												
	Jagmeet Singh	%	15.9												
	Yves-François Blanchet	%	2.3					Available to Subscribers Only							
	Elizabeth May	%	7.8												
	Maxime Bernier	%	1.6												
	Unsure	%	15.2												