
A majority of Canadians expect the tone of the election campaign to be more negative or somewhat more negative than previous campaigns; say the environment is the issue that will most influence their vote in upcoming election

National survey released August, 2019 Project 2019-1479







SUMMARY

More than eight in ten Canadians expect the tone of the election campaign to be more negative or somewhat more negative than previous election campaigns

A majority of Canadians say they expect the tone of the election campaign to be more negative or somewhat more negative than previous election campaigns. Canadians say the most important issue that will influence their vote in the upcoming election is the environment/climate change. Just under six in ten Canadians say they have a somewhat negative or negative impression of Conservative Party leader Andrew Scheer.

- Canadians most often say the environment is the issue most likely to influence their vote in the upcoming federal election Asked what will be the most important issue which will influence which party or candidate they vote for in the upcoming election, Canadians most often mention the environment and climate change (27%), followed by the economy (19%), integrity/trustworthiness (seven per cent), budget (seven per cent), and healthcare (five per cent).
- More than eight in ten Canadians expect the tone of the election campaign to be more negative or somewhat more negative than previous election campaigns A majority of Canadians expect the tone of the election campaign for the upcoming election to be more negative (45%) or somewhat more negative (40%), while under one in ten think it will be somewhat less negative (seven per cent) or less negative (one per cent). Seven per cent are unsure. Residents of the Prairies (54% more negative) and Ontario (54%) are more likely to say they think the tone will be more negative than residents of Quebec (28% more negative.
- Nearly six in ten Canadians say they have a somewhat negative or negative impression of Conservative Party leader Andrew Scheer Just under six in ten Canadians say they have a somewhat negative (20%) or negative (38%) impression of Andrew Scheer, while under three in ten have a positive (12%) or somewhat positive (17%) impression. Ten per cent say they have no impression, and three per cent are unsure. Negative impressions of Andrew Scheer are higher in BC (50% negative) and Ontario (45% negative), and lower in the Prairies (30% negative) and Quebec (31% negative).

Nanos conducted an RDD dual frame (land- and cell-lines) hybrid telephone and online random survey of 1,000 Canadians, 18 years of age or older, between July 28th and 30th, 2019 as part of an omnibus survey. Participants were randomly recruited by telephone using live agents and administered a survey online. The sample included both land- and cell-lines across Canada. The margin of error for this survey is ±3.1 percentage points, 19 times out of 20.

This study was commissioned by CTV News and the research was conducted by Nanos Research.

Issue which influence vote





| Top issues | Frequency (n=100) |
|-------------------------------------|----------------------|
| Environment/Climate change | 27.3% |
| Economy | 18.9% |
| Budget | 6.6% |
| Integrity/Trustworthiness | 6.5% |
| Health/Healthcare | 5.3% |
| Taxes | 3.9% |
| Immigration | 3.4% |
| Political Leaders/Political parties | 3.3% |
| Pipeline/Energy/Oil | 3.3% |

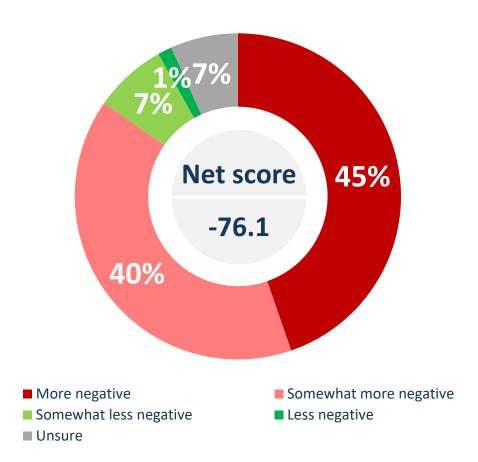
QUESTION – Thinking of the upcoming federal election, what will be the most important issue which will influence which party or candidate you will vote for? [OPEN]

Negative election campaign





More



| | negative/ somewhat more negative |
|----------------------------------|--|
| Atlantic (n=100) | 89.3% |
| Atlantic (n=100) | 69.5/6 |
| Quebec (n=250) | 75.1% |
| Ontario (n=300) | 90.1% |
| Prairies (n=200) | 89.8% |
| British Columbia (n=150) | 80.3% |
| Male (n=536) | 84.0% |
| Female (n=464) | 85.5% |
| 18 to 34 (n=260) | 77.3% |
| 35 to 54 (n=363) | 87.5% |
| 55 plus (n=377) | 87.5% |
| *Weighted to the true population | on proportion. |

^{*}Weighted to the true population proportion.

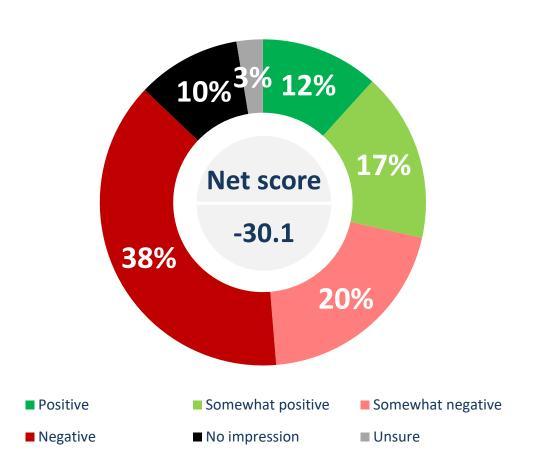
QUESTION – A federal election will be held this fall, do you expect the tone of the election campaign to be more negative, somewhat more negative, somewhat less negative, or less negative than previous election campaigns?

^{*}Charts may not add up to 100 due to rounding.

Impressions of Andrew Scheer







| | Somewhat negative/ negative |
|--|-----------------------------|
| Atlantic (n=100) | 66.5% |
| Quebec (n=250) | 59.4% |
| Ontario (n=300) | 61.0% |
| Prairies (n=200) | 44.6% |
| British Columbia (n=150) | 66.1% |
| Male (n=536) | 54.5% |
| Female (n=464) | 62.6% |
| 18 to 34 (n=260) | 59.4% |
| 35 to 54 (n=363) | 56.5% |
| 55 plus (n=377) | 60.1% |
| **** * 1 · 1 · · · · · · · · · · · · · · | |

^{*}Weighted to the true population proportion.

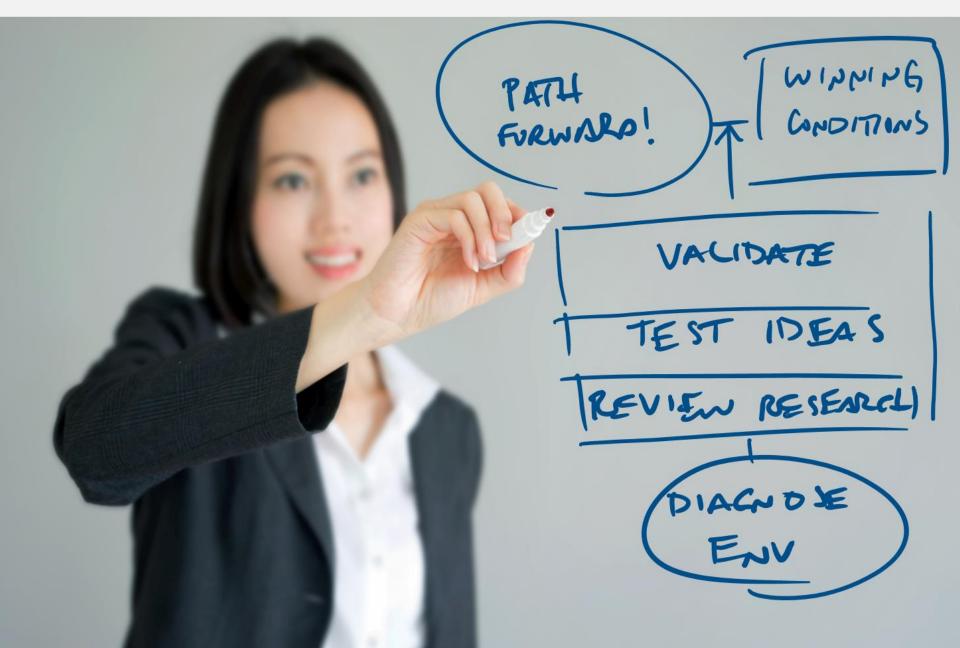
QUESTION – Do you have a positive, somewhat positive, somewhat negative, negative impression or no impression at all of Andrew Scheer, the Leader of the Conservative Party of Canada?

^{*}Charts may not add up to 100 due to rounding.

METHODOLOGY







METHODOLOGY





Nanos conducted an RDD dual frame (land- and cell-lines) hybrid telephone and online random survey of 1,000 Canadians, 18 years of age or older, between July 28t and 30th, 2019 as part of an omnibus survey. Participants were randomly recruited by telephone using live agents and administered a survey online. The sample included both land- and cell-lines across Canada. The results were statistically checked and weighted by age and gender using the latest Census information and the sample is geographically stratified to be representative of Canada.

Individuals randomly called using random digit dialling with a maximum of five call backs.

The margin of error for this survey is ±3.1 percentage points, 19 times out of 20.

This study was commissioned by CTV News and the research was conducted by Nanos Research.

Note: Charts may not add up to 100 due to rounding.

TECHNICAL NOTE - H





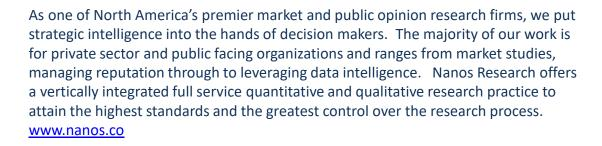
| Element | Description | Element | Description | | | | | |
|--|--|----------------------------|--|--|--|--|--|--|
| Organization who commissioned the research | CTV news | Weighting of Data | The results were weighted by age and gender using the latest Census information (2016) and the sample is geographically stratified to ensure a distribution across all regions of Canada. See tables for full weighting disclosure | | | | | |
| Final Sample Size | 1000 Randomly selected individuals. | | Screening ensured potential respondents did not work in the | | | | | |
| Margin of Error | ±3.1 percentage points, 19 times out of 20. | Screening | market research industry, in the advertising industry, in the media or a political party prior to administering the survey to ensure the integrity of the data. | | | | | |
| Mode of Survey | RDD dual frame (land- and cell-lines) hybrid telephone and online [omnibus] survey | Excluded Demographics | Individuals younger than 18 years old; individuals without land or cell lines, and individuals without internet access could not participate. | | | | | |
| Sampling Method Base | The sample included both land- and cell-lines RDD (Random Digit Dialed) across Canada. | Stratification | By age and gender using the latest Census information (2016) and the sample is geographically stratified to be representative of Canada. Smaller areas such as Atlantic Canada were marginally oversampled to allow for a minimum regional sample. | | | | | |
| Demographics (Captured) | Atlantic Canada, Quebec, Ontario, Prairies, British Columbia; Men and Women; 18 years and older. Six digit postal code was used to validate geography. | Estimated Response Rate | Thirteen percent, consistent with industry norms. | | | | | |
| Fieldwork/Validation | Individuals were recruited using live interviews with live supervision to validate work, the research questions were administered online | Question Order | Question order in the preceding report reflects the order in which they appeared in the original questionnaire. | | | | | |
| Number of Calls | Maximum of five call backs. | Question Content | This was module one of an omnibus survey. The following modules were about the impressions of the Chinese government, most trustworthy party leader for supporting economic growth, the cannabis industry and tourism in Ottawa. This is report two of two | | | | | |
| Time of Calls | Individuals were called between 12-5:30 pm and 6:30-9:30pm local time for the respondent. | | report, one is about personal information. | | | | | |
| Field Dates | July 28 th to 30 th , 2018. | Question Wording | The questions in the preceding report are written exactly as they were asked to individuals. | | | | | |
| | | Survey Company | Nanos Research | | | | | |
| Language of Survey | The survey was conducted in both English and French. | | Contact Nanos Research for more information or with any concerns or questions. | | | | | |
| Standards | This report exceeds the standards set forth by CRIC, ESOMAR and AAPOR. | Contact | http://www.nanos.co Telephone:(613) 234-4666 ext. 237 Email: info@nanosresearch.com. | | | | | |

ABOUT NANOS











A public relations consultancy for executives and organizations with images to create, issues to manage, relationships to build, and reputations to protect in a digitally disrupted era. We serve senior leaders with PR counsel that is both strategic and social, informed by a deep understanding of analytics, content, communities, media, sustainability and technology. www.signaleadership.com

nanos dimap analytika



dimap

This international joint venture between <u>dimap</u> and <u>Nanos</u> brings together top research and data experts from North American and Europe to deliver exceptional data intelligence to clients. The team offers data intelligence services ranging from demographic and sentiment microtargeting; consumer sentiment identification and decision conversion; and, data analytics and profiling for consumer persuasion. www.nanosdimap.com


NANOS RUTHERFORD McKAY & Co.

NRM is an affiliate of Nanos Research and Rutherford McKay Associates. Our service offerings are based on decades of professional experience and extensive research and include public acceptance and engagement, communications audits, and narrative development. www.nrmpublicaffairs.com

TABULATIONS







2019-1479 - CTV/Nanos Survey - Personal information - STAT SHEET

| | | | Region | | | | | | Ge | nder | | | |
|---|-------------------------------------|---------|----------------|----------|--------|---------|----------|------------------|------|--------|----------|----------|---------|
| | | | Canada 2019-07 | Atlantic | Quebec | Ontario | Prairies | British Columbia | Male | Female | 18 to 34 | 35 to 54 | 55 plus |
| Question - Thinking of the upcoming federal election, | Total | Unwgt N | 1000 | 100 | 250 | 300 | 200 | 150 | 536 | 464 | 260 | 363 | 377 |
| what will be the most | | Wgt N | 1000 | 100 | 250 | 300 | 200 | 150 | 491 | 509 | 271 | 340 | 389 |
| important issue which will influence which party or | Economy | % | 18.9 | 13.7 | 23.5 | 17.5 | 21.7 | 13.7 | 22.2 | 15.6 | 15.6 | 20.0 | 20.2 |
| candidate you will vote for? | Environment/Climate change | % | 27.3 | 22.3 | 31.8 | 25.1 | 22.1 | 34.5 | 23.1 | 31.3 | 27.8 | 27.6 | 26.7 |
| | Integrity/Trustworthiness | % | 6.5 | 6.3 | 3.0 | 8.3 | 8.5 | 6.2 | 7.4 | 5.6 | 3.9 | 4.4 | 10.1 |
| | Taxes | % | 3.9 | 6.4 | 2.0 | 4.3 | 5.0 | 3.3 | 5.3 | 2.5 | 4.3 | 4.6 | 3.0 |
| | Budget | % | 6.6 | 5.3 | 7.2 | 7.0 | 7.6 | 4.7 | 8.4 | 4.9 | 9.1 | 5.8 | 5.6 |
| | Immigration | % | 3.4 | 0.0 | 6.7 | 1.6 | 1.7 | 6.1 | 4.1 | 2.8 | 3.0 | 3.3 | 3.8 |
| | Pipeline/Energy/Oil | % | 3.3 | 1.9 | 0.6 | 1.4 | 9.1 | 4.7 | 3.5 | 3.1 | 1.9 | 4.0 | 3.7 |
| | Cost of Living/Housing | % | 2.0 | 2.8 | 0.7 | 2.2 | 1.1 | 4.3 | 1.4 | 2.5 | 1.8 | 1.3 | 2.7 |
| | Health/Healthcare | % | 5.3 | 13.4 | 5.0 | 6.0 | 2.5 | 2.6 | 2.6 | 7.8 | 5.8 | 6.7 | 3.7 |
| | Education | % | 0.5 | 0.7 | 0.7 | 0.8 | 0.0 | 0.0 | 0.1 | 0.8 | 1.1 | 0.2 | 0.2 |
| | International relations | % | 1.9 | 2.8 | 0.7 | 3.7 | 0.7 | 1.2 | 1.9 | 1.8 | 2.4 | 2.6 | 0.9 |
| | Indigenous affairs | % | 1.1 | 0.0 | 0.0 | 1.3 | 1.9 | 2.6 | 0.7 | 1.6 | 0.9 | 1.1 | 1.4 |
| | Social Issues | % | 2.6 | 1.9 | 2.6 | 2.1 | 3.8 | 2.1 | 1.2 | 3.8 | 3.2 | 1.5 | 3.0 |
| | Inequality | % | 2.0 | 4.3 | 2.0 | 2.2 | 1.0 | 1.4 | 1.6 | 2.5 | 3.1 | 2.2 | 1.1 |
| | Political Leaders/Political parties | % | 3.3 | 1.9 | 2.7 | 4.2 | 4.8 | 1.4 | 4.4 | 2.2 | 3.9 | 2.1 | 4.0 |
| | Progressive policies/ reform | % | 1.0 | 0.9 | 0.9 | 1.3 | 1.1 | 0.7 | 0.7 | 1.4 | 0.9 | 0.0 | 2.1 |
| | Stability/no extremism | % | 1.6 | 2.7 | 1.7 | 1.6 | 0.9 | 1.8 | 1.7 | 1.5 | 2.0 | 2.2 | 0.9 |
| | Other | % | 3.3 | 5.3 | 3.1 | 2.8 | 3.0 | 3.4 | 4.1 | 2.5 | 3.5 | 2.8 | 3.5 |
| | Unsure | % | 5.6 | 7.3 | 5.2 | 6.7 | 3.5 | 5.4 | 5.5 | 5.6 | 5.8 | 7.7 | 3.4 |

2019-1479 - CTV/Nanos Survey - Personal information - STAT SHEET

| | | | | Region | | | | | | ender | Age | | | |
|--|------------------------|---------|----------------|----------|--------|---------|----------|------------------|------|--------|----------|----------|---------|--|
| | | | Canada 2019-07 | Atlantic | Quebec | Ontario | Prairies | British Columbia | Male | Female | 18 to 34 | 35 to 54 | 55 plus | |
| Question - A federal election will be held this fall, do you | Total | Unwgt N | 1000 | 100 | 250 | 300 | 200 | 150 | 536 | 464 | 260 | 363 | 377 | |
| expect the tone of the election campaign to be more | | Wgt N | 1000 | 100 | 250 | 300 | 200 | 150 | 491 | 509 | 271 | 340 | 389 | |
| negative, somewhat more negative, somewhat less | More negative | % | 44.7 | 43.6 | 28.3 | 53.5 | 53.5 | 43.9 | 46.5 | 43.1 | 35.5 | 48.0 | 48.4 | |
| negative, or less negative than previous election campaigns? | Somewhat more negative | % | 40.0 | 45.7 | 46.8 | 36.6 | 36.3 | 36.4 | 37.5 | 42.4 | 41.8 | 39.5 | 39.1 | |
| | Somewhat less negative | % | 7.2 | 8.0 | 11.4 | 4.9 | 5.2 | 6.8 | 7.7 | 6.7 | 8.8 | 6.5 | 6.7 | |
| | Less negative | % | 1.4 | 1.0 | 1.7 | 0.8 | 2.2 | 1.3 | 1.7 | 1.1 | 2.6 | 0.8 | 1.1 | |
| | Unsure | % | 6.7 | 1.7 | 11.8 | 4.3 | 2.9 | 11.6 | 6.7 | 6.8 | 11.4 | 5.3 | 4.7 | |

2019-1479 - CTV/Nanos Survey - Personal information - STAT SHEET

| | | | | Region | | | | | | | | Age | | |
|--|-------------------|---------|----------------|----------|--------|---------|----------|------------------|------|--------|----------|----------|---------|--|
| | | | Canada 2019-07 | Atlantic | Quebec | Ontario | Prairies | British Columbia | Male | Female | 18 to 34 | 35 to 54 | 55 plus | |
| Question - Do you have a positive, somewhat positive, somewhat negative, negative impression or no impression at all of Andrew Scheer, the Leader of the Conservative Party of Canada? | Total | Unwgt N | 1000 | 100 | 250 | 300 | 200 | 150 | 536 | 464 | 260 | 363 | 377 | |
| | | Wgt N | 1000 | 100 | 250 | 300 | 200 | 150 | 491 | 509 | 271 | 340 | 389 | |
| | Positive | % | 11.7 | 9.8 | 5.9 | 12.0 | 19.5 | 11.6 | 14.2 | 9.3 | 6.8 | 12.8 | 14.1 | |
| | Somewhat positive | % | 16.8 | 13.5 | 15.1 | 16.4 | 24.1 | 12.7 | 22.5 | 11.2 | 17.1 | 17.4 | 15.9 | |
| | Somewhat negative | % | 20.2 | 29.0 | 28.6 | 16.2 | 14.2 | 16.6 | 19.9 | 20.5 | 17.3 | 21.4 | 21.4 | |
| | Negative | % | 38.4 | 37.5 | 30.8 | 44.8 | 30.4 | 49.5 | 34.6 | 42.1 | 42.1 | 35.1 | 38.7 | |
| | No impression | % | 10.3 | 10.2 | 15.3 | 8.2 | 9.4 | 7.4 | 7.6 | 12.9 | 13.3 | 10.1 | 8.3 | |
| | Unsure | % | 2.6 | 0.0 | 4.3 | 2.5 | 2.4 | 2.2 | 1.3 | 3.9 | 3.3 | 3.3 | 1.6 | |