Liberals 35, Conservatives 32, NDP 17, Green 10, People's 1 in latest Nanos federal tracking

Nanos Weekly Tracking, ending June 28, 2019 (released July 2, 2019 - 6 am Eastern)





Ideas powered by world-class data

At a glance



Play with the data at the interactive Nanos portal at http://www.nanos.co/dataportal/ > ballot tracking > issue tracking > economic tracking > cut the data by region and demographic and see the trend lines

Ballot – The latest Nanos federal ballot tracking has the Liberals at 34.5 per cent, followed by the Conservatives at 31.7 per cent, the NDP at 16.5 per cent, the Greens at 9.8 per cent, the BQ at 4.6 per cent and the People's Party of Canada (PPC) at 0.9 per cent.

Accessible Voters – Asked whether they would consider voting for each of the federal parties, 46.6 per cent would consider voting Liberal, while 40.8 per cent of Canadians say they would consider voting Conservative. One in three (34.3%) would consider voting NDP, 33.3 per cent would consider voting Green, 7.8 per cent would consider voting for the People's Party and 27.4 per cent would consider voting for the BQ.

Preferred Prime Minister – Nanos tracking has Trudeau as the preferred choice as PM at 29.2 per cent of Canadians followed by Scheer (22.7%), Singh (9.3%), May (7.6%) and Bernier (2.1%). Twenty eight per cent of Canadians were unsure whom they preferred.

Qualities of a Good Political Leader – Four in ten Canadians (42.7%) believe Trudeau has the qualities of a good political leader while 35.6 per cent believe Scheer has the qualities of a good political leader. Four in ten (36.1%) believe Elizabeth May has the qualities of a good political leader, while 29.5 say the same about Jagmeet Singh. One in six (14.8%) believe Bernier has the qualities of a good political leader 29.5 per cent said Blanchet has the qualities of a good political leader (QC only).

Nanos Party Power Index – The Nanos Index which is a composite of a series of measures including ballot and leadership impressions has the Liberals at 50.9 points, followed by the Conservatives with 50.7 points, the NDP 41.9 points, the Greens 40.5 points, the People's Party 27.6 points and the BQ 32.1 points (QC only).

Visit the live <u>Nanos data portal</u> where you can dynamically chart ballot, preferred PM and Nanos Index numbers by region, gender and age. The methodology for the weekly tracking is posted <u>here</u>. PDFs of the polling reports are on the Nanos website.

Contact: Nik Nanos, FMRIA

Ottawa: (613) 234-4666 x 237

nik@nanos.co Twitter: @niknanos

Party Power Index



A national dual-frame (land+cell) random telephone survey is conducted weekly by Nanos Research using live agents.


The weekly tracking figures are based on a four-week rolling sample comprised of 1,000 interviews. To update the tracking a new week of 250 interviews is added and the oldest week dropped. The margin of error for a survey of 1,000 respondents is ±3.1 percentage points, 19 times out of 20.

Contact: Nik Nanos

(613) 234-4666 x 237 nnanos@nanosresearch.com

Twitter: @niknanos

Category order based on number of seats in the House of Commons



Nanos Tracking Data Summary

Ballot		This week	Last week	Oct 18 (Election Call)	4 Weeks Ago	3 Months Ago	1 Year Ago	12 Month High	12 Month Low
	Liberal	34.5%	32.5%	39.1%	29.2%	34.6%	36.5%	41.1%	29.2%
	Conservative	31.7%	32.8%	30.5%	34.8%	35.1%	33.1%	36.6%	27.5%
	NDP	16.5%	16.9%	19.7%	15.6%	16.6%	20.8%	20.8%	12.8%
	Bloc	4.6%	4.9%	5.5%	4.7%	4.4%	2.7%	4.9%	1.8%
	Green	9.8%	10.2%	4.6%	11.5%	8.1%	5.4%	11.5%	4.8%
	People's	0.9%	0.7%		1.6%	0.5%		2.5%	0.5%

Preferred Prime Minister	This week	Last week	Oct 18 2015	4 Weeks Ago	3 Months Ago	1 Year Ago	12 Month High	12 Month Low
Trudeau	29.2%	27.9%	35.5%	26.5%	31.1%	42.4%	43.1%	26.3%
Scheer	22.7%	24.0%	29.1%	26.7%	26.7%	25.1%	28.6%	20.0%
Singh	9.3%	9.7%	18.9%	8.9%	7.8%	7.5%	9.9%	5.0%
Blanchet	1.3%	1.6%	1.8%	1.7%	1.1%	1.2%	1.8%	0.5%
May	7.6%	7.7%	5.2%	9.6%	7.6%	4.5%	10.8%	4.5%
Bernier	2.1%	2.1%		1.6%	2.7%		5.2%	1.4%
Unsure	27.8%	27.0%	9.6%	24.9%	23.0%	19.2%	27.8%	17.2%

Canada Party Power Index	This week	Last week	Oct 18 2015	4 Weeks Ago	3 Months Ago	1 Year Ago	12 Month High	12 Month Low
Liberal	50.9	50.1	58.1	47.7	52.4	58.0	58.6	47.7
Conservative	50.7	50.9	49.3	51.3	51.1	52.7	54.3	50.4
NDP	41.9	42.3	49.8	41.2	42.4	42.8	44.0	39.4
Bloc	32.1	33.9	31.5	31.4	32.3	24.7	34.6	24.6
Green	40.5	40.8	30.4	39.7	37.8	33.5	40.8	33.3
People's	27.6	26.7		26.3	27.2		29.5	25.4

Leadership Summary (n) NANOS

A national dual-frame (land+cell) random telephone survey is conducted weekly by Nanos Research using live agents.

The weekly tracking figures are based on a four-week rolling sample comprised of 1,000 interviews. To update the tracking a new week of 250 interviews is added and the oldest week dropped. The margin of error for a survey of 1,000 respondents is ±3.1 percentage points, 19 times out of 20.

Contact: Nik Nanos

(613) 234-4666 x 237 nnanos@nanosresearch.com

Twitter: @niknanos

Category order based on number of seats in the House of Commons

Nanos Tracking Data Summary

Party Conside	er	This week	Last week	Oct 18 2015	4 Weeks Ago	3 Months Ago	1 Year Ago	12 Month High	12 Month Low
	Liberal	46.6%	46.6%	54.7%	43.8%	49.6%	49.9%	53.6%	43.0%
	Conservative	40.8%	42.4%	39.3%	44.0%	45.7%	46.7%	52.7%	40.8%
	NDP	34.3%	37.0%	40.4%	39.2%	40.1%	44.1%	44.1%	32.7%
	Bloc	27.4%	30.6%	30.4%	34.3%	34.5%	21.8%	38.5%	18.1%
	Green	33.3%	35.7%	22.7%	35.5%	34.2%	30.5%	37.0%	25.9%
	People's	7.8%	8.5%		8.1%	10.1%		12.4%	7.7%

Has Qualities of a Good Political Leader	This week	Last week	Oct 18 2015	4 Weeks Ago	3 Months Ago	1 Year Ago	12 Month High	12 Month Low
Trudeau	42.7%	43.1%	61.3%	40.4%	45.5%	60.0%	60.2%	40.3%
Scheer	35.6%	36.6%	51.8%	37.2%	41.6%	42.2%	45.6%	35.4%
Singh	28.4%	29.3%	57.2%	28.8%	32.2%	37.3%	37.3%	25.7%
Blanchet	29.5%	29.3%	51.2%	21.8%	27.9%	15.6%	30.8%	10.7%
May	36.1%	37.2%	36.4%	39.5%	35.8%	34.6%	40.0%	31.3%
Bernier	14.8%	14.4%		16.1%	18.1%		21.6%	14.4%

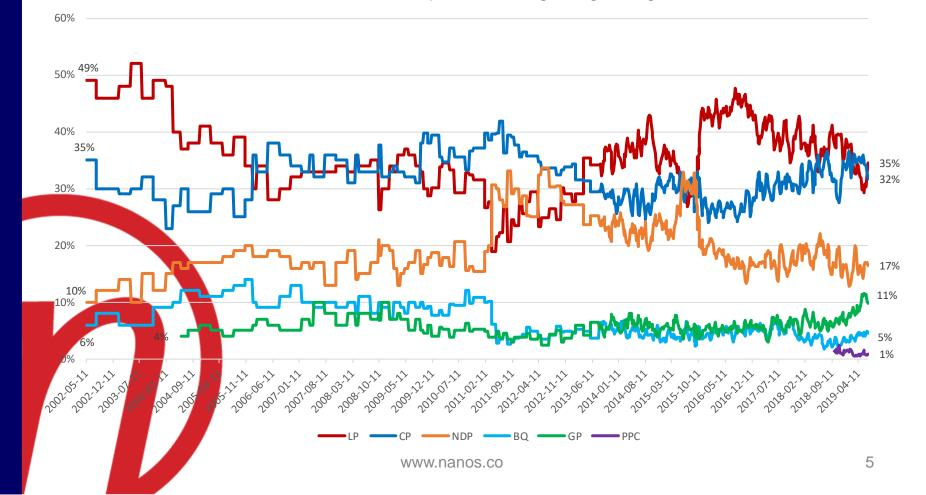
National Ballot



Question: For those parties you would consider voting for federally, could you please rank your top two current local preferences?

Election

Weekly Tracking – First Ranked Choice – Long Term Trend (Four week rolling average ending June 28, 2019, n=818

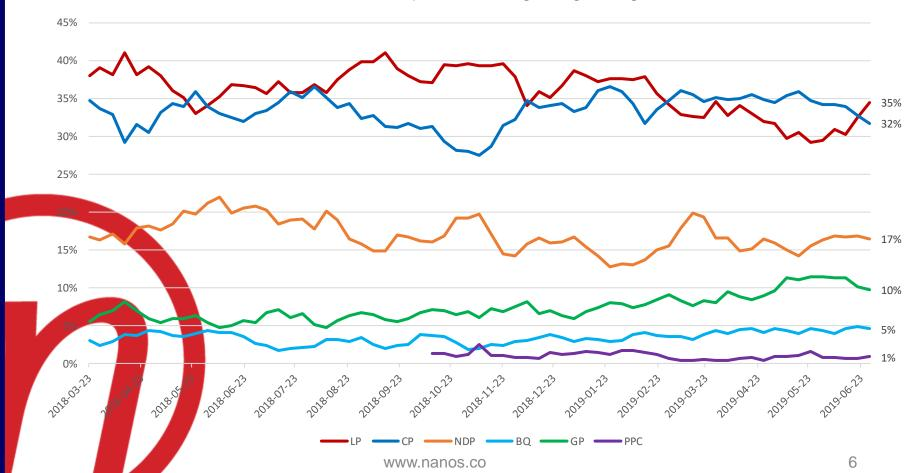


National Ballot



Question: For those parties you would consider voting for federally, could you please rank your top two current local preferences?

Weekly Tracking – First Ranked Choice – 12 Month Trend (Four week rolling average ending June 28, 2019, n=818



Federal Party Accessible Voters

Nanos Weekly Tracking





A proven track record of accuracy

Consider Liberal





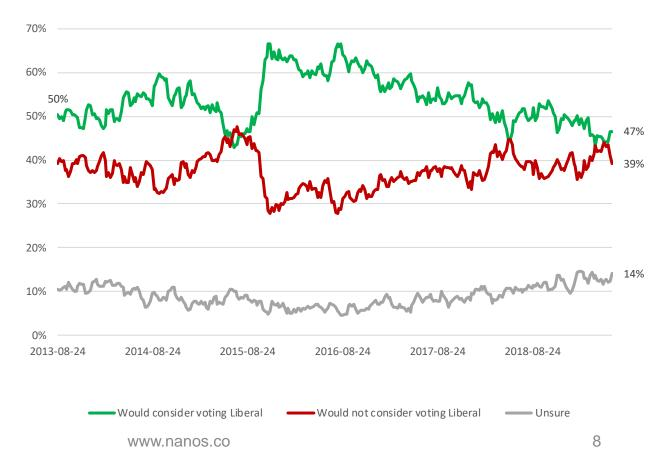
National – Weekly Tracking (Ending June 28, 2019, n=1,000)

Question: For each of the following federal political parties, please tell me if you would consider or not consider voting for it. [RANDOMIZE] Liberal Party

Contact: Nik Nanos

Ottawa: (613) 234-4666 x 237 Washington DC: (202) 697-9924 nnanos@nanosresearch.com





Consider Conservative (n) NA



----- Unsure

9



National – Weekly Tracking (Ending June 28, 2019, n=1,000)

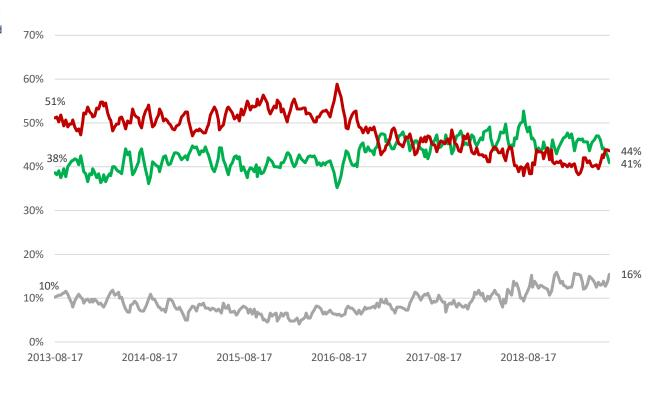
Would consider voting Conservative

www.nanos.co

Question: For each of the following federal political parties, please tell me if you would consider or not consider voting for it. [RANDOMIZE] Conservative Party

Contact: Nik Nanos

Ottawa: (613) 234-4666 x 237 Washington DC: (202) 697-9924 nnanos@nanosresearch.com



Would not consider voting Conservative



Consider NDP

70%





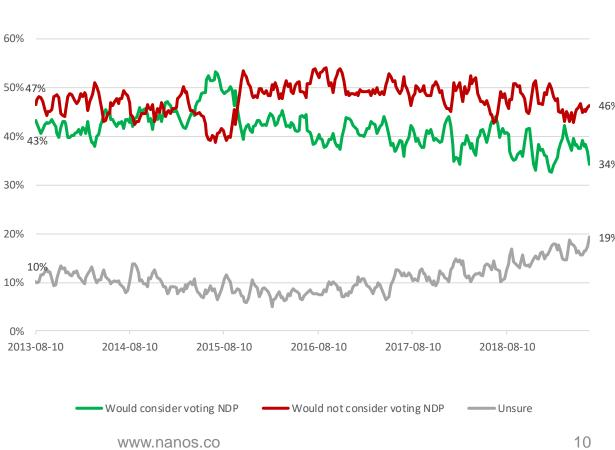
Question: For each of the following federal political parties, please tell me if you would consider or not consider voting for it. [RANDOMIZE] NDP

Contact: Nik Nanos

Ottawa: (613) 234-4666 x 237 Washington DC: (202) 697-9924 nnanos@nanosresearch.com



National - Weekly Tracking (Ending June 28, 2019, n=1,000)



Consider Bloc





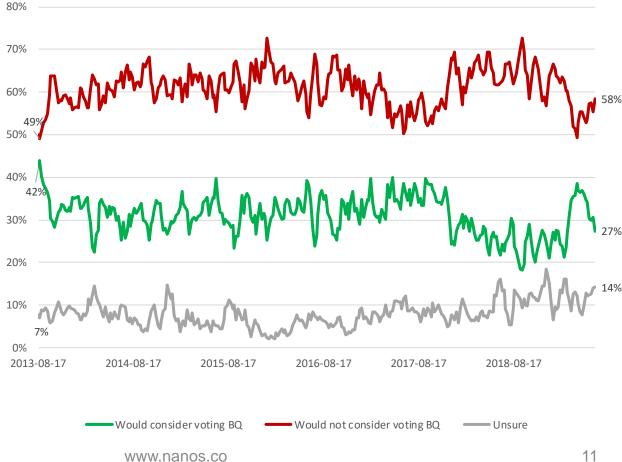
Question: For each of the following federal political parties, please tell me if you would consider or not consider voting for it. [RANDOMIZE] Bloc Québécois

Contact: Nik Nanos

Ottawa: (613) 234-4666 x 237 Washington DC: (202) 697-9924 nnanos@nanosresearch.com







Consider Green





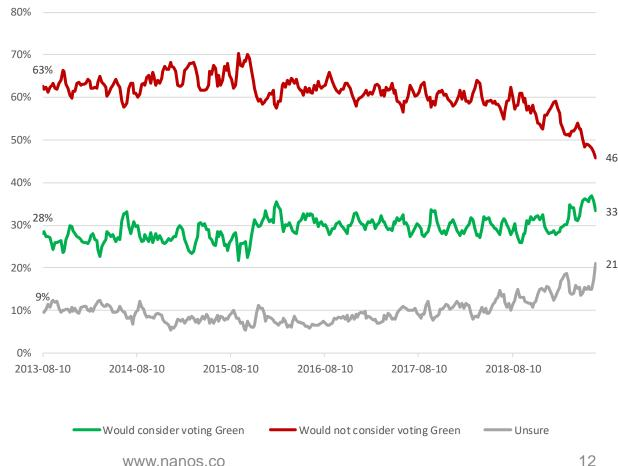
National - Weekly Tracking (Ending June 28, 2019, n=1,000)

Question: For each of the following federal political parties, please tell me if you would consider or not consider voting for it. [RANDOMIZE] Green Party

Contact: Nik Nanos

Ottawa: (613) 234-4666 x 237 Washington DC: (202) 697-9924 nnanos@nanosresearch.com





Consider People's

80%



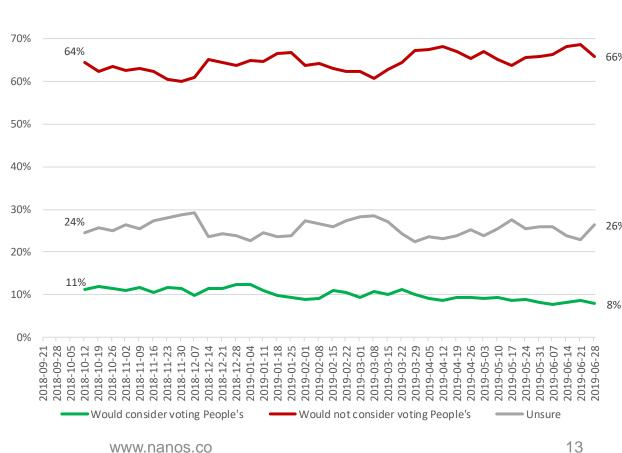


Question: For each of the following federal political parties, please tell me if you would consider or not consider voting for it. [RANDOMIZE] People's Party of Canada

Contact: Nik Nanos

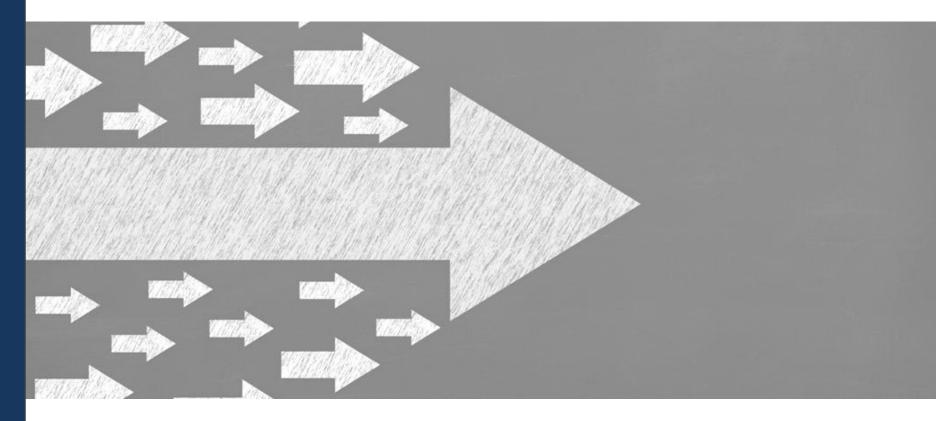
Ottawa: (613) 234-4666 x 237 Washington DC: (202) 697-9924 nnanos@nanosresearch.com

National - Weekly Tracking (Ending June 28, 2019, n=1,000)



Tracking on the Federal Political Leaders

Nanos Weekly Tracking





Winning solutions for decision-makers

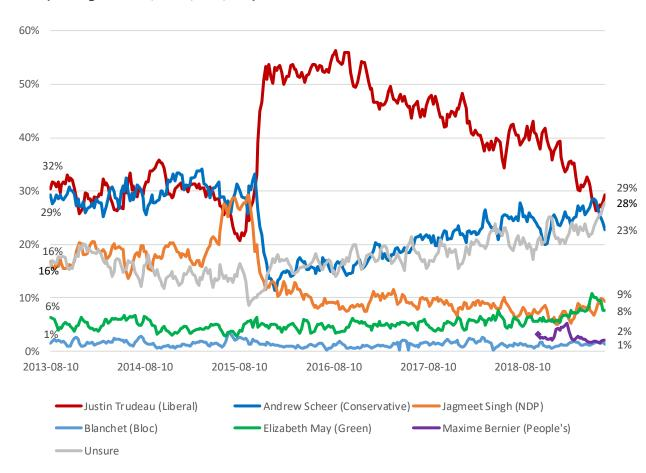


National – Weekly Tracking – Preferred Prime Minister First Ranked Choice (Ending June 28, 2019, n=1,000)

Question: Of the current federal political party leaders, could you please rank your top two current local preferences for Prime Minister? [ROTATE PARTY LEADERS]

Contact: Nik Nanos

Ottawa: (613) 234-4666 x 237 Washington DC: (202) 697-9924 nnanos@nanosresearch.com





Trudeau



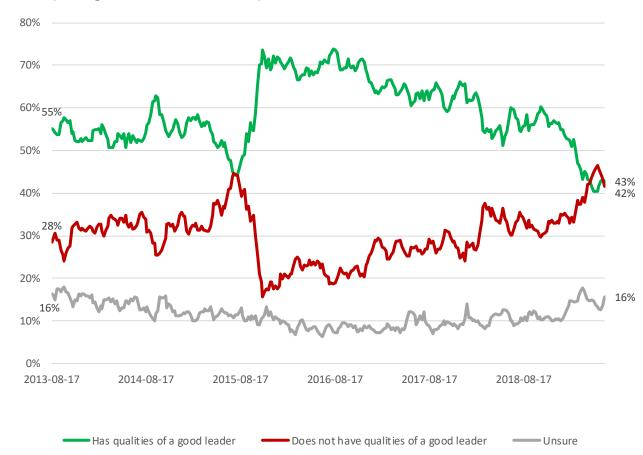
16

Question: For each of the following federal political party leaders, do you think they have do not have the qualities to be a good political leader? [RANDOMIZE] Justin Trudeau

Contact: Nik Nanos

Ottawa: (613) 234-4666 x 237 Washington DC: (202) 697-9924 nnanos@nanosresearch.com

National – Weekly Tracking – Qualities of a Good Political Leader (Ending June 28, 2019, n=1,000)





Scheer



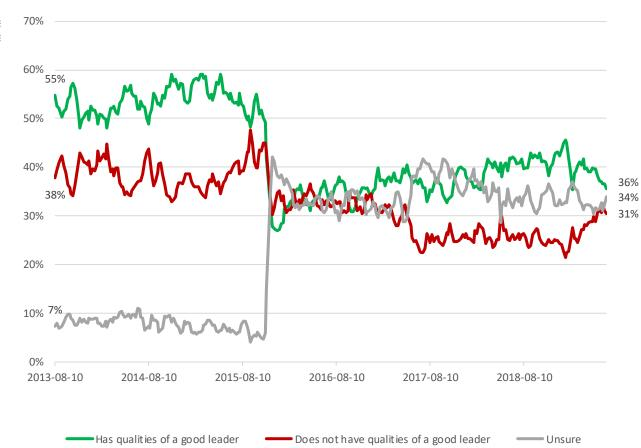
17

Question: For each of the following federal political party leaders, do you think they have do not have the qualities to be a good political leader? [RANDOMIZE] Andrew Scheer.

Contact: Nik Nanos

Ottawa: (613) 234-4666 x 237 Washington DC: (202) 697-9924 nnanos@nanosresearch.com

National – Weekly Tracking – Qualities of a Good Political Leader (Ending June 28, 2019, n=1,000)





Singh

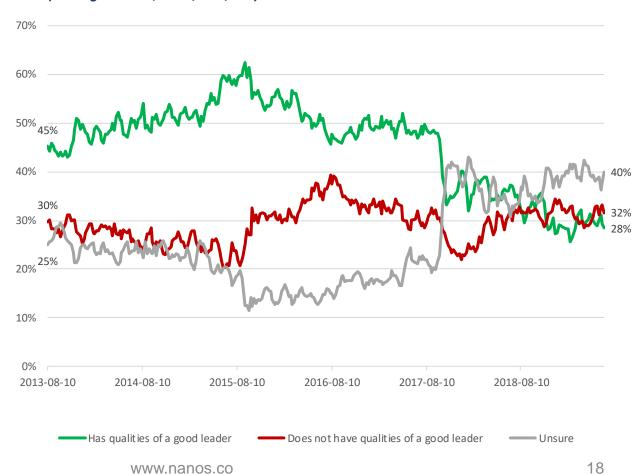
(n) NANOS

Question: For each of the following federal political party leaders, do you think they have or do not have the qualities to be a good political leader? [RANDOMIZE] Jagmeet Singh

Contact: Nik Nanos

Ottawa: (613) 234-4666 x 237 Washington DC: (202) 697-9924 nnanos@nanosresearch.com

National – Weekly Tracking – Qualities of a Good Political Leader (Ending June 28, 2019, n=1,000)





Blanchet



Quebec only – Weekly Tracking – Qualities of a Good Political Leader (Ending June 28, 2019, n=248)

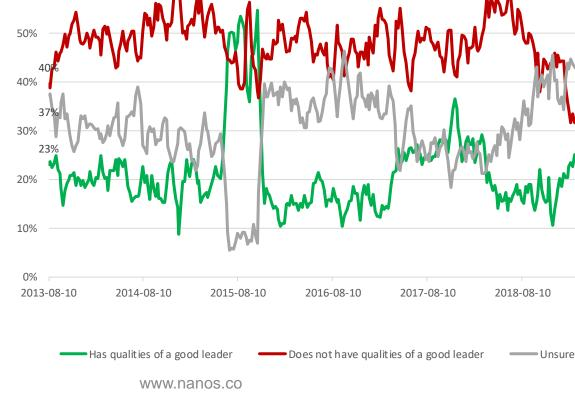
Question: For each of the following federal political party leaders, do you think they have or do not have the qualities to be a good political leader? [RANDOMIZE] Mario Beaulieu (interim leader)/Yves-François Blanchet (newly elected leader).

70%

60%

Contact: Nik Nanos

Ottawa: (613) 234-4666 x 237 Washington DC: (202) 697-9924 nnanos@nanosresearch.com



19

May

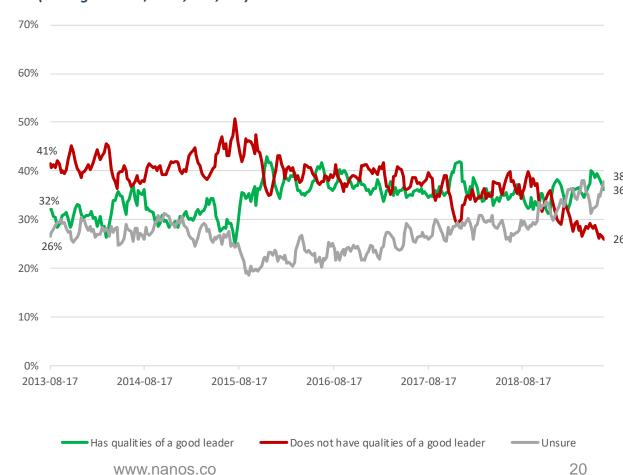


Question: For each of the following federal political party leaders, do you think they have or do not have the qualities to be a good political leader? [RANDOMIZE] Elizabeth May

Contact: Nik Nanos

Ottawa: (613) 234-4666 x 237 Washington DC: (202) 697-9924 nnanos@nanosresearch.com

National – Weekly Tracking – Qualities of a Good Political Leader (Ending June 28, 2019, n=1,000)





Bernier

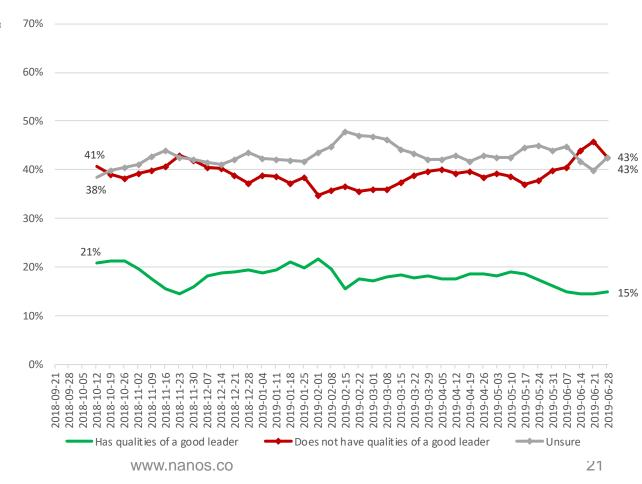


Question: For each of the following federal political party leaders, do you think they have do not have the qualities to be a good political leader? [RANDOMIZE] Maxime Bernier

Contact: Nik Nanos

Ottawa: (613) 234-4666 x 237 Washington DC: (202) 697-9924 nnanos@nanosresearch.com


National – Weekly Tracking – Qualities of a Good Political Leader (Ending June 28, 2019, n=1,000)





Nanos Party Power Index

Nanos Weekly Tracking





Party Power Index

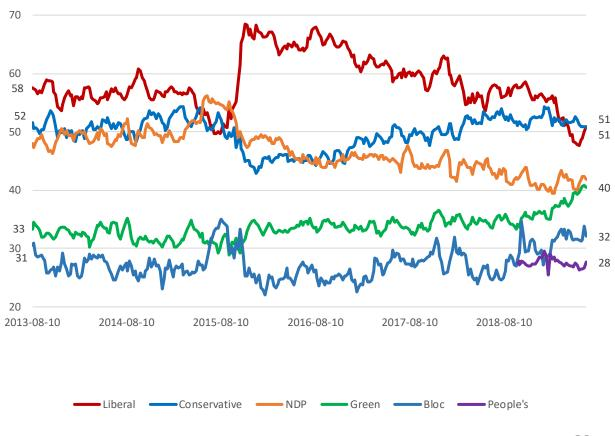


The Nanos Party Power Index Tracking for Canada is based on a composite of the following public opinion measures: the national ballot, which party individuals would consider voting for, the top two choices for Prime Minister, and whether each party leader has good leadership qualities.

Contact: Nik Nanos

Ottawa: (613) 234-4666 x 237 Washington DC: (202) 697-9924 nnanos@nanosresearch.com

Canada Weekly Index Tracking Scores (Ending June 28, 2019, n=1,000)





Methodology

Methodology



The Weekly Nanos Tracking is produced by the Nanos Research Corporation, headquartered in Canada, which operates in Canada and the United States. The data is based on a dual frame (land + cell-lines) random telephone interviews with 1,000 Canadians using a four week rolling average of 250 respondents each week, 18 years of age and over. The random sample of 1,000 respondents may be weighted by age and gender using the latest census information for Canada. The interviews are compiled into a four week rolling average of 1,000 interviews, where each week the oldest group of 250 interviews is dropped and a new group of 250 interviews is added.

A random telephone survey of 1,000 Canadians is accurate ±3.1 percentage points, plus or minus, 19 times out of 20.

Since voters are not actually able to make a choice between elections, it is interesting to think about party strength and support more broadly. The Nanos Party Power Index fills this need by incorporating more information than just current vote preference.

The Nanos Party Power Index is a weekly composite measurement of federal party brands based on four questions about the federal parties and their leadership. The questions include:

- a ballot question that captures the 1st and 2nd vote preferences;
- a measure of whether the respondent would consider voting for the party;
- the 1st and 2nd preferences for Prime Minister of the current federal leaders; and,
- whether the respondent believes each current leader has the quality to be a good leader.

The views of 1,000 respondents are compiled into a diffusion brand index for each party that goes from 0 to 100, where 0 means that the party has no brand strength and 100 means it has maximum brand strength. A score above 50 is an indication of brand strength for the party and its leader at this time. The important factors in this weekly tracking include the direction of the brand strength or weakness and also the brand strength of one federal party relative to another.



Technical Note

Element	Description	Element	Description			
Organization who commissioned the research	Nanos Research	Weighting of Data	The results were weighted by age and gender using the latest Census information (2016) and the sample is geographically stratified to ensure a distribution across all regions of Canada.			
Final Sample Size	1,000 Randomly selected individuals, four week rolling average of 250 interviews a week.		See tables for full weighting disclosure			
Margin of Error	±3.1 percentage points, 19 times out of 20.	Screening	Screening ensured potential respondents did not work in the market research industry, in the advertising industry, in the media or a political party prior to administering the survey to ensure the integrity of the data.			
Mode of Survey	RDD dual frame (land- and cell-lines) telephone survey	Excluded Demographics	Individuals younger than 18 years old; individuals without land or cell lines could not participate.			
Sampling Method Base	The sample included both land- and cell-lines RDD (Random Digit Dialed) across Canada.	Stratification	By age and gender using the latest Census information (2016) and the sample is geographically stratified to be representative of Canada. Smaller areas such as Atlantic Canada were marginally oversampled to allow for a minimum			
Dana amanhina (Cantumal)	Atlantic Canada, Quebec, Ontario, Prairies, British Columbia; Men and Women; 18 years and older.		regional sample.			
Demographics (Captured)	Six digit postal code was used to validate geography.	Estimated Response Rate	Nine percent, consistent with industry norms.			
Demographics (Other)	Age, gender, education, income	Question Order	Question order in the preceding report was asked in the following order – party consideration, unprompted vote preferences, preferred Prime Minister and qualities of a good			
Fieldwork/Validation	Live interviews with live supervision to validate work		political leader.			
Number of Calls/	Maximum of five call backs.	Question Content	This was part of a weekly tracking survey. The preceding module included questions about national issues of concern and ballot preferences and economic confidence.			
Time of Calls	Local time 5:00-9:00 pm, on weekends 12:00- 6:00 pm	Question Wording	The wording of questions is as presented in the report with a randomization of the political leaders for the question involving leader qualities.			
Field Dates	Four week period June 28, 2019	Survey Company	Nanos Research			
Language of Survey	uage of Survey The survey was conducted in both English and French.		Contact Nanos Research for more information or with any concerns or questions.			
Standards	This report meets the standards set forth by ESOMAR and AAPOR.	Contact	http://www.nanosresearch.com Telephone:(613) 234-4666 ext. 237 – Toll Free: (888) 737-5505 ext. 223. Email: info@nanosresearch.com.			



About Nanos

Nanos is one of North America's most trusted research and strategy organizations. Our team of professionals is regularly called upon by senior executives to deliver superior intelligence and market advantage whether it be helping to chart a path forward, managing a reputation or brand risk or understanding the trends that drive success. Services range from traditional telephone surveys, through to elite in-depth interviews, online research and focus groups. Nanos clients range from Fortune 500 companies through to leading advocacy groups interested in understanding and shaping the public landscape. Whether it is understanding your brand or reputation, customer needs and satisfaction, engaging employees or testing new ads or products, Nanos provides insight you can trust.





View our brochure

Nik Nanos FMRIA

Chairman, Nanos Research Group Ottawa (613) 234-4666 ext. 237 Washington DC (202) 697-9924 nnanos@nanosresearch.com



			Region						Ger	der			Age		
			Canada 2019- 06-28	Atlantic	Quebec	Ontario	Prairies	British Columbia	Male	Female	18 to 29	30 to 39	40 to 49	50 to 59	60 plus
Consider Liberal	Total	Unwgt N	1000	100	248	300	200	152	523	477	185	193	185	196	241
		Wgt N	1000	100	248	300	200	152	485	515	197	163	187	189	265
	Yes, would consider	%	46.6												
	No, would not consider	%	39.2						Subscriber	sonly					
	Unsure	%	14.2												

					Region			Gender				Age			
			Canada 2019- 06-28	Atlantic	Quebec	Ontario	Prairies	British Columbia	Male	Female	18 to 29	30 to 39	40 to 49	50 to 59	60 plus
Consider Conservative	Total	Unwgt N	1000	100	248	300	200	152	523	477	185	193	185	196	241
		Wgt N	1000	100	248	300	200	152	485	515	197	163	187	189	265
	Yes, would consider	%	40.8												
	No, would not consider	%	43.6						Subscriber	s only					
	Unsure	%	15.5												



					Reg	ion			Gen	nder			Age		
			Canada 2019- 06-28	Atlantic	Quebec	Ontario	Prairies	British Columbia	Male	Female	18 to 29	30 to 39	40 to 49	50 to 59	60 plus
Consider NDP	Total	Unwgt N	1000	100	248	300	200	152	523	477	185	193	185	196	241
		Wgt N	1000	100	248	300	200	152	485	515	197	163	187	189	265
	Yes, would consider	%	34.3												
	No, would not consider	%	46.3						Subscribers	s only					
	Unsure	%	19.3												

			Region	Gender				Age		
			Quebec	Male	Female	18 to 29	30 to 39	40 to 49	50 to 59	60 plus
Consider Bloc	Total	Unwgt N	248	118	130	51	46	32	51	68
		Wgt N	248	120	128	46	40	45	48	69
	Yes, would consider	%	27.4							
	No, would not consider	%	58.3				Subscribers o	nly		
	Unsure	%	14.2							



					Reg	ion			Gen	der			Age		
			Canada 2019- 06-28	Atlantic	Quebec	Ontario	Prairies	British Columbia	Male	Female	18 to 29	30 to 39	40 to 49	50 to 59	60 plus
Consider Green	Total	Unwgt N	1000	100	248	300	200	152	523	477	185	193	185	196	241
		Wgt N	1000	100	248	300	200	152	485	515	197	163	187	189	265
	Yes, would consider	%	33.3												
	No, would not consider	%	45.9						Subscribers	only					
	Unsure	%	20.9												
					Reg	ion			Gen	der			Age		
			Canada 2019- 06-28	Atlantic	Quebec	Ontario	Prairies	British Columbia	Male	Female	18 to 29	30 to 39	40 to 49	50 to 59	60 plus
Consider Peoples	Total	Unwgt N	1000	100	248	300	200	152	523	477	185	193	185	196	241
		Wgt N	1000	100	248	300	200	152	485	515	197	163	187	189	265
	Yes, would consider	%	7.8												

Subscribers only

No, would not consider

%

Unsure

65.9

26.3



			Region						Gen	ıder			Age		
			Canada 2019- 06-28	Atlantic	Quebec	Ontario	Prairies	British Columbia	Male	Female	18 to 29	30 to 39	40 to 49	50 to 59	60 plus
Ballot	Total	Unwgt N	822	79	197	258	164	124	437	385	137	160	157	164	204
		Wgt N	818	78	196	258	163	122	405	412	140	136	159	158	224
	Liberal	%	34.5												
	Conservative	%	31.7												
	NDP	%	16.5												
	Bloc	%	4.6						Subscribers	sonly					
	Green	%	9.8												
	Peoples	%	0.9												
	Other	%	1.9												



					Reg	ion			Gen	der			Age		
			Canada 2019- 06-28	Atlantic	Quebec	Ontario	Prairies	British Columbia	Male	Female	18 to 29	30 to 39	40 to 49	50 to 59	60 plus
First ranked Preferred Prime Minister	Total	Unwgt N Wgt N	1000 1000	100 100	248 248	300 300	200 200	152 152	523 485	477 515	185 197	193 163	185 187	196 189	241 265
		_		100	240	300	200	132	465	313	197	103	167	103	203
	Justin Trudeau	%	29.2												
	Andrew Scheer	%	22.7												
	Jagmeet Singh	%	9.3												
	Yves-François Blanchet	%	1.3						Subscribers	only					
	Elizabeth May	%	7.6												
	Maxime Bernier	%	2.1												
	Unsure	%	27.8												

				Region					Gender					Age		
			Canada 2019- 06-28	Atlantic	Quebec	Ontario	Prairies	British Columbia	Male	Female	18 to 29	30 to 39	40 to 49	50 to 59	60 plus	
Justin Trudeau	Total	Unwgt N	1000	100	248	300	200	152	523	477	185	193	185	196	241	
		Wgt N	1000	100	248	300	200	152	485	515	197	163	187	189	265	
	Have	%	42.7													
	Not have	%	41.6						Subscribers	only						
	Unsure	%	15.7	15.7												



					Reg	ion			Gender						
			Canada 2019- 06-28	Atlantic	Quebec	Ontario	Prairies	British Columbia	Male	Female	18 to 29	30 to 39	40 to 49	50 to 59	60 plus
Andrew Scheer	Total	Unwgt N	1000	100	248	300	200	152	523	477	185	193	185	196	241
		Wgt N	1000	100	248	300	200	152	485	515	197	163	187	189	265
	Have	%	35.6												
	Not have	%	30.5						Subscribers	only					
	Unsure	%	33.9												
					Reg	ion				Age					
			Canada 2019- 06-28	Atlantic	Quebec	Ontario	Prairies	British Columbia	Male	Female	18 to 29	30 to 39	40 to 49	50 to 59	60 plus
Jagmeet Singh	Total	Unwgt N	1000	100	248	300	200	152	523	477	185	193	185	196	241
		Wgt N	1000	100	248	300	200	152	485	515	197	163	187	189	265
	Have	%	28.4												

Subscribers only

31.6

40.0

Not have

Unsure



		-	Region		Gen	ider	Age						
			Quebec	Male	Female	18 to 29	30 to 39	40 to 49	50 to 59	60 plus			
Yves-François Blanchet	Total	Unwgt N	248	118	130	51	46	32	51	68			
		Wgt N	248	120	128	46	40	45	48	69			
	Have	%	29.5										
	Not have	%	32.2				Subscribers o	nly					
	Unsure	%	38.4										

					Reg		Age								
			Canada 2019- 06-28	Atlantic	Quebec	Ontario	Prairies	British Columbia	Male	Female	18 to 29	30 to 39	40 to 49	50 to 59	60 plus
Elizabeth May	Total	Unwgt N	1000	100	248	300	200	152	523	477	185	193	185	196	241
		Wgt N	1000	100	248	300	200	152	485	515	197	163	187	189	265
	Have	%	36.1												
	Not have	%	26.0						Subscriber	s only					
	Unsure	%	37.9												



					Reg	ion			Age						
			Canada 2019- 06-28	Atlantic	Quebec	Ontario	Prairies	British Columbia	Male	Female	18 to 29	30 to 39	40 to 49	50 to 59	60 plus
Maxime Bernier	Total	Unwgt N	1000	100	248	300	200	152	523	477	185	193	185	196	241
		Wgt N	1000	100	248	300	200	152	485	515	197	163	187	189	265
	Have	%	14.8												
	Not have	%	42.6						Subscribers	s only					
	Unsure	%	42.6												