Although there is sympathy for the children of ISIS fighters, a majority of Canadians agree or somewhat agree that any adult who travelled to the Middle East to join ISIS or went to live in ISIS controlled lands should lose their Canadian citizenship

National survey released July, 2019 Project 2019-1463







### **SUMMARY**







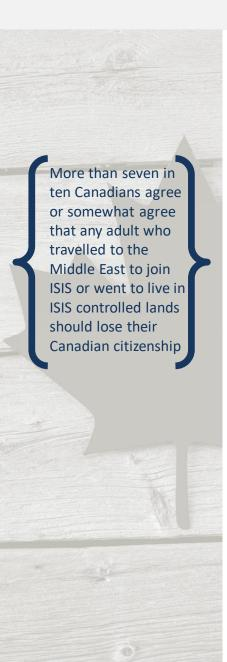
Canadians are overall more sympathetic to orphans of ISIS fighters than with wives of ISIS fighters or adults who travelled to the Middle East to join ISIS. A majority support or somewhat support bringing orphaned children of ISIS fighters with Canadian citizenship back to Canada and the federal government providing care and financial assistance to returned orphans if there was no one to look after them. On the other hand, a majority of Canadians agree or somewhat agree that any adult who travelled to the Middle East to join ISIS or went to live in ISIS controlled lands should lose their Canadian citizenship and somewhat disagree or disagree that Canadian women who travelled to be with ISIS fighter husbands should be allowed to return to Canada if their partner had been killed.

- Canadians most often say Canada does a very good or good job at screening people who want to be Canadian citizens Just under half of Canadians think Canada does a very good (14%) or good job (34%) at screening people who want to be Canadian citizens, while 24 per cent think it does an average job, and one in four think it does a poor (15%) or very poor job (nine per cent) at screening people. Five per cent are unsure. Residents of Atlantic Canada are more likely to say Canada does a very good (22%) or good job (39%) compared to residents of the Prairies (14% very good; 25% good).
- Nearly six in ten Canadians support or somewhat support bringing orphaned children of ISIS fighters with Canadian citizenship back to Canada A majority of Canadians support (30%) or somewhat support (29%) bringing orphaned children of ISIS fighters with Canadian citizenship back to Canada, while more than one in three somewhat oppose (13%) or oppose this (23%). Five per cent are unsure.
- A majority of Canadians support or somewhat support the federal government providing care and financial assistance to returned orphans if there was no one to look after them Almost six in ten Canadians support (29%) or somewhat support (31%) the Canadian government providing care and financial assistance to returned orphans, if there were no relatives available to look after the children in Canada. Thirteen per cent somewhat oppose this, while 23 per cent oppose it. Six per cent are unsure.

#### **SUMMARY**







- Two in three Canadians disagree or somewhat disagree that Canadian women who travelled to be with ISIS fighter husbands should be allowed to return to Canada if their partner had been killed A majority of Canadians disagree (46%) or somewhat disagree (20%) that Canadian women who travelled to be with their ISIS fighter husband should be allowed to return to Canada if their partner had been killed, while three in ten agree (14%) or somewhat agree (16%) with this. Four per cent are unsure.
- More than seven in ten Canadians agree or somewhat agree that any adult who travelled to the Middle East to join ISIS or went to live in ISIS controlled lands should lose their Canadian citizenship A majority of Canadians agree (55%) or somewhat agree (19%) that any adult who travelled to the Middle East to join ISIS or went with a family member to live in the former ISIS controlled lands should lose their Canadian citizenship, while just over two in ten somewhat disagree (10%) or disagree (12%) with this. Four per cent are unsure.

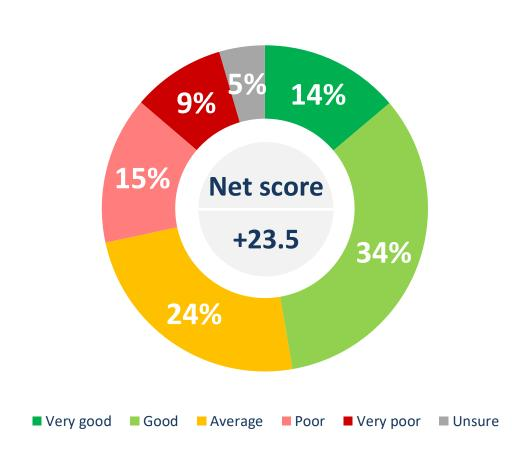
Nanos conducted an RDD dual frame (land- and cell-lines) hybrid telephone and online random survey of 1,000 Canadians, 18 years of age or older, between June  $29^{th}$  and July  $4^{th}$ , 2019 as part of an omnibus survey. Participants were randomly recruited by telephone using live agents and administered a survey online. The margin of error for this survey is  $\pm 3.1$  percentage points, 19 times out of 20.

This study was commissioned by CTV News and the research was conducted by Nanos Research.

## Screening people who want to be a Canadian Citizen







	Very good/ good
Atlantic (n=100)	60.5%
Quebec (n=250)	47.1%
Ontario (n=300)	50.5%
Prairies (n=200)	38.7%
British Columbia (n=150)	44.0%
Male (n=521)	43.6%
Female (n=479)	50.8%
18 to 34 (n=269)	46.5%
35 to 54 (n=421)	45.7%
55 plus (n=310)	49.2%

<sup>\*</sup>Weighted to the true population proportion.

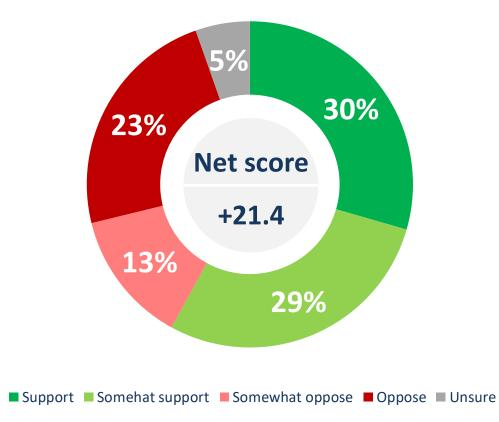
**QUESTION** – Do you think Canada does a very good, good, average, poor or very poor job at screening people who want to be Canadian citizens?

<sup>\*</sup>Charts may not add up to 100 due to rounding.

## Support for bringing orphaned children of ISIS fighters back to Canada







	Support/ somewhat support
Atlantic (n=100)	66.5%
Quebec (n=250)	57.7%
Ontario (n=300)	59.1%
Prairies (n=200)	52.8%
British Columbia (n=150)	57.4%
Male (n=521)	54.5%
Female (n=479)	61.3%
18 to 34 (n=269)	56.4%
35 to 54 (n=421)	57.6%
55 plus (n=310)	59.4%

<sup>\*</sup>Weighted to the true population proportion.

**QUESTION** – As you may know, some people who left their home country to fight with ISIS, which the UN has designated as a terrorist organization, have died and left orphaned children and/ or spouses who would like to return to their home country. Do you support, somewhat support, somewhat oppose, or oppose each of the following?

Bringing orphaned children of ISIS fighters with Canadian citizenship back to Canada?

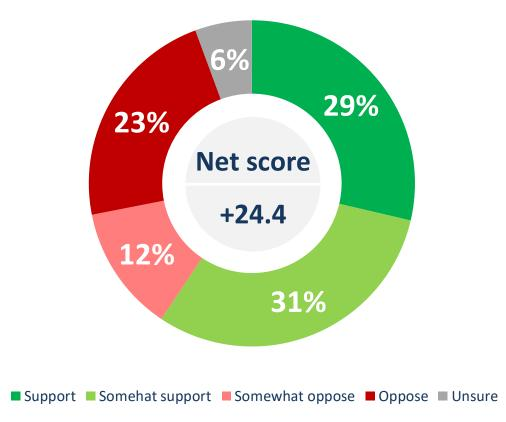
<sup>\*</sup>Charts may not add up to 100 due to rounding.

# Support for providing care to returned orphans with no relatives





Support/



	somewhat support
Atlantic (n=100)	64.2%
Quebec (n=250)	59.9%
Ontario (n=300)	60.7%
Prairies (n=200)	54.8%
British Columbia (n=150)	59.0%
Male (n=521)	55.8%
Female (n=479)	62.9%
18 to 34 (n=269)	62.2%
35 to 54 (n=421)	57.1%
55 plus (n=310)	59.4%

<sup>\*</sup>Weighted to the true population proportion.

**QUESTION** – As you may know, some people who left their home country to fight with ISIS, which the UN has designated as a terrorist organization, have died and left orphaned children and/ or spouses who would like to return to their home country. Do you support, somewhat support, somewhat oppose, or oppose each of the following?

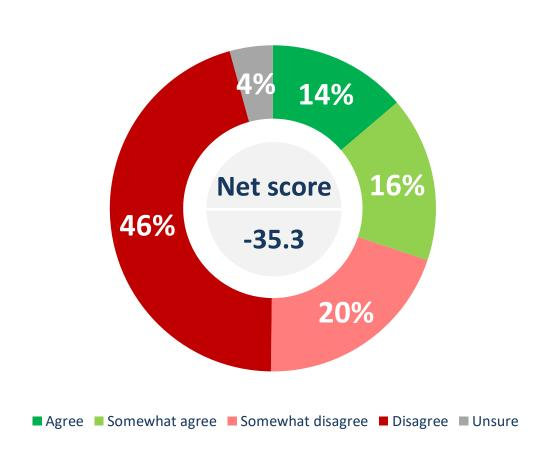
The Canadian government providing care and financial assistance to returned orphans, if there were no relatives available to look after the children in Canada?

<sup>\*</sup>Charts may not add up to 100 due to rounding.

## Canadian women returning to Canada after partner has been killed







	Somewhat disagree/ Disagree
Atlantic (n=100)	60.4%
Quebec (n=250)	64.8%
Ontario (n=300)	68.7%
Prairies (n=200)	66.6%
British Columbia (n=150)	62.6%
Male (n=521)	67.5%
Female (n=479)	63.7%
18 to 34 (n=269)	64.2%
35 to 54 (n=421)	69.4%
55 plus (n=310)	63.1%

<sup>\*</sup>Weighted to the true population proportion.

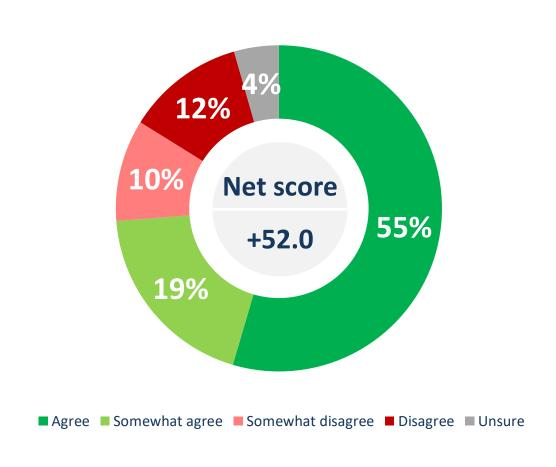
**QUESTION** – Do you agree, somewhat agree, somewhat disagree or disagree with each of the following? Canadian women who travelled to be with their ISIS fighter husband should be allowed to return to Canada if their partner had been killed.

<sup>\*</sup>Charts may not add up to 100 due to rounding.

## Adults who traveled to join ISIS losing their Canadian Citizenship







	Support/ somewhat support
Atlantic (n=100)	63.1%
Quebec (n=250)	74.8%
Ontario (n=300)	76.5%
Prairies (n=200)	74.3%
British Columbia (n=150)	72.9%
Male (n=521)	73.7%
Female (n=479)	73.7%
18 to 34 (n=269)	68.7%
35 to 54 (n=421)	77.5%
55 plus (n=310)	74.0%

<sup>\*</sup>Weighted to the true population proportion.

**QUESTION** – Do you agree, somewhat agree, somewhat disagree or disagree with each of the following? Any adult who travelled to the Middle East to join ISIS or went with a family member to live in the former ISIS controlled lands should lose their Canadian citizenship.

<sup>\*</sup>Charts may not add up to 100 due to rounding.

### **METHODOLOGY**







### **METHODOLOGY**





Nanos conducted an RDD dual frame (land- and cell-lines) hybrid telephone and online random survey of 1,000 Canadians, 18 years of age or older, between June 29<sup>th</sup> and July 4<sup>th</sup>, 2019 as part of an omnibus survey. Participants were randomly recruited by telephone using live agents and administered a survey online. The sample included both land- and cell-lines across Canada. The results were statistically checked and weighted by age and gender using the latest Census information and the sample is geographically stratified to be representative of Canada.

Individuals randomly called using random digit dialling with a maximum of five call backs.

The margin of error for this survey is  $\pm 3.1$  percentage points, 19 times out of 20.

This study was commissioned by CTV News and the research was conducted by Nanos Research.

Note: Charts may not add up to 100 due to rounding.

### **TECHNICAL NOTE**





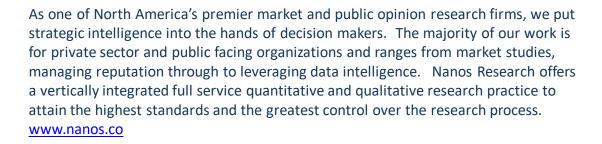
Element	Description	Element	Description					
Organization who commissioned the research	CTV News	Weighting of Data	The results were weighted by age and gender using the latest Census information (2016) and the sample is geographically stratified to ensure a distribution across all regions of Canada. See tables for full weighting disclosure					
Final Sample Size	1,000 Randomly selected individuals.		Screening ensured potential respondents did not work in the					
Margin of Error	±3.1 percentage points, 19 times out of 20.	Screening	market research industry, in the advertising industry, in the media or a political party prior to administering the survey to ensure the integrity of the data.					
Mode of Survey	RDD dual frame (land- and cell-lines) hybrid telephone and online omnibus survey	Excluded Demographics	Individuals younger than 18 years old; individuals withoutland or cell lines, and individuals without internet access could not					
	The sample included both land-and cell-lines RDD	3 30 47	participate.					
Sampling Method Base	(Random Digit Dialed) across Canada.	Stratification	By age and gender using the latest Census information (2016) the sample is geographically stratified to be representative of Canada. Smaller areas such as Atlantic Canada were marginally appropriate allow for a minimum regional cample.					
Demographics (Captured)	Atlantic Canada, Quebec, Ontario, Prairies, British Columbia; Men and Women; 18 years and older.		oversampled to allow for a minimum regional sample.					
Demographics (captured)	Six digit postal code was used to validate geography.	Estimated Response Rate	11 percent, consistent with industry norms.					
Fieldwork/Validation	Individuals were recruited using live interviews with live supervision to validate work, the research questions were administered online	Question Order	Question order in the preceding report reflects the order in which they appeared in the original questionnaire.					
Number of Calls	Maximum of five call backs.	Question Content	This was module one of an omnibus survey.					
Time of Calls	Individuals were called between 12-5:30 pm and 6:30-		· ·					
Time or cans	9:30pm local time for the respondent.	Question Wording	The questions in the preceding report are written exactly as they were asked to individuals.					
Field Dates	June 29 <sup>th</sup> to July 4 <sup>th</sup> , 2019.		were asked to mulviduals.					
		Survey Company	Nanos Research					
Language of Survey	The survey was conducted in both English and French.		Contact Nanos Research for more information or with any concerns or questions.					
Standards	This report exceeds the standards set forth by CRIC, ESOMAR and AAPOR.	Contact	http://www.nanos.co Telephone:(613) 234-4666 ext. 237 Email: info@nanosresearch.com.					

#### **ABOUT NANOS**











A public relations consultancy for executives and organizations with images to create, issues to manage, relationships to build, and reputations to protect in a digitally disrupted era. We serve senior leaders with PR counsel that is both strategic and social, informed by a deep understanding of analytics, content, communities, media, sustainability and technology. <a href="https://www.signaleadership.com">www.signaleadership.com</a>

### nanos dimap analytika

**(7)** NANOS

dimap

This international joint venture between <u>dimap</u> and <u>Nanos</u> brings together top research and data experts from North American and Europe to deliver exceptional data intelligence to clients. The team offers data intelligence services ranging from demographic and sentiment microtargeting; consumer sentiment identification and decision conversion; and, data analytics and profiling for consumer persuasion. <a href="https://www.nanosdimap.com">www.nanosdimap.com</a>


NANOS RUTHERFORD McKAY & Co.

NRM is an affiliate of Nanos Research and Rutherford McKay Associates. Our service offerings are based on decades of professional experience and extensive research and include public acceptance and engagement, communications audits, and narrative development. <a href="https://www.nrmpublicaffairs.com">www.nrmpublicaffairs.com</a>

## **TABULATIONS**







#### 2019-1463 - CTV/Nanos Survey - Canadian Citizenship - STAT SHEET

		-			Reg	gion			Gender			Age	
			Canada 2019-06	Atlantic	Quebec	Ontario	Prairies	British Columbia	Male	Female	18 to 34	35 to 54	55 plus
Question - Do you think Canada does a	Total	Unwgt N	1000	100	250	300	200	150	521	479	269	421	310
very good, good, average, poor or very		Wgt N	1000	100	250	300	200	150	491	509	271	340	389
poor job at screening people who want to	Very good	%	13.8	21.5	9.1	16.4	13.9	11.5	14.8	12.9	15.1	12.3	14.3
be Canadian citizens?	Good	%	33.5	39.0	38.0	34.1	24.8	32.5	28.8	37.9	31.4	33.4	34.9
	Average	%	24.3	13.9	29.0	22.3	23.2	29.1	24.4	24.3	25.0	28.1	20.6
	Poor	%	14.6	11.9	12.6	13.5	19.5	15.7	16.2	13.1	15.3	13.8	14.9
	Very poor	%	9.2	4.7	7.5	9.0	15.5	7.2	11.8	6.7	8.5	8.4	10.4
	Unsure	%	4.5	9.0	3.9	4.7	3.1	4.1	3.9	5.1	4.6	4.0	5.0

#### Do you support, somewhat support, somewhat oppose, or oppose each of the following?

		-	Region							nder	Age		
			Canada 2019-06	Atlantic	Quebec	Ontario	Prairies	British Columbia	Male	Female	18 to 34	35 to 54	55 plus
Question - Bringing orphaned children of	Total	Unwgt N	1000	100	250	300	200	150	521	479	269	421	310
ISIS fighters with Canadian citizenship		Wgt N	1000	100	250	300	200	150	491	509	271	340	389
back to Canada?	Support	%	29.5	38.4	24.9	31.1	27.9	30.0	28.5	30.4	32.7	27.8	28.6
	Somewhat support	%	28.5	28.1	32.8	28.0	24.9	27.4	26.0	30.9	23.7	29.8	30.8
	Somewhat oppose	%	13.2	17.3	13.9	11.4	12.4	13.9	13.3	13.1	14.6	11.0	14.2
	Oppose	%	23.4	11.6	21.6	25.2	29.6	22.7	28.1	18.9	24.2	24.9	21.6
	Unsure	%	5.4	4.6	6.9	4.3	5.2	5.9	4.0	6.7	4.9	6.5	4.8

#### 2019-1463 - CTV/Nanos Survey - Canadian Citizenship - STAT SHEET

Do you support, somewhat support, somewhat oppose, or oppose each of the following?

		-		Region					Gender			Age	
			Canada 2019-06	Atlantic	Quebec	Ontario	Prairies	British Columbia	Male	Female	18 to 34	35 to 54	55 plus
Question - The Canadian government	Total	Unwgt N	1000	100	250	300	200	150	521	479	269	421	310
providing care and financial assistance to returned orphans, if		Wgt N	1000	100	250	300	200	150	491	509	271	340	389
there were no relatives available to ook after the children	Support	%	28.7	31.1	25.7	30.3	27.0	31.1	27.2	30.1	32.9	27.2	27.0
in Canada?	Somewhat support	%	30.7	33.1	34.2	30.4	27.8	27.9	28.6	32.8	29.3	29.9	32.4
	Somewhat oppose	%	12.5	16.6	14.8	10.0	11.4	12.8	13.7	11.5	10.5	12.7	13.8
	Oppose	%	22.5	14.8	18.1	24.9	28.7	21.7	27.5	17.6	22.4	23.5	21.6
	Unsure	%	5.6	4.5	7.2	4.5	5.2	6.6	3.1	8.1	4.9	6.8	5.2

#### Do you support, somewhat support, somewhat oppose, or oppose each of the following?

				Region							Gender		
			Canada 2019-06	Atlantic	Quebec	Ontario	Prairies	British Columbia	Male	Female	18 to 34	35 to 54	55 plus
Question - Canadian women who travelled	Total	Unwgt N	1000	100	250	300	200	150	521	479	269	421	310
to be with their ISIS fighter husband		Wgt N	1000	100	250	300	200	150	491	509	271	340	389
should be allowed to return to Canada if	Agree	%	13.8	17.2	11.9	14.0	12.1	16.3	14.5	13.1	15.4	11.6	14.5
their partner had been killed.	Somewhat agree	%	16.4	13.0	18.4	13.7	17.8	19.0	15.6	17.2	16.7	13.9	18.4
	Somewhat disagree	%	20.0	16.2	27.6	18.2	16.7	18.0	16.8	23.1	22.1	20.0	18.6
	Disagree	%	45.5	44.2	37.2	50.5	49.9	44.6	50.7	40.6	42.1	49.4	44.5
	Unsure	%	4.3	9.4	4.9	3.6	3.5	2.1	2.5	6.0	3.7	5.0	4.0

#### 2019-1463 - CTV/Nanos Survey - Canadian Citizenship - STAT SHEET

Do you support, somewhat support, somewhat oppose, or oppose each of the following?

					Reg	gion			Gender			Age	
			Canada 2019-06	Atlantic	Quebec	Ontario	Prairies	British Columbia	Male	Female	18 to 34	35 to 54	55 plus
Question - Any adult who travelled to the	Total	Unwgt N	1000	100	250	300	200	150	521	479	269	421	310
Middle East to join ISIS or went with a family		Wgt N	1000	100	250	300	200	150	491	509	271	340	389
member to live in the former ISIS controlled lands should lose their	Agree	%	54.6	48.8	48.8	59.6	58.7	52.4	58.4	50.8	49.2	55.4	57.6
Canadian citizenship.	Somewhat agree	%	19.2	14.3	26.0	16.9	15.6	20.5	15.3	22.9	19.5	22.1	16.4
	Somewhat disagree	%	10.1	10.8	11.2	8.0	11.8	9.4	7.7	12.4	13.0	6.9	10.8
	Disagree	%	11.7	16.6	10.0	11.2	10.1	14.6	15.4	8.2	14.5	11.0	10.3
	Unsure	%	4.4	9.6	3.9	4.3	3.9	3.0	3.2	5.6	3.8	4.5	4.8