
#### Canadians split on whether SNC Lavalin is a legal or political issue – West leans toward legal issue, East leans toward political issue

National survey released April, 2019 Project 2019-1397





#### **SUMMARY**

NEWS D NANOS

Western Canadians more likely to say SNC Lavalin is a legal issue, Eastern Canadians more likely to say it is a political issue Although Canadians are split on whether the SNC Lavalin controversy constitutes primarily a legal issue or a political issue, Western Canadians are more likely to consider it primarily a legal issue and Eastern Canadians are more likely to consider it a political issue.

- **Canadians are split on whether the SNC Lavalin controversy is a legal or a political issue** Just under half of Canadian say that the SNC Lavalin controversy involving cabinet minister resignations is primarily a serious legal issue of attempted interference in justice, while the same number say it is primarily a political issue involving the former cabinet ministers and the Prime Minister (46% respectively). Eight per cent are unsure.
- Western Canadians lean toward it being a legal issue, Eastern Canadians lean toward it being a political issue Western Canadians are more likely to consider the SNC Lavalin controversy primarily a legal issue (59% in the Prairies, 54% in British Columbia), while Canadians from the Eastern side of the country are more likely to say it is primarily a political issue (56% in Quebec, 55% in the Atlantic).

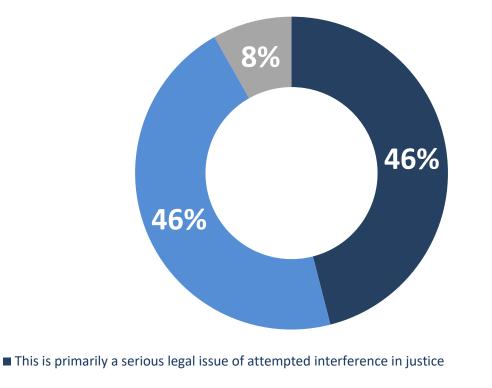
These observations are based on an RDD dual frame (land- and cell-lines) hybrid telephone and online random survey of 1,000 Canadians, 18 years of age or older, conducted between March 29<sup>th</sup> and April 1<sup>st</sup>, 2019 as part of an omnibus survey. Participants were randomly recruited by telephone using live agents and administered a survey online. The sample included both land- and cell-lines across Canada. The margin of error for a random survey of 1,000 Canadians is  $\pm 3.1$  percentage points, 19 times out of 20.

This study was commissioned by CTV News and the research was conducted by Nanos Research.

## Views on the SNC Lavalin controversy



Legal



This is primarily a political issue involving the former cabinet ministers and the Prime Minister

	issue	issue
Atlantic (n=100)	37.1%	54.5%
Quebec (n=250)	36.2%	56.2%
Ontario (n=300)	44.5%	48.0%
Prairies (n=200)	58.6%	31.9%
British Columbia (n=150)	54.3%	36.6%
Male (n=517)	50.6%	43.8%
Female (n=483)	41.6%	47.7%
18 to 34 (n=259)	47.9%	38.5%
35 to 54 (n=453)	51.1%	40.2%
55 plus (n=288)	40.2%	55.7%

\*Weighted to the true population proportion. \*Charts may not add up to 100 due to rounding.

Unsure

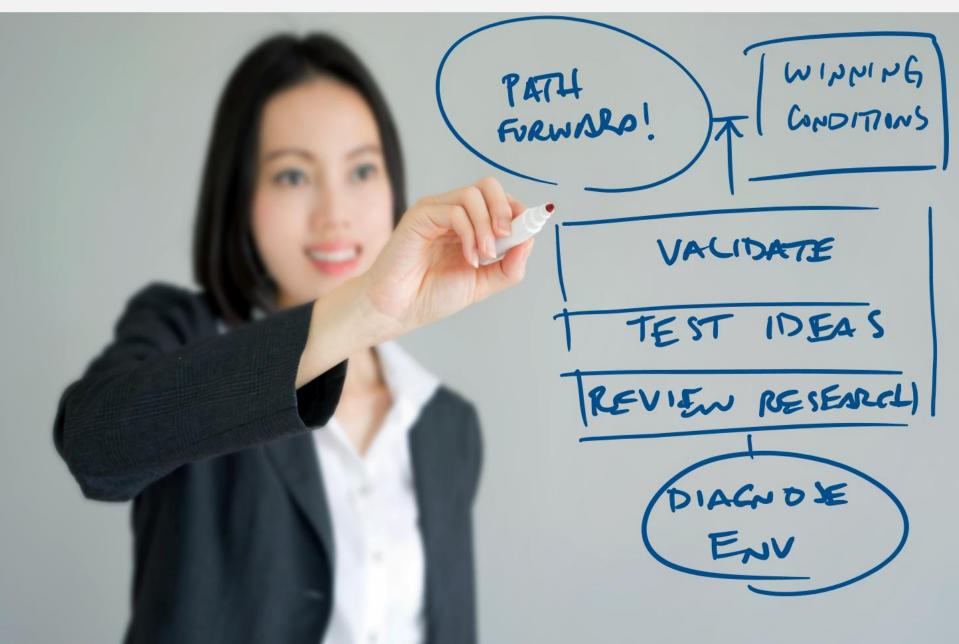
**QUESTION** – As you may have heard, there has been a controversy surrounding Prime Minister Trudeau, and the resignations of former cabinet ministers Jody Wilson Raybould and Jane Philpott. The resignations relate to claims that inappropriate pressure was put on the former Justice Minister because of the Prime Minister's concern about jobs at a Canadian company known as SNC Lavalin. Which of the following statements best describes your views on the situation? [RANDOMIZE]

Source: Nanos Research, RDD dual frame hybrid telephone and online random survey, March 29<sup>th</sup> to April 1<sup>st</sup>, 2019, n=1000, accurate 3.1 percentage points plus or minus, 19 times out of 20.

**Political** 







#### **METHODOLOGY**



Nanos conducted an RDD dual frame (land- and cell-lines) hybrid telephone and online random survey of 1,000 Canadians, 18 years of age or older, between March 29<sup>th</sup> and April 1<sup>st</sup>, 2019 as part of an omnibus survey. Participants were randomly recruited by telephone using live agents and administered a survey online. The sample included both land- and cell-lines across Canada. The results were statistically checked and weighted by age and gender using the latest Census information and the sample is geographically stratified to be representative of Canada.

Individuals randomly called using random digit dialling with a maximum of five call backs.

The margin of error for a random survey of 1,000 Canadians is  $\pm 3.1$  percentage points, 19 times out of 20.

This study was commissioned by CTV News and the research was conducted by Nanos Research.

Note: Charts may not add up to 100 due to rounding.

This is one report of two.

#### **TECHNICAL NOTE**



Element	Description	Element	Description				
Organization who commissioned the research	CTV News	Weighting of Data	The results were weighted by age and gender using the latest Census information (2016) and the sample is geographically stratified to ensure a distribution across all regions of Canada. See tables for full weighting disclosure				
Final Sample Size	1000 Randomly selected individuals.		Screening ensured potential respondents did not work in the				
Margin of Error	±3.1 percentage points, 19 times out of 20.	Screening	market research industry, in the advertising industry, in the media or a political party prior to administering the survey to ensure the integrity of the data.				
Mode of Survey	RDD dual frame (land- and cell-lines) hybrid telephone and online omnibus survey	Excluded Demographics	Individuals younger than 18 years old; individuals without land or cell lines, and individuals without internet access could not				
	The sample included both land- and cell-lines RDD		participate.				
Sampling Method Base	(Random Digit Dialed) across Canada.	Stratification	By age and gender using the latest Census information (2016) and the sample is geographically stratified to be representative of Canada. Smaller areas such as Atlantic Canada were marginally				
Demographics (Captured)	Atlantic Canada, Quebec, Ontario, Prairies, British Columbia; Men and Women; 18 years and older. Six digit postal code was used to validate geography.		oversampled to allow for a minimum regional sample.				
		Estimated Response Rate	Twelve percent, consistent with industry norms.				
Fieldwork/Validation	Individuals were recruited using live interviews with live supervision to validate work, the research questions were administered online	Question Order	Question order in the preceding report reflects the order in which they appeared in the original questionnaire.				
Number of Calls	Maximum of five call backs.	Question Content	This was module one of an omnibus survey. This was one report				
Time of Calls	9:30pm local time for the respondent. Question Word   eld Dates March 29 <sup>th</sup> to April 1 <sup>st</sup> , 2019.		of two.				
			The questions in the preceding report are written exactly as they were asked to individuals.				
Field Dates							
Language of Survey T	The survey use an dusted in both Facility and Franch	Survey Company	Nanos Research Contact Nanos Research for more information or with any				
	The survey was conducted in both English and French.						
Standards	This report exceeds the standards set forth by CRIC, ESOMAR and AAPOR.	Contact	concerns or questions. <u>http://www.nanos.co</u> Telephone:(613) 234-4666 ext. 237 Email: info@nanosresearch.com.				

#### **ABOUT NANOS**



# R E S E A R C H



#### nanos dimap analytika

manos dii

dimap

NANOS RUTHERFORD McKAY & Co.

As one of North America's premier market and public opinion research firms, we put strategic intelligence into the hands of decision makers. The majority of our work is for private sector and public facing organizations and ranges from market studies, managing reputation through to leveraging data intelligence. Nanos Research offers a vertically integrated full service quantitative and qualitative research practice to attain the highest standards and the greatest control over the research process. www.nanos.co


A public relations consultancy for executives and organizations with images to create, issues to manage, relationships to build, and reputations to protect in a digitally disrupted era. We serve senior leaders with PR counsel that is both strategic and social, informed by a deep understanding of analytics, content, communities, media, sustainability and technology. <u>www.signaleadership.com</u>

This international joint venture between <u>dimap</u> and <u>Nanos</u> brings together top research and data experts from North American and Europe to deliver exceptional data intelligence to clients. The team offers data intelligence services ranging from demographic and sentiment microtargeting; consumer sentiment identification and decision conversion; and, data analytics and profiling for consumer persuasion. <u>www.nanosdimap.com</u>

NRM is an affiliate of Nanos Research and Rutherford McKay Associates. Our service offerings are based on decades of professional experience and extensive research and include public acceptance and engagement, communications audits, and narrative development. <u>www.nrmpublicaffairs.com</u>

### **TABULATIONS**







#### 2019-1397 - CTV/Nanos Survey - SNC Lavalin - STAT SHEET

		-		Region				Gender		Age			
			Canada 2019-03	Atlantic	Quebec	Ontario	Prairies	British Columbia	Male	Female	18 to 34	35 to 54	55 plus
Question - As you may have heard, there has been a controversy	Total	Unwgt N	1000	100	250	300	200	150	517	483	259	453	288
surrounding Prime Minister Trudeau, and the resignations of former cabinet		Wgt N	1000	100	250	300	200	150	491	509	271	340	389
ministers Jody Wilson Raybould and Jane Philpott. The resignations relate to claims that inappropriate pressure was put on the former	This is primarily a serious legal issue of attempted interference in justice	%	46.0	37.1	36.2	44.5	58.6	54.3	50.6	41.6	47.9	51.1	40.2
Justice Minister because of the Prime Minister's concern about jobs at a Canadian company known as SNC Lavalin. Which of the following statements best	This is primarily a political issue involving the former cabinet ministers and the Prime Minister	%	45.8	54.5	56.2	48.0	31.9	36.6	43.8	47.7	38.5	40.2	55.7
describes your views on the situation? [RANDOMIZE]	Unsure	%	8.2	8.3	7.6	7.5	9.5	9.1	5.6	10.8	13.7	8.7	4.1

Nanos conducted an RDD dual frame (land- and cell- lines) hybrid telephone and online random survey of 1,000 Canadians, 18 years of age or older, between March 29<sup>th</sup> to April 1<sup>st</sup>, 2019. The margin of error for a random survey of 1,000 Canadians is ±3.1 percentage points, 19 times out of 20.