Majority of Canadians support or somewhat support hosting another Olympic games; slight minority say athlete funding should remain the same as in the past

National survey released February, 2018 Project 2018-1153B





Summary

A majority of Canadians support or somewhat support pursuing efforts for Canada to host future Olympic games, and just under half say funding for Olympic and Paralympic athletes from federal and provincial governments should remain the same as it was in the past.

- Nearly half of Canadians say government funding for Olympic and Paralympic athletes should remain unchanged When asked about whether Canadian Olympic and Paralympic athletes should receive more, less or about the same level of financial support from the federal and provincial governments than in the past, 48 per cent of Canadians say that they should receive about the same. One in three Canadians say that athletes should receive more funding (32%), while six per cent say they should receive less. Fourteen per cent are unsure.
- Just under three in five Canadians support or somewhat support efforts to pursue hosting another Olympics When asked for their level of support regarding efforts to pursue hosting a future Olympic Games in Canada, given that hosting the Olympics is a very expensive for the host country but can also draw substantial world attention and tourism to the host country, a majority of Canadians say that they support (25%) or somewhat support (32%) this. Just under two in five Canadians oppose (22%) or somewhat oppose (17%) pursuing efforts to host another Olympics. Three per cent are unsure.

These observations are based on a Nanos RDD dual frame (land- and cell-lines) hybrid telephone and online random survey of 1,000 Canadians, 18 years of age or older, conducted between January 28th and February 1st, 2018 as part of an omnibus survey. Participants were randomly recruited by telephone using live agents and administered a survey online. The margin of error for a random survey of 1,000 Canadians is ±3.1 percentage points, 19 times out of 20.

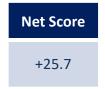
This study was commissioned by CTV News and the research was conducted by Nanos Research.

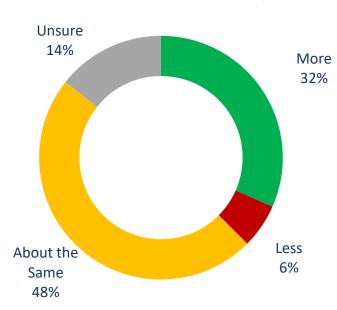




Financial support for Olympic and Paralympic athletes

Source: CTV News/Nanos Research, RDD dual frame hybrid telephone and online random survey, January 28th to February 1st, 2018, n=1000, accurate 3.1 percentage points plus or minus, 19 times out of





Subgroups	About the same					
Atlantic (n=100)	51.6%					
Quebec (n=250)	47.9%					
Ontario (n=300)	44.7%					
Prairies (n=200)	54.6%					
British Columbia (n=150)	44.8%					
Male (n=496)	46.0%					
Female (n=504)	50.2%					
18 to 34 (n=221)	47.2%					
35 to 54 (n=365)	45.9%					
55 plus (n=414)	50.8%					

QUESTION – Should Canadian Olympic and Paralympic athletes receive more, less or about the same level of financial support from the federal and provincial governments than in the past?

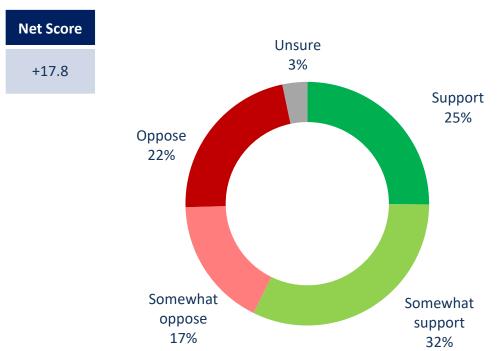




^{*}Note: Charts may not add up to 100 due to rounding

Hosting Olympic Games in Canada

Source: CTV News/Nanos Research, RDD dual frame hybrid telephone and online random survey, January 28th to February 1st, 2018, n=1000, accurate 3.1 percentage points plus or minus, 19 times out of 20.



Subgroups	Support/ Somewhat support					
Atlantic (n=100)	57.5%					
Quebec (n=250)	47.2%					
Ontario (n=300)	58.0%					
Prairies (n=200)	68.1%					
British Columbia (n=150)	58.1%					
Male (n=496)	52.2%					
Female (n=504)	62.1%					
18 to 34 (n=221)	62.9%					
35 to 54 (n=365)	58.0%					
55 plus (n=414)	52.8%					

QUESTION – Hosting the Olympics is a very expensive for the host country but can also draw substantial world attention and tourism to the host country. Would you support, somewhat support, somewhat oppose or oppose efforts to pursue hosting a future Olympic Games in Canada?





^{*}Note: Charts may not add up to 100 due to rounding

Methodology

Nanos conducted an RDD dual frame (land- and cell-lines) hybrid telephone and online random survey of 1,000 Canadians, 18 years of age or older, between January 28th and February 1st, 2018 as part of an omnibus survey. Participants were randomly recruited by telephone using live agents and administered a survey online. The sample included both land- and cell-lines across Canada. The results were statistically checked and weighted by age and gender using the latest Census information and the sample is geographically stratified to be representative of Canada.

Individuals randomly called using random digit dialling with a maximum of five call backs.

The margin of error for a random survey of 1,000 Canadians is ±3.1 percentage points, 19 times out of 20.

This study was commissioned by CTV News and the research was conducted by Nanos Research.

Note: Charts may not add up to 100 due to rounding.





Technical Note

Element	Description	Element	Description						
Organization who commissioned the research	СТУ	Weighting of Data	The results were weighted by age and gender using the latest Census information (2016) and the sample is geographically stratified to ensure a distribution across all regions of Canada. See tables for full weighting disclosure						
Final Sample Size	1,000 Randomly selected individuals.		Screening ensured potential respondents did not work in the						
Margin of Error	±3.1 percentage points, 19 times out of 20.	Screening	market research industry, in the advertising industry, in the media or a political party prior to administering the survey to ensure the integrity of the data.						
Mode of Survey	RDD dual frame (land- and cell-lines) hybrid telephone and online omnibus survey	Excluded Demographics	Individuals younger than 18 years old; individuals without land or cell line could not participate.						
Sampling Method Base	The sample included both land- and cell-lines RDD (Random Digit Dialed) across Canada.	Stratification	By age and gender using the latest Census information (2016) and the sample is geographically stratified to be representative of Canada. Smaller areas such as Atlantic Canada were marginally oversampled to allow for a minimum regional sample.						
Demographics (Captured)	Atlantic Canada, Quebec, Ontario, Prairies, British Columbia; Men and Women; 18 years and older. Six digit postal code was used to validate geography.	Estimated Response Rate	11 percent, consistent with industry norms.						
Demographics (Other)	Age, gender, education, income	Question Order	Question order in the preceding report reflects the order in which they appeared in the original questionnaire.						
Fieldwork/Validation	Live interviews with live supervision to validate work as per the MRIA Code of Conduct	Question Content	This was module two of an omnibus survey. The preceding module related to top issues of national concern.						
Number of Calls/	Maximum of five call backs.	Question Wording	The questions in the preceding report are written exactly as they were asked to individuals.						
Time of Calls	Individuals were called between 12-5:30 pm and 6:30-9:30pm local time for the respondent.	Survey Company	Nanos Research						
Field Dates	January 28 th and February 1 st , 2018.		Contact Nanos Research for more information or with any concerns or questions.						
Language of Survey	The survey was conducted in both English and French.	Contact	http://www.nanosresearch.com Telephone:(613) 234-4666 ext. Email: info@nanosresearch.com.						





About Nanos

Nanos is one of North America's most trusted research and strategy organizations. Our team of professionals is regularly called upon by senior executives to deliver superior intelligence and market advantage whether it be helping to chart a path forward, managing a reputation or brand risk or understanding the trends that drive success. Services range from traditional telephone surveys, through to elite in-depth interviews, online research and focus groups. Nanos clients range from Fortune 500 companies through to leading advocacy groups interested in understanding and shaping the public landscape. Whether it is understanding your brand or reputation, customer needs and satisfaction, engaging employees or testing new ads or products, Nanos provides insight you can trust.



View our brochure

Nanos Research

North America Toll-free 1.888.737.5505 info@nanosresearch.com







Tabulations





2017- 1153 B - CTV/Nanos Survey - January Olympics - STAT SHEET

			Region						Gen	der		Age		
			Canada 2018-01	Atlantic	Quebec	Ontario	Prairies	British Columbia	Male	Female	18 to 34	35 to 54	55 plus	
Question – Should Canadian Olympic and Paralympic athletes receive more, less or about the same level of financial support from the federal and provincial governments than in the past?	Total	Unwgt N	1000	100	250	300	200	150	496	504	221	365	414	
		Wgt N	1000	100	250	300	200	150	491	509	271	340	389	
	More	%	31.6	25.1	36.7	33.0	24.0	34.7	33.6	29.7	29.0	36.9	28.8	
	Less	%	5.9	6.7	3.7	7.3	5.4	6.8	8.2	3.6	7.0	5.0	5.9	
	About the same	%	48.2	51.6	47.9	44.7	54.6	44.8	46.0	50.2	47.2	45.9	50.8	
	Unsure	%	14.3	16.6	11.6	15.0	16.1	13.7	12.2	16.4	16.8	12.2	14.5	

			Region						Gen	der			
			Canada 2018-01	Atlantic	Quebec	Ontario	Prairies	British Columbia	Male	Female	18 to 34	35 to 54	55 plus
Question 3 – Hosting the Olympics is a very expensive for the host country but can also draw substantial world attention and tourism to the host country. Would you support, somewhat support, somewhat oppose or oppose efforts to pursue hosting a future Olympic Games in Canada?	Total	Unwgt N	1000	100	250	300	200	150	496	504	221	365	414
		Wgt N	1000	100	250	300	200	150	491	509	271	340	389
	Support	%	25.1	27.4	16.2	25.4	37.0	22.0	22.9	27.2	32.9	24.7	20.1
	Somewhat support	%	32.2	30.1	31.0	32.6	31.1	36.1	29.3	34.9	30.0	33.3	32.7
	Somewhat oppose	%	17.3	14.0	25.8	12.4	13.8	19.7	19.2	15.4	14.3	18.9	17.9
	Oppose	%	22.2	26.3	23.7	26.6	14.7	17.8	26.3	18.2	18.5	20.7	26.0
	Unsure	%	3.3	2.3	3.2	3.1	3.4	4.4	2.3	4.3	4.4	2.5	3.3