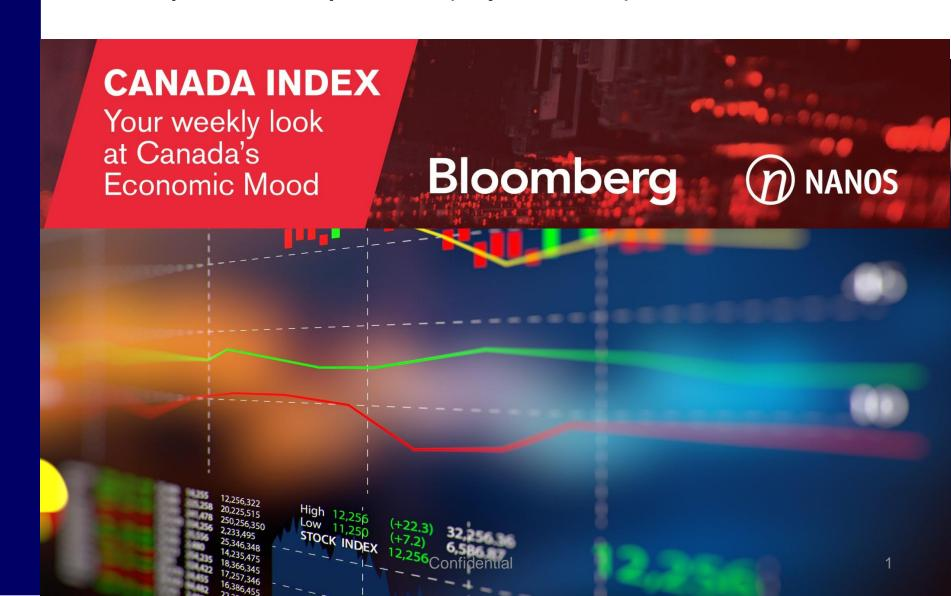
Bloomberg Nanos Canadian Confidence Index (BNCCI)

submitted by Nanos, January 23rd, 2015 (Project 2013-284)



Your weekly look at Canada's Economic Mood

Bloomberg



Pocketbook Sub-indice hits new 12 month high while Expectations Sub-Indice hits 12 month low in same week

(January 23rd, 2015)

Weekly tracking on the Bloomberg Nanos Canadian Confidence Index suggests a significant gap growing between the Pocketbook and Expectations Sub-indices. The Pocketbook sub-indice has hit a 12 month high while the Expectations sub-indice has hit a 12 month low.

The BNCCI, a composite of a weekly measure of financial health and economic expectations, registered at 56.47 compared with last week's 56.82. The twelve month high stands at 60.60. The Bloomberg Nanos Pocketbook Index is based on survey responses to questions on personal finances and job security. This sub-indice was at 63.68 this week compared to 62.53 the previous week. The Bloomberg Nanos Expectations Index, based on surveys for the outlook for the economy and real estate prices, was at 49.25 this week (compared to 51.11 last week).

The average for the BNCCI since 2008 has been 57.27

with a low of 43.28 in December 2008 and a high of 62.92 in December 2009. The index has averaged 56.29 this year.

"Tracking suggests consumers are currently cross pressured, with factors such as lower mortgage rates and gasoline prices propelling personal finances and at the same time those same elements signalling potential turbulence in the forward look of the Canadian economy," said Nanos Research Group Chairman Nik Nanos.

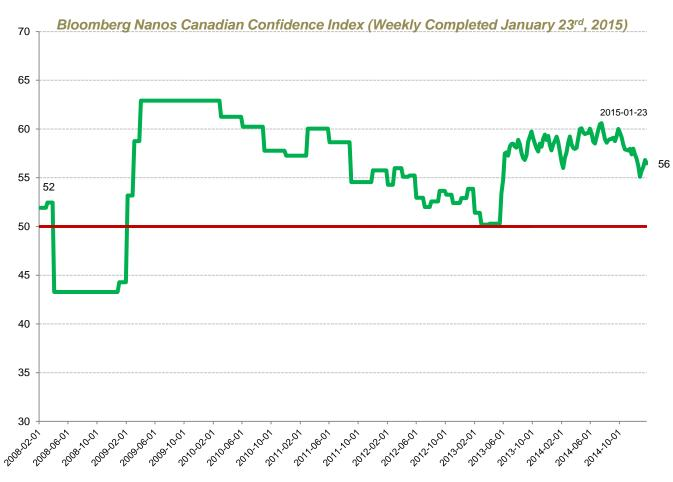
"The Bank of Canada calls the drop in oil prices "unambiguously negative for the Canadian economy" and has responded with lower borrowing costs. Yet, without a fiscal partner and at a time of diminished employment opportunities, the oil shock seems likely to overshadow any positive trends in the economic climate for months to come," said Robert Lawrie, Bloomberg Economist.

Your weekly look at Canada's Economic Mood

Bloomberg



The BNCCI is a diffusion index comprised of the views of 1,000 Canadians. A score of 50 on the diffusion index indicates that positive and negative views are a wash while scores above or below 50 suggest net positive or net negative views in terms of the economic mood of Canadians. The data is based on perceptions related to personal finances, job security, economic strength, and real estate value.

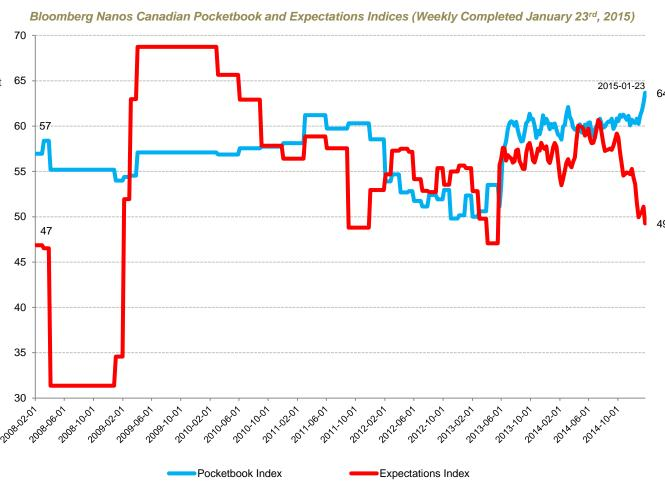


Your weekly look at Canada's Economic Mood

Bloomberg



The BNCCI Pocketbook and Expectations Sub-Indices are comprised of the views of 1,000 Canadians. A score of 50 on the diffusion index indicates that positive and negative views are a wash while scores above or below 50 suggest net positive or net negative views in terms of the economic mood of Canadians. The data for the Pocketbook Index is based on perceptions related to personal finances and job security, and the data for the Expectations Index is based on perceptions related to economic strength and real estate value.



Your weekly look at Canada's Economic Mood

Bloomberg



Bloomberg Nanos Canadian Consumer Confidence Index Data Summary for January 23rd, 2015

This week	56.47	
Last week	56.82	
2015 high	56.82	Jan 16
2015 low	55.75	Jan 2
2015 average	56.29	
2008 average	49.21	Worst full year
2010 average	59.13	Best full year
Dec 31, 2008	43.28	Record low
Dec 31, 2009	62.92	Record high
Overall index average	57.27	

BNCCI

Individual Measures:

				Average 2008-	
Positive ratings	This week	Last week	Average 2015	2015	
Personal finances	24.65	23.07	22.69	19.55	
Canadian economy	18.26	20.12	18.44	21.90	
Job security	71.18	69.10	69.35	65.82	
Real estate	30.78	31.08	30.91	36.81	
Full Ratings	Better off	Worse off	No change	Don't know	
Personal finances	24.65	20.46	53.60	1.29	
	Stronger	Weaker	No change	Don't know	
Canadian Economy	18.26	36.08	39.71	5.95	
			Somewhat not		
	Secure	Somewhat secure	secure	Not secure	Don't know
Job security	53.37	17.81	5.58	6.62	16.62
	Increase	Stay the same	Decrease	Don't know	
Real estate	30.78	50.60	15.95	2.68	

Your weekly look at Canada's Economic Mood

Bloomberg



Bloomberg Nanos Canadian Consumer Confidence Index Data Summary for January 23rd, 2015

		This Week	Last Week	4 Weeks Ago	3 Months Ago	1 Year Ago (Jan)	12 Month High	12 Month Low	12 Month Average
Canada									
	Economic Mood	56.47	56.82	55.09	57.90	57.61	60.60	55.09	58.41
	Pocketbook Index	63.68	62.53	60.25	61.26	59.05	63.68	58.51	60.39
	Expectations Index	49.25	51.11	49.94	54.53	56.17	60.69	49.25	56.43
Economic Demogra	c Mood by phic								
Region									
_	Atlantic	51.49	54.21	52.38	53.40	53.19	58.68	50.66	53.60
	Quebec	55.33	54.56	51.44	54.31	55.66	59.15	51.44	55.64
	Ontario	58.95	58.75	56.32	59.16	57.23	63.02	54.50	59.10
	Prairies	55.72	57.00	56.82	60.86	64.69	68.46	55.72	63.10
	British Columbia	57.69	58.21	58.19	60.30	55.12	62.71	54.23	58.57
Age	18 to 29	60.78	61.66	59.76	58.67	59.51	66.96	57.68	62.06
	30 to 39	57.64	57.93	58.40	60.41	61.55	64.00	55.22	60.14
	40 to 49	55.38	53.95	53.90	58.50	57.69	61.81	53.90	57.93
	50 to 59	52.56	54.38	52.33	56.66	54.48	58.93	51.35	56.06
	60 plus	55.79	56.22	51.83	55.85	55.45	58.68	51.83	56.22
Income									
	\$0 to \$14,999	51.79	51.62	47.31	50.84	45.97	57.65	45.69	50.38
	\$15,000 to \$29,999	50.39	49.80	51.00	51.96	49.92	55.90	45.72	51.75
	\$30,000 to \$44,999	55.27	59.98	54.46	54.09	52.84	59.98	50.79	55.16
	\$45,000 to \$59,999	57.96	57.98	53.86	55.07	55.23	59.44	52.18	56.55
	\$60,000 to \$74,999	55.16	54.81	54.00	58.45	59.25	63.21	52.60	59.11
	\$75,000 or more	58.85	58.08	57.82	61.72	62.75	65.58	57.82	62.20
Home									
	Own	55.94	56.77	55.57	58.58	57.25	61.42	55.57	58.63
	Rent	57.11	56.65	53.16	56.52	57.79	61.98	53.16	57.24

Your weekly look at Canada's Economic Mood

Bloomberg



About the Bloomberg Nanos Canadian Confidence Index

The Bloomberg Nanos Canadian Confidence Index (BNCCI) is a weekly measurement of the economic mood of Canadians on the strength of the economy, job security, real estate in their neighbourhood, and their personal financial situation. It is a composite of those variables and has two sub indices: a Bloomberg Nanos Expectations Sub-index on forward views; and, Bloomberg Nanos Pocketbook Index on their personal economic situation. The longitudinal data on the index begins in 2008 and is a significant data source for decision-makers.

For more information, visit www.nanosresearch.com

For interviews contact: Nik Nanos FMRIA

Chairman, Nanos Research Group Ottawa (613) 234-4666 ext. 237 Washington DC (202) 697-9924 nnanos@nanosresearch.com **Robert Lawrie**

Economist, Bloomberg LP New York 1 (212) 617-2251 rlawrie2@bloomberg.net



Methodology

Methodology

The BNCCI is produced by the Nanos Research Corporation, headquartered in Canada, which operates in Canada and the United States. The data is based on random telephone interviews with 1,000 Canadian consumers (land- and cell-lines), using a four week rolling average of 250 respondents each week, 18 years of age and over. The random sample of 1,000 respondents may be weighted using the latest census information for Canada. The interviews are compiled into a four week rolling average of 1,000 interviews where each week, the oldest group of 250 interviews is dropped and a new group of 250 interviews is added. The views of 1,000 respondents are compiled into a diffusion index from 0 to 100. A score of 50 on the diffusion index indicates that positive and negative views are a wash while scores above 50 suggest net positive views, while those below 50 suggest net negative views in terms of the economic mood of Canadians.

A random telephone survey of 1,000 consumers in Canada is accurate 3.1 percentage points, plus or minus, 19 times out of 20. This report is based on the four waves of tracking ending January 23rd, 2015.

The following questions are used for the index calculations:

- Thinking of your personal finances, are you better off, worse off, or has there been no change over the past year? (Overall Confidence Index and Pocketbook Sub-Index)
- Would you describe your job, at this time, as secure, somewhat secure, somewhat not secure, or not at all secure? (Overall Confidence Index and Pocketbook Sub-Index)
- In the next six months, do you think the Canadian economy will become stronger, weaker, or will there be no change? (Overall Confidence Index and Expectations Sub-Index)
- In the next six months, do you believe that the value of real estate in your neighbourhood will increase, stay the same or decrease? (Overall Confidence Index and Expectations Sub-Index)

About Bloomberg

Bloomberg, the global business and financial information and news leader, gives influential decision makers a critical edge by connecting them to a dynamic network of information, people and ideas. The company's strength – delivering data, news and analytics through innovative technology, quickly and accurately – is at the core of the Bloomberg Professional service, which provides real time financial information to more than 310,000 subscribers globally. Bloomberg's enterprise solutions build on the company's core strength, leveraging technology to allow customers to access, integrate, distribute and manage data and information across organizations more efficiently and effectively. Through Bloomberg Law, Bloomberg Government, Bloomberg New Energy Finance and Bloomberg BNA, the company provides data, news and analytics to decision makers in industries beyond finance. And Bloomberg News, delivered through the Bloomberg Professional service, television, radio, mobile, the Internet and two magazines, Bloomberg Businessweek and Bloomberg Markets, covers the world with more than 2,300 news and multimedia professionals at 146 bureaus in 72 countries. Headquartered in New York, Bloomberg employs more than 15,000 people in 192 locations around the world.

About Nanos

Nanos is one of North America's most trusted research and strategy organizations. Our team of professionals is regularly called upon by senior executives to deliver superior intelligence and market advantage whether it be helping to chart a path forward, managing a reputation or brand risk or understanding the trends that drive success. Services range from traditional telephone surveys, through to elite in-depth interviews, online research and focus groups. Nanos clients range from Fortune 500 companies through to leading advocacy groups interested in understanding and shaping the public landscape. Whether it is understanding your brand or reputation, customer needs and satisfaction, engaging employees or testing new ads or products, Nanos provides insight you can trust.



www.nanosresearch.com