Weekly Nanos Party Power Index Tracking

Nanos Weekly Tracking, ending September 19, 2014 (released September 24, 2014)





Ideas powered by world-class data

Weekly Nanos Party Power Index



Federal Liberals continue to ride high in Nanos Party Power Index (Released 09/24/2014)

As we enter the Fall sitting of the House of Commons, the Liberals continue to trend up on the Nanos Party Power Index largely on strengthening scores among the voters under 30 as well as those between the ages of 40 and 49.

The Liberals stand at 59 points out of 100 (a new 12 month high), followed by the NDP at 49 points, the Conservatives at 48 points, the Green Party at 30 points and the BQ at 25 points (QC only). Much of the recent gains for the Liberals have been in Ontario, BC and among Canadians under 30 years of age.

Liberal accessible voters are now at 60 percent (a new 12 month high). Forty six percent of Canadians would consider voting NDP, 40 percent would consider voting for the Conservatives while 27 percent of Canadians would consider voting for the Green Party.

Trudeau continues to enjoy an advantage over Harper on the preferred Prime Minister front. Thirty-four percent of Canadians indicated Trudeau was their preferred choice for PM followed by Harper at 28 percent, Mulcair at 18 percent, and May at five percent.





The Nanos Party Power Index Tracking for Canada is based on a composite of the following public opinion measures: the national ballot, which party individuals would consider voting for, the top two choices for Prime Minister, and whether each party leader has good leadership qualities.

Contact: Nik Nanos

Ottawa: (613) 234-4666 x 237 Washington DC: (202) 697-9924 nnanos@nanosresearch.com



Download our app to get the latest Nanos Numbers streamed to your iPhone.



Data Summary

		This Week	Last Week	4 Weeks Ago	3 Months Ago	1 Year Ago (Sept 2013)	12 Month High	12 Month Low	12 Month Average
Canada	a Party Power Index								
	Liberal	59.3	59.1	57.8	56.8	57.7	59.3	53.7	56.6
	NDP	48.9	47.6	49.7	47.9	48.4	52.3	46.3	49.0
	Conservative	48.4	48.4	50.1	51.3	50.4	53.7	48.4	50.6
	Green	30.4	30.7	33.9	34.4	31.8	35.2	30.3	32.8
	Bloc	25.0	26.1	27.8	24.5	28.1	29.2	24.5	26.9
Party C	Consider								
	Liberal	59.7%	58.5%	52.5%	53.4%	51.0%	59.7%	47.2%	51.9%
	NDP	45.9%	45.1%	42.0%	42.1%	42.9%	45.9%	37.9%	42.2%
	Conservative	40.1%	40.2%	37.7%	38.9%	39.5%	44.1%	36.1%	39.7%
	Bloc	33.9%	33.4%	32.6%	30.8%	36.5%	36.5%	22.4%	31.5%
	Green	26.9%	27.8%	27.2%	32.7%	24.2%	33.1%	22.7%	27.4%
Preferr	ed Prime Minister								
	Trudeau	34.4%	34.0%	31.8%	30.3%	31.1%	34.4%	25.8%	29.9%
	Harper	27.7%	27.7%	27.3%	29.6%	28.8%	32.4%	25.2%	28.5%
	Mulcair	18.1%	16.9%	15.5%	15.7%	16.4%	20.5%	13.7%	17.9%
	May	4.7%	4.8%	6.0%	6.4%	4.3%	6.7%	3.7%	5.3%
	Beaulieu	1.0%	1.5%	1.3%	1.2%	1.6%	2.8%	0.9%	1.7%
	Unsure	14.2%	15.2%	18.1%	16.8%	17.8%	20.2%	12.2%	16.7%

About the Index



Weekly Nanos Party Power Index


Since voters are not actually able to make a choice between elections, it is interesting to think about party strength and support more broadly. The Nanos Party Power Index fills this need by incorporating more information than just current vote preference.

The Nanos Party Power Index is a weekly composite measurement of federal party brands based on four questions about the federal parties and their leadership. The questions include:

- a ballot question that captures the 1st and 2nd vote preferences;
- a measure of whether the respondent would consider voting for the party;
- the 1st and 2nd preferences for Prime Minister of the current federal leaders; and,
- whether the respondent believes each current leader has the quality to be a good leader.

The views of 1,000 respondents are compiled into a diffusion brand index for each party that goes from 0 to 100, where 0 means that the party has no brand strength and 100 means it has maximum brand strength. A score above 50 is an indication of brand strength for the party and its leader at this time.

The important factors in this weekly tracking include the direction of the brand strength or weakness and also the brand strength of one federal party relative to another.



65



The Nanos Party Power Index Tracking for Canada is based on a composite of the following public opinion measures: the national ballot, which party individuals would consider voting for, the top two choices for Prime Minister, and whether each party leader has good leadership qualities.

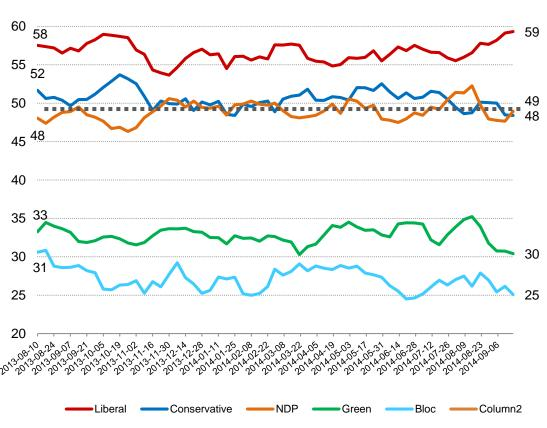
Contact: Nik Nanos

Ottawa: (613) 234-4666 x 237 Washington DC: (202) 697-9924 nnanos@nanosresearch.com









Party Power Index Tracking by Region

Nanos Weekly Tracking





Expert Counsel to CEOs and thought leaders



The Nanos Party Power Index Tracking for the Atlantic is based on a composite of the following public opinion measures: the national ballot, which party individuals would consider voting for, the top two choices for Prime Minister, and whether each party leader has good leadership qualities. There are wider margins of accuracy for regional subsamples.

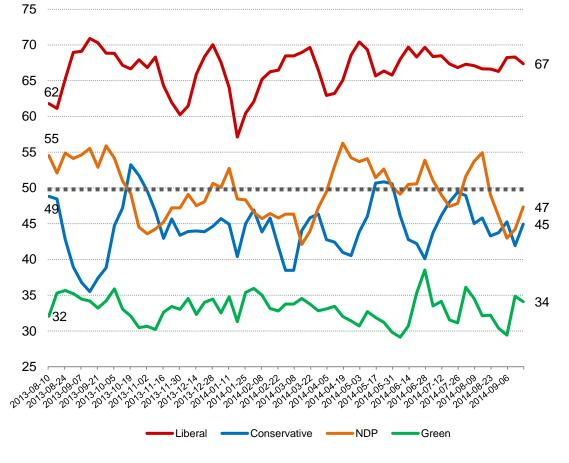
Contact: Nik Nanos

Ottawa: (613) 234-4666 x 237 Washington DC: (202) 697-9924 nnanos@nanosresearch.com











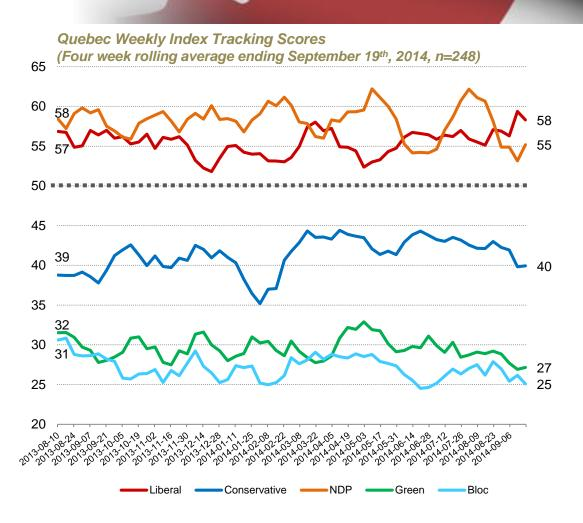
The Nanos Party Power Index Tracking for Quebec is based on a composite of the following public opinion measures: the national ballot, which party individuals would consider voting for, the top two choices for Prime Minister, and whether each party leader has good leadership qualities. There are wider margins of accuracy for regional subsamples.

Contact: Nik Nanos

Ottawa: (613) 234-4666 x 237 Washington DC: (202) 697-9924 nnanos@nanosresearch.com









The Nanos Party Power Index Tracking for Ontario is based on a composite of the following public opinion measures: the national ballot, which party individuals would consider voting for, the top two choices for Prime Minister, and whether each party leader has good leadership qualities. There are wider margins of accuracy for regional subsamples.

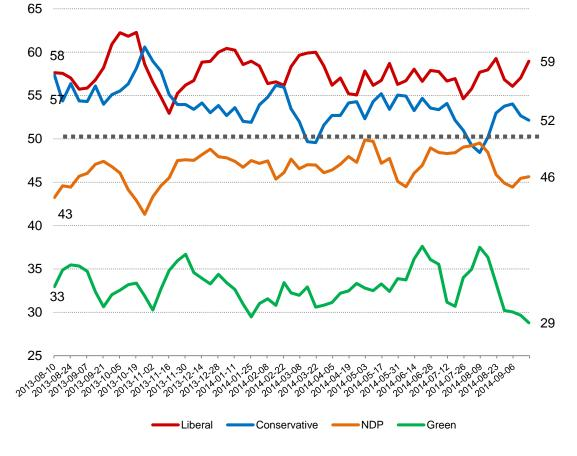
Contact: Nik Nanos

Ottawa: (613) 234-4666 x 237 Washington DC: (202) 697-9924 nnanos@nanosresearch.com











The Nanos Party Power Index Tracking for the Prairies is based on a composite of the following public opinion measures: the national ballot, which party individuals would consider voting for, the top two choices for Prime Minister, and whether each party leader has good leadership qualities. There are wider margins of accuracy for regional subsamples.

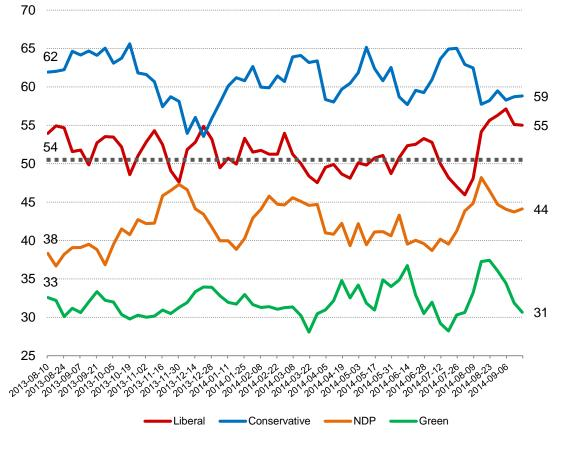
Contact: Nik Nanos

Ottawa: (613) 234-4666 x 237 Washington DC: (202) 697-9924 nnanos@nanosresearch.com









70



The Nanos Party Power Index Tracking for BC is based on a composite of the following public opinion measures: the national ballot, which party individuals would consider voting for, the top two choices for Prime Minister, and whether each party leader has good leadership qualities. There are wider margins of accuracy for regional subsamples.

Contact: Nik Nanos

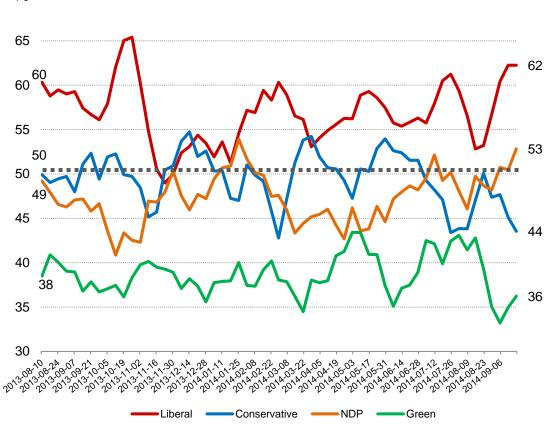
Ottawa: (613) 234-4666 x 237 Washington DC: (202) 697-9924 nnanos@nanosresearch.com



Download our app to get the latest Nanos Numbers streamed to your iPhone.

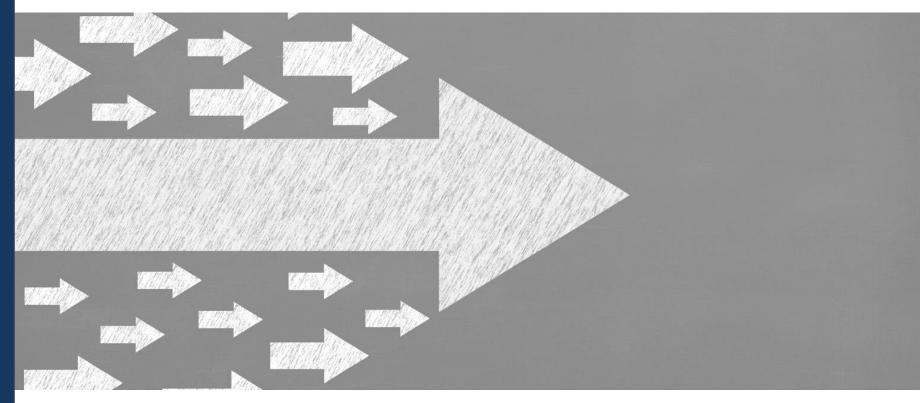


British Columbia Weekly Index Tracking Scores (Four week rolling average ending September 19th, 2014, n=152)



Party Power Index Tracking by Age

Nanos Weekly Tracking







The Nanos Party Power Index Tracking for the 18 to 29 age group is based on a composite of the following public opinion measures: the national ballot, which party individuals would consider voting for, the top two choices for Prime Minister, and whether each party leader has good leadership qualities. There are wider margins of accuracy for age subsamples.

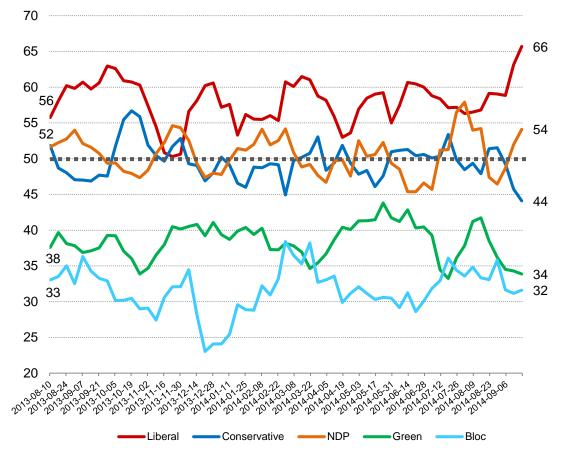
Contact: Nik Nanos

Ottawa: (613) 234-4666 x 237 Washington DC: (202) 697-9924 nnanos@nanosresearch.com











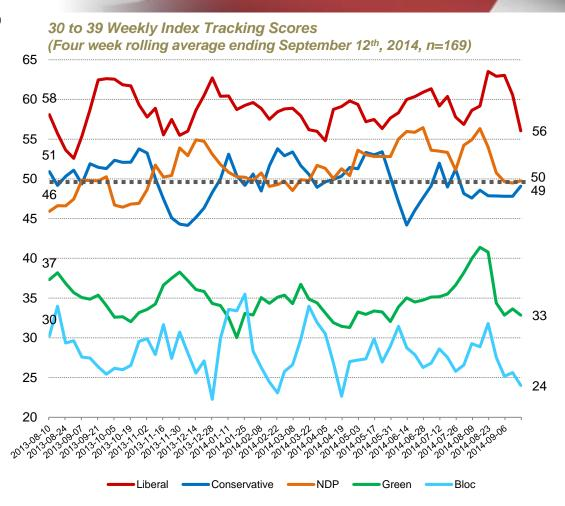
The Nanos Party Power Index Tracking for the 30 to 39 age group is based on a composite of the following public opinion measures: the national ballot, which party individuals would consider voting for, the top two choices for Prime Minister, and whether each party leader has good leadership qualities. There are wider margins of accuracy for age subsamples.

Contact: Nik Nanos

Ottawa: (613) 234-4666 x 237 Washington DC: (202) 697-9924 nnanos@nanosresearch.com









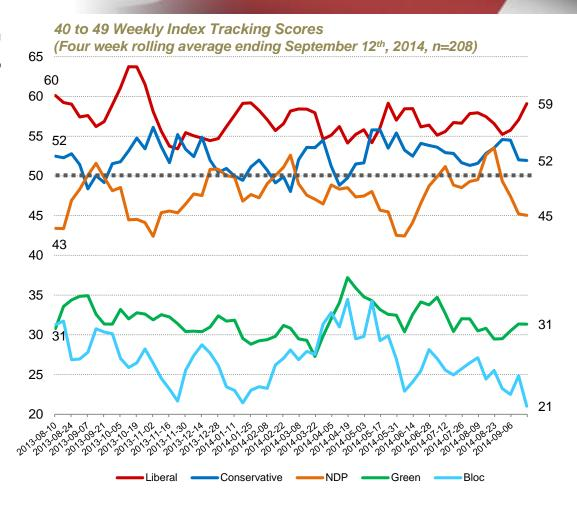
The Nanos Party Power Index Tracking for the 40 to 49 age group is based on a composite of the following public opinion measures: the national ballot, which party individuals would consider voting for, the top two choices for PM, and whether each party leader has good leadership qualities. There are wider margins of accuracy for age subsamples.

Contact: Nik Nanos

Ottawa: (613) 234-4666 x 237 Washington DC: (202) 697-9924 nnanos@nanosresearch.com









The Nanos Party Power Index Tracking for the 50 to 59 age group is based on a composite of the following public opinion measures: the national ballot, which party individuals would consider voting for, the top two choices for Prime Minister, and whether each party leader has good leadership qualities. There are wider margins of accuracy for age subsamples.

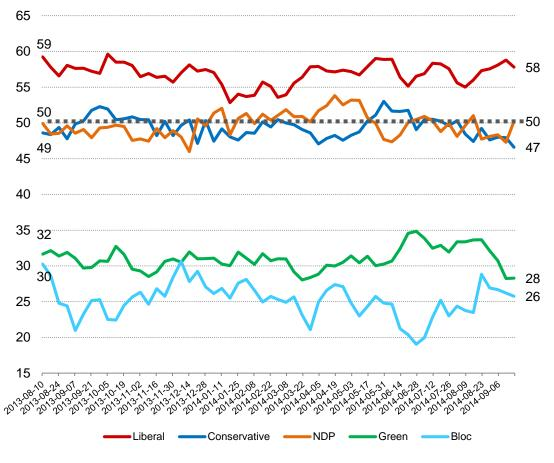
Contact: Nik Nanos

Ottawa: (613) 234-4666 x 237 Washington DC: (202) 697-9924 nnanos@nanosresearch.com











The Nanos Party Power Index Tracking for the 60 plus age group is based on a composite of the following public opinion measures: the national ballot, which party individuals would consider voting for, the top two choices for Prime Minister, and whether each party leader has good leadership qualities. There are wider margins of accuracy for age subsamples.

Contact: Nik Nanos

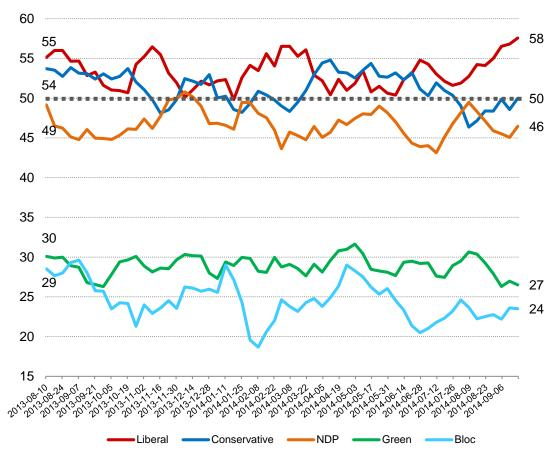
Ottawa: (613) 234-4666 x 237 Washington DC: (202) 697-9924 nnanos@nanosresearch.com



Download our app to get the latest Nanos Numbers streamed to your iPhone.



60 plus Weekly Index Tracking Scores (Four week rolling average ending September 12th, 2014, n=239)



Party Power Index Tracking by Gender

Nanos Weekly Tracking







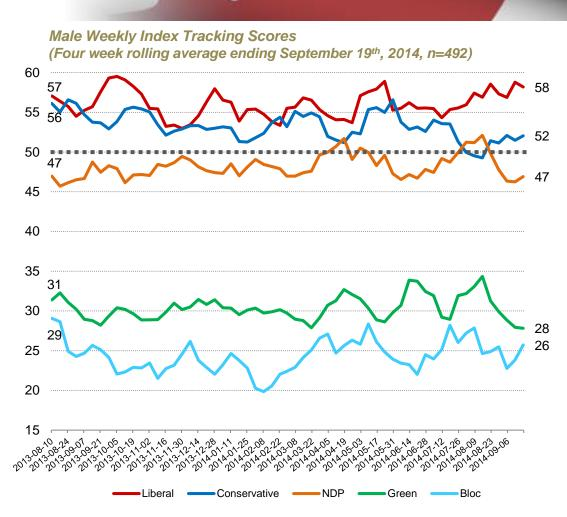
The Nanos Party Power Index Tracking for males is based on a composite of the following public opinion measures: the national ballot, which party individuals would consider voting for, the top two choices for Prime Minister, and whether each party leader has good leadership qualities. There are wider margins of accuracy for gender subsamples.

Contact: Nik Nanos

Ottawa: (613) 234-4666 x 237 Washington DC: (202) 697-9924 nnanos@nanosresearch.com









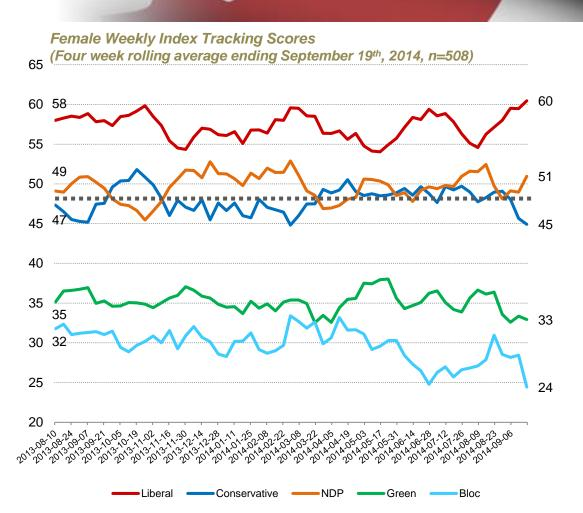
The Nanos Party Power Index Tracking for females is based on a composite of the following public opinion measures: the national ballot, which party individuals would consider voting for, the top two choices for Prime Minister, and whether each party leader has good leadership qualities. There are wider margins of accuracy for gender subsamples.

Contact: Nik Nanos

Ottawa: (613) 234-4666 x 237 Washington DC: (202) 697-9924 nnanos@nanosresearch.com

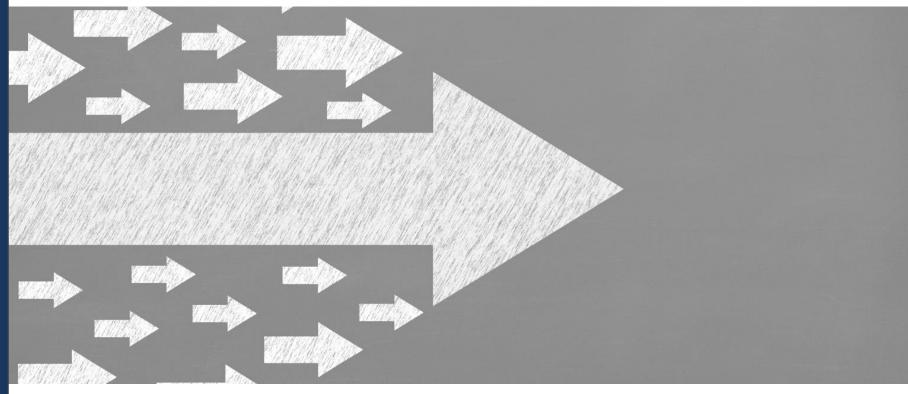






National Political Tracking Numbers

Nanos Weekly Tracking





A proven track record of accuracy

National Ballot



Question: For those parties you would consider voting for federally, could you please rank your top two current local preferences?

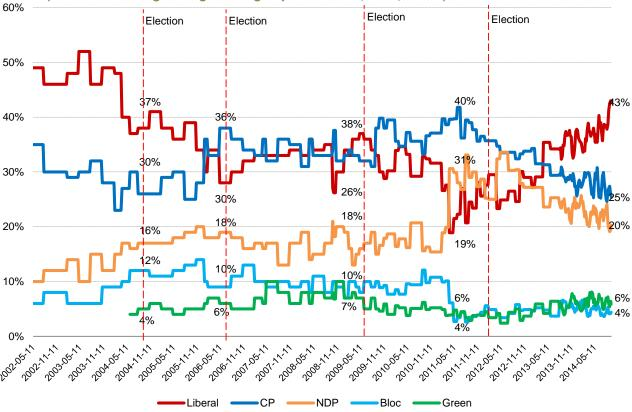
Contact: Nik Nanos

Ottawa: (613) 234-4666 x 237 Washington DC: (202) 697-9924 nnanos@nanosresearch.com









National Issue



Question: What is your most important NATIONAL issue of concern?

Contact: Nik Nanos

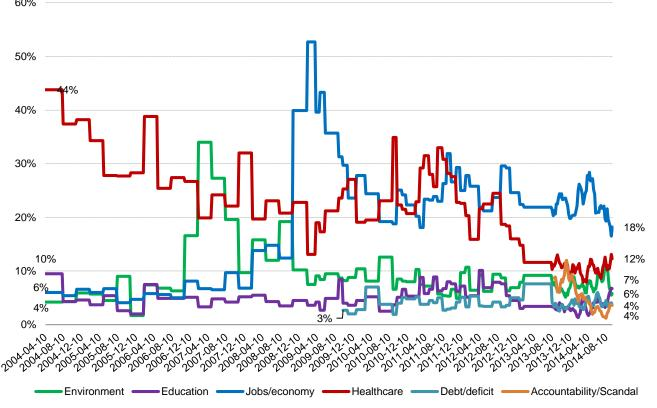
Ottawa: (613) 234-4666 x 237 Washington DC: (202) 697-9924 nnanos@nanosresearch.com



Download our app to get the latest Nanos Numbers streamed to your iPhone.



Weekly Tracking (Four week rolling average ending September 19th, 2014, n=1,000)



Federal Party Accessible Voters

Nanos Weekly Tracking





A proven track record of accuracy

Consider Conservative (n) NANOS

Question: For each of the following federal political parties, please tell me if you would consider or not consider voting for it.
[RANDOMIZE] Conservative Party

Contact: Nik Nanos

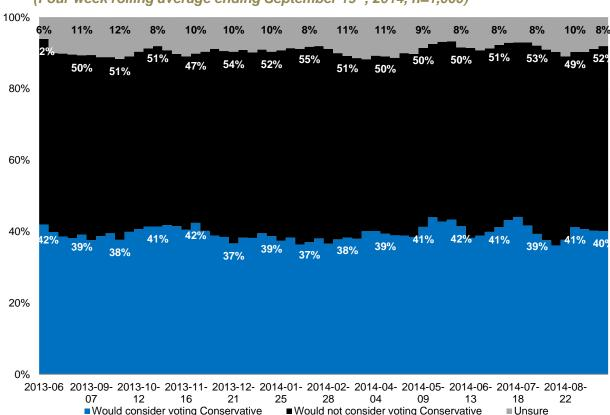
Ottawa: (613) 234-4666 x 237 Washington DC: (202) 697-9924 nnanos@nanosresearch.com



Download our app to get the latest Nanos Numbers streamed to your iPhone.



National – Weekly Tracking (Four week rolling average ending September 19th, 2014, n=1,000)



Consider NDP



Question: For each of the following federal political parties, please tell me if you would consider or not consider voting for it. [RANDOMIZE] NDP

Contact: Nik Nanos

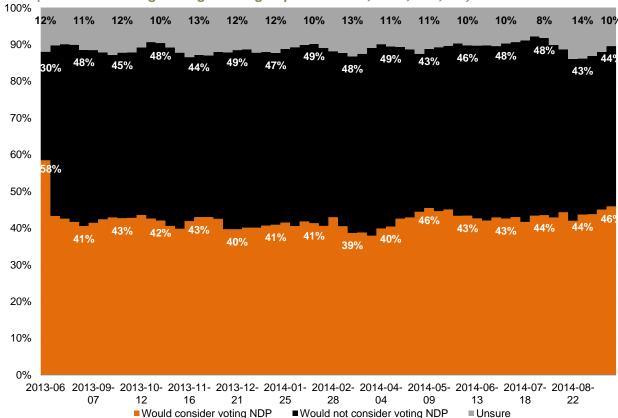
Ottawa: (613) 234-4666 x 237 Washington DC: (202) 697-9924 nnanos@nanosresearch.com



Download our app to get the latest Nanos Numbers streamed to your iPhone.



National – Weekly Tracking (Four week rolling average ending September 19th, 2014, n=1,000)



Consider Liberal



Question: For each of the following federal political parties, please tell me if you would consider or not consider voting for it. [RANDOMIZE] Liberal Party

Contact: Nik Nanos

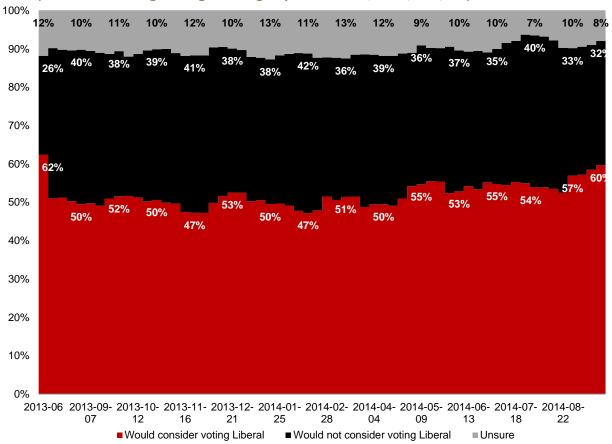
Ottawa: (613) 234-4666 x 237 Washington DC: (202) 697-9924 nnanos@nanosresearch.com



Download our app to get the latest Nanos Numbers streamed to your iPhone.



National – Weekly Tracking (Four week rolling average ending September 19th, 2014, n=1,000)



Consider Bloc



Question: For each of the following federal political parties, please tell me if you would consider or not consider voting for it. [RANDOMIZE] Bloc Québécois

Contact: Nik Nanos

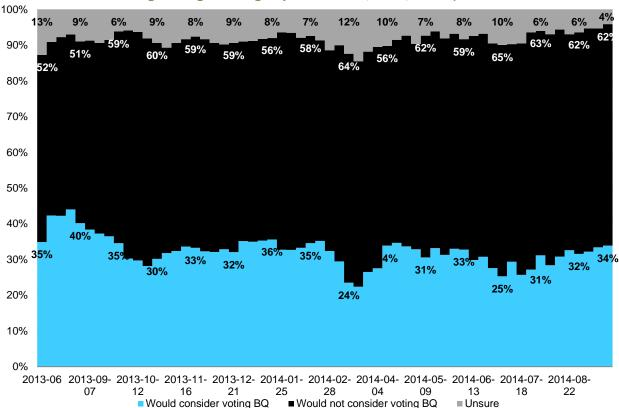
Ottawa: (613) 234-4666 x 237 Washington DC: (202) 697-9924 nnanos@nanosresearch.com



Download our app to get the latest Nanos Numbers streamed to your iPhone.



Quebec only – Weekly Tracking Four week rolling average ending September 19th, 2014, n=248)



Consider Green



Question: For each of the following federal political parties, please tell me if you would consider or not consider voting for it. [RANDOMIZE] Green Party

Contact: Nik Nanos

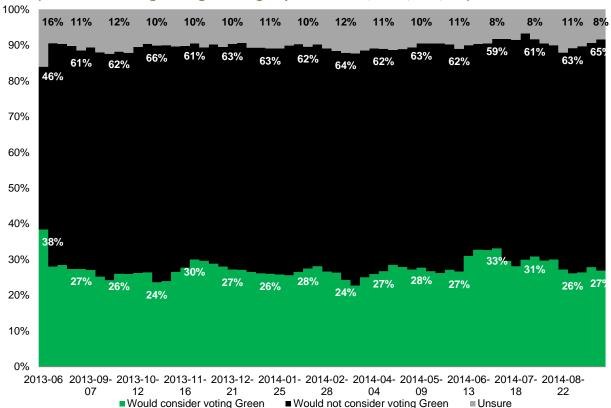
Ottawa: (613) 234-4666 x 237 Washington DC: (202) 697-9924 nnanos@nanosresearch.com



Download our app to get the latest Nanos Numbers streamed to your iPhone.

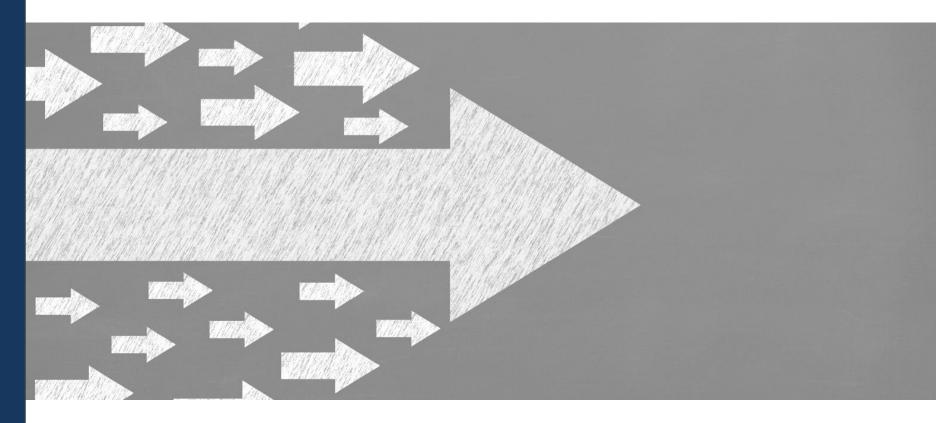


National – Weekly Tracking (Four week rolling average ending September 19th, 2014, n=1,000)



Tracking on the Federal Political Leaders

Nanos Weekly Tracking





Winning solutions for decision-makers

Prime Minister

40%



Question: Of the current federal political party leaders, could you please rank your top two current local preferences for Prime Minister? [ROTATE PARTY LEADERS]

Contact: Nik Nanos

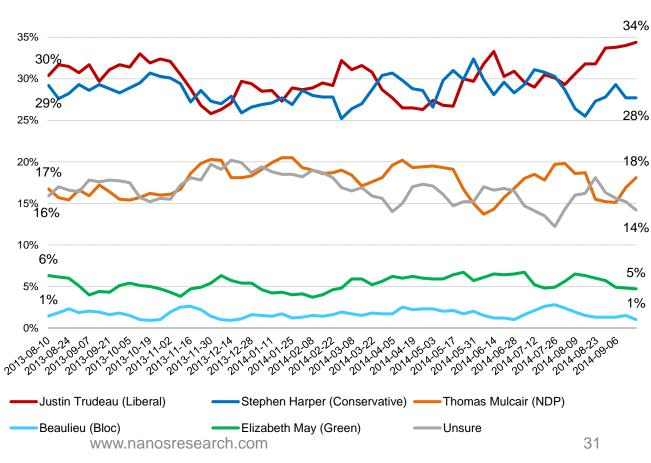
Ottawa: (613) 234-4666 x 237 Washington DC: (202) 697-9924 nnanos@nanosresearch.com



Download our app to get the latest Nanos Numbers streamed to your iPhone.



National – Weekly Tracking – First Ranked Choice (Four week rolling average ending September 19th, 2014, n=1,000)



Harper



Question: For each of the following federal political party leaders, do you think they have or do not have the qualities to be a good political leader? [RANDOMIZE] Stephen Harper

Contact: Nik Nanos

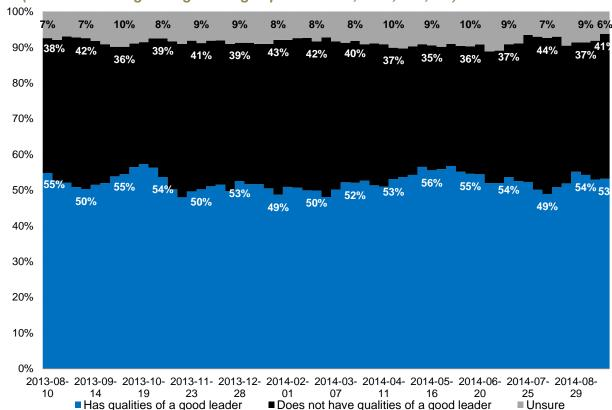
Ottawa: (613) 234-4666 x 237 Washington DC: (202) 697-9924 nnanos@nanosresearch.com



Download our app to get the latest Nanos Numbers streamed to your iPhone.



National – Weekly Tracking (Four week rolling average ending September 19th, 2014, n=1,000)



Mulcair



Question: For each of the following federal political party leaders, do you think they have or do not have the qualities to be a good political leader? [RANDOMIZE] Thomas Mulcair

Contact: Nik Nanos

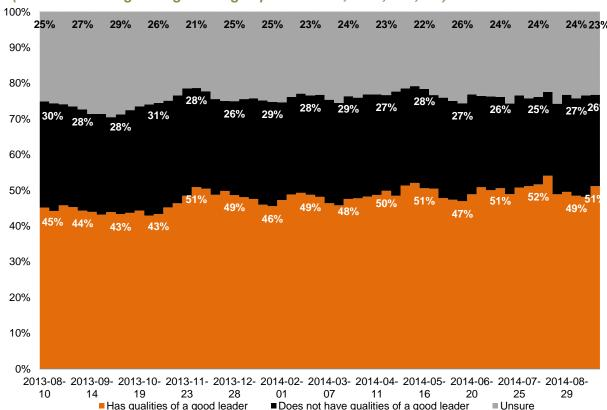
Ottawa: (613) 234-4666 x 237 Washington DC: (202) 697-9924 nnanos@nanosresearch.com



Download our app to get the latest Nanos Numbers streamed to your iPhone.



National – Weekly Tracking (Four week rolling average ending September 19th, 2014, n=1,000)



Trudeau



Question: For each of the following federal political party leaders, do you think they have or do not have the qualities to be a good political leader? [RANDOMIZE] Justin Trudeau

Contact: Nik Nanos

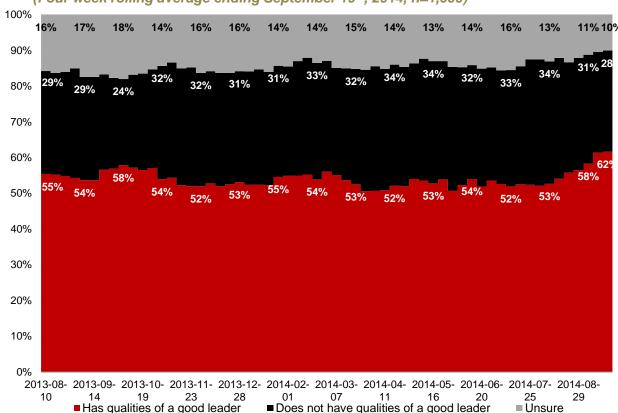
Ottawa: (613) 234-4666 x 237 Washington DC: (202) 697-9924 nnanos@nanosresearch.com



Download our app to get the latest Nanos Numbers streamed to your iPhone.



National – Weekly Tracking (Four week rolling average ending September 19th, 2014, n=1,000)



Beaulieu



Question: For each of the following federal political party leaders, do you think they have or do not have the qualities to be a good political leader? [RANDOMIZE] Mario Beaulieu

Contact: Nik Nanos

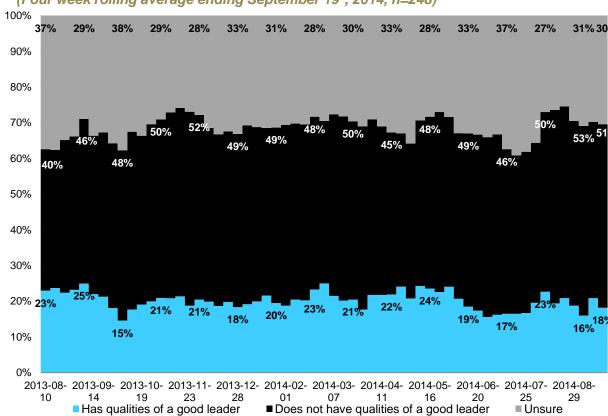
Ottawa: (613) 234-4666 x 237 Washington DC: (202) 697-9924 nnanos@nanosresearch.com



Download our app to get the latest Nanos Numbers streamed to your iPhone.



Quebec only – Weekly Tracking (Four week rolling average ending September 19^h, 2014, n=248)



May



Question: For each of the following federal political party leaders, do you think they have or do not have the qualities to be a good political leader? [RANDOMIZE] Elizabeth May

Contact: Nik Nanos

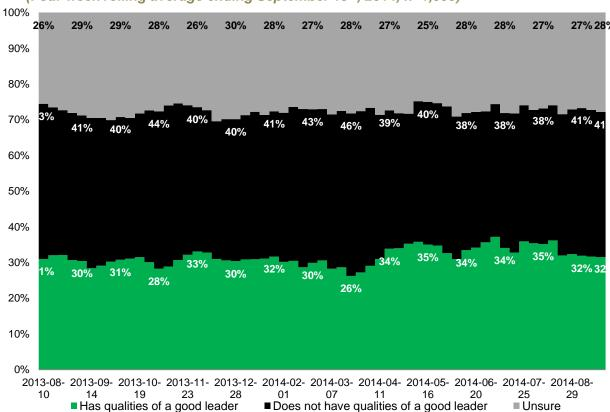
Ottawa: (613) 234-4666 x 237 Washington DC: (202) 697-9924 nnanos@nanosresearch.com



Download our app to get the latest Nanos Numbers streamed to your iPhone.



National – Weekly Tracking (Four week rolling average ending September 19th, 2014, n=1,000)





Methodology

www.nanos.co



Survey Methodology

Download our app to get the latest Nanos Numbers streamed to your iPhone.



The Weekly Nanos Party Power Index Tracking is produced by the Nanos Research Corporation, headquartered in Canada, which operates in Canada and the United States. The data is based on random telephone interviews with 1,000 Canadians (land- and cell-lines), using a four week rolling average of 250 respondents each week, 18 years of age and over. The random sample of 1,000 respondents may be weighted by age and gender using the latest census information for Canada. The interviews are compiled into a four week rolling average of 1,000 interviews, where each week the oldest group of 250 interviews is dropped and a new group of 250 interviews is added. The views of 1,000 respondents are compiled into a diffusion brand index for each party that goes from 0 to 100, where 0 means that the party has no brand strength and 100 means it has maximum brand strength. A score above 50 is an indication of brand strength for the party and its leader at this time.

The current report is based on a four week rolling average of Canadian opinion ending September 19th, 2014.

A random telephone survey of 1,000 Canadians is accurate 3.1 percentage points, plus or minus, 19 times out of 20.





About Nanos

Nanos is one of North America's most trusted research and strategy organizations. Our team of professionals is regularly called upon by senior executives to deliver superior intelligence and market advantage whether it be helping to chart a path forward, managing a reputation or brand risk or understanding the trends that drive success. Services range from traditional telephone surveys, through to elite in-depth interviews, online research and focus groups. Nanos clients range from Fortune 500 companies through to leading advocacy groups interested in understanding and shaping the public landscape. Whether it is understanding your brand or reputation, customer needs and satisfaction, engaging employees or testing new ads or products, Nanos provides insight you can trust.





View our brochure

Nik Nanos FMRIA

Chairman, Nanos Research Group Ottawa (613) 234-4666 ext. 237 Washington DC (202) 697-9924 nnanos@nanosresearch.com