Weekly Nanos Party Power Index Tracking

Nanos Weekly Tracking, ending January 17, 2014 (released January 22, 2014)





Ideas powered by world-class data


Weekly Nanos Party Power Index

On qualities of a good leader Harper and Trudeau steady Mulcair down since November (Released 01/22/2014)

Although the brand strength for all of the federal political parties slid, the distribution of scores remained relatively stable with the Liberals registering 55 points on the 100 point Nanos Party Power Index scale, followed by the Conservatives at 49 points and the NDP at 48 points. The Green Party and BQ scored 32 points and 27 points (QC only) respectively, in the last wave of tracking.

On the best PM measure, Harper and Trudeau continue to be tight. Twenty-eight percent of Canadians think Harper would make the best Prime Minister, followed by Trudeau at 27 percent, and Mulcair at 21 percent.

Of note, when asked to rate each of the leaders in terms of having the qualities of a good leader, the score for Mulcair has slid since November. In November, 51 percent of Canadians said he had the qualities of a good leader while in the latest tracking this had dropped to 46 percent of Canadians. Harper's scores on this over the same period remained relatively unchanged (50 percent on November 30, 51 percent now). Likewise, Trudeau's scores were unchanged (52 percent on November 20 and 52 percent currently).



About the Index

Weekly Nanos Party Power Index

Since voters are not actually able to make a choice between elections, it is interesting to think about party strength and support more broadly. The Nanos Party Power Index fills this need by incorporating more information than just current vote preference.

The Nanos Party Power Index is a weekly composite measurement of federal party brands based on four questions about the federal parties and their leadership. The questions include:

- a ballot question that captures the 1st and 2nd vote preferences;
- a measure of whether the respondent would consider voting for the party;
- the 1st and 2nd preferences for Prime Minister of the current federal leaders; and,
- whether the respondent believes each current leader has the quality to be a good leader.

The views of 1,000 respondents are compiled into a diffusion brand index for each party that goes from 0 to 100, where 0 means that the party has no brand strength and 100 means it has maximum brand strength. A score above 50 is an indication of brand strength for the party and its leader at this time.

The important factors in this weekly tracking include the direction of the brand strength or weakness and also the brand strength of one federal party relative to another.

The Nanos Party Power Index Tracking for Canada is based on a composite of the following public opinion measures: the national ballot, which party individuals would consider voting for, the top two choices for Prime Minister, and whether each party leader has good leadership qualities.

Contact: Nik Nanos

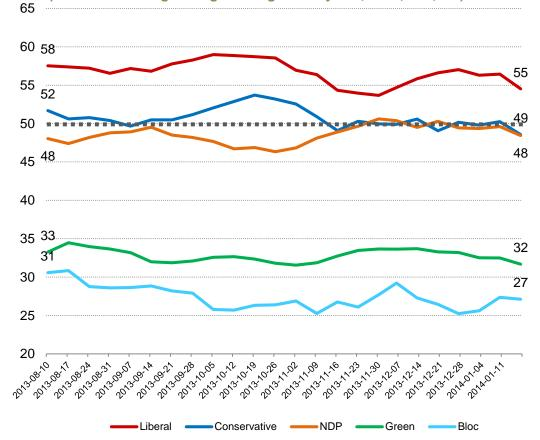
Ottawa: (613) 234-4666 x 237 Washington DC: (202) 697-9924 nnanos@nanosresearch.com



Download our app to get the latest Nanos Numbers streamed to your iPhone.



Canada Weekly Index Tracking Scores (Four week rolling average ending January 17th, 2014, n=1,000)



Party Power Index Tracking by Region

Nanos Weekly Tracking





Expert Counsel to CEOs and thought leaders

The Nanos Party Power Index Tracking for the Atlantic is based on a composite of the following public opinion measures: the national ballot, which party individuals would consider voting for, the top two choices for Prime Minister, and whether each party leader has good leadership qualities. There are wider margins of accuracy for regional subsamples.

Contact: Nik Nanos

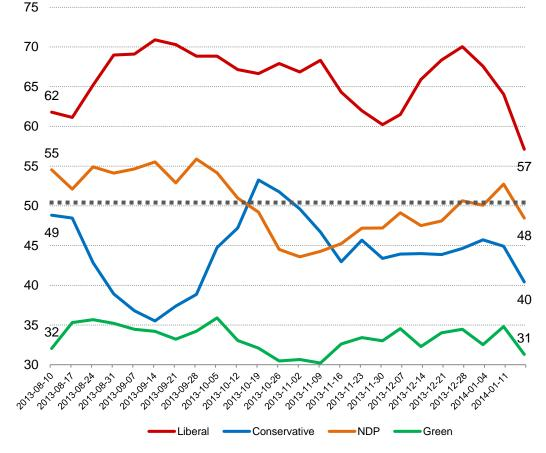
Ottawa: (613) 234-4666 x 237 Washington DC: (202) 697-9924 nnanos@nanosresearch.com



Download our app to get the latest Nanos Numbers streamed to your iPhone.



Atlantic Weekly Index Tracking Scores (Four week rolling average ending January 17th, 2014, n=100)



The Nanos Party Power Index Tracking for Quebec is based on a composite of the following public opinion measures: the national ballot, which party individuals would consider voting for, the top two choices for Prime Minister, and whether each party leader has good leadership qualities. There are wider margins of accuracy for regional subsamples.

Contact: Nik Nanos

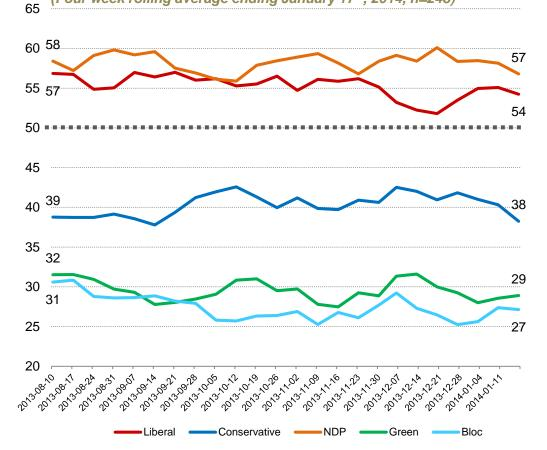
Ottawa: (613) 234-4666 x 237 Washington DC: (202) 697-9924 nnanos@nanosresearch.com



Download our app to get the latest Nanos Numbers streamed to your iPhone.



Quebec Weekly Index Tracking Scores (Four week rolling average ending January 17th, 2014, n=248)



NANOS

The Nanos Party Power Index Tracking for Ontario is based on a composite of the following public opinion measures: the national ballot, which party individuals would consider voting for, the top two choices for Prime Minister, and whether each party leader has good leadership qualities. There are wider margins of accuracy for regional subsamples.

Contact: Nik Nanos

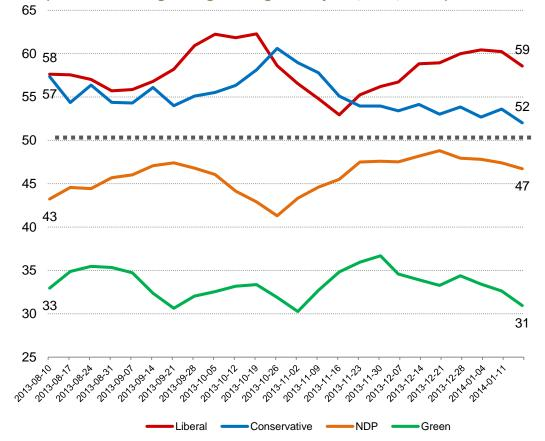
Ottawa: (613) 234-4666 x 237 Washington DC: (202) 697-9924 nnanos@nanosresearch.com



Download our app to get the latest Nanos Numbers streamed to your iPhone.



Ontario Weekly Index Tracking Scores (Four week rolling average ending January 17th, 2014, n=300)



www.nanosresearch.com

The Nanos Party Power Index Tracking for the Prairies is based on a composite of the following public opinion measures: the national ballot, which party individuals would consider voting for, the top two choices for Prime Minister, and whether each party leader has good leadership qualities. There are wider margins of accuracy for regional subsamples.

Contact: Nik Nanos

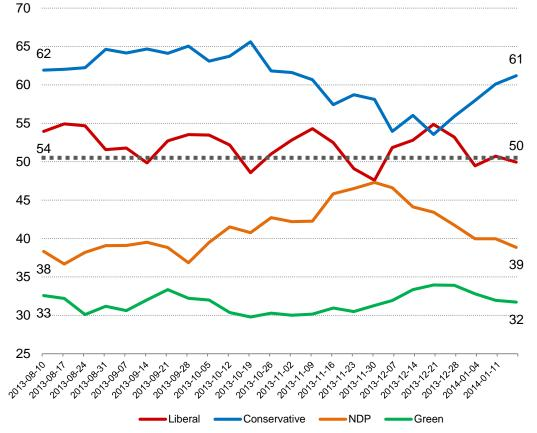
Ottawa: (613) 234-4666 x 237 Washington DC: (202) 697-9924 nnanos@nanosresearch.com



Download our app to get the latest Nanos Numbers streamed to your iPhone.



Prairies Weekly Index Tracking Scores (Four week rolling average ending January 17th, 2014, n=200)



The Nanos Party Power Index Tracking for BC is based on a composite of the following public opinion measures: the national ballot, which party individuals would consider voting for, the top two choices for Prime Minister, and whether each party leader has good leadership qualities. There are wider margins of accuracy for regional subsamples.

Contact: Nik Nanos

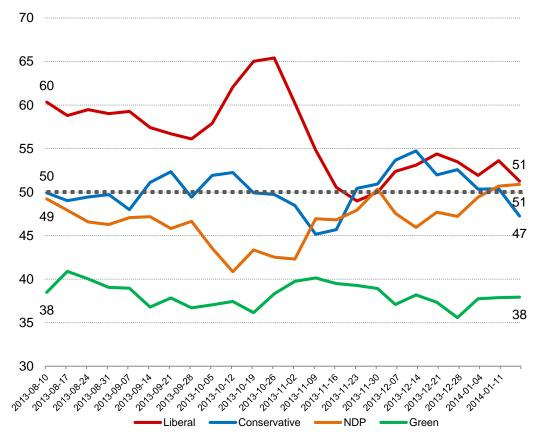
Ottawa: (613) 234-4666 x 237 Washington DC: (202) 697-9924 nnanos@nanosresearch.com



Download our app to get the latest Nanos Numbers streamed to your iPhone.

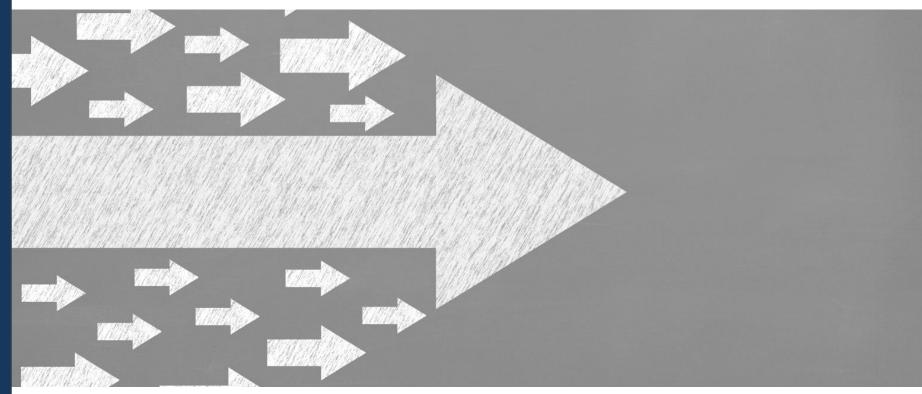


British Columbia Weekly Index Tracking Scores (Four week rolling average ending January 17th, 2014, n=152)



Party Power Index Tracking by Age

Nanos Weekly Tracking





The Nanos Party Power Index Tracking for the 18 to 29 age group is based on a composite of the following public opinion measures: the national ballot, which party individuals would consider voting for, the top two choices for Prime Minister, and whether each party leader has good leadership qualities. There are wider margins of accuracy for age subsamples.

Contact: Nik Nanos

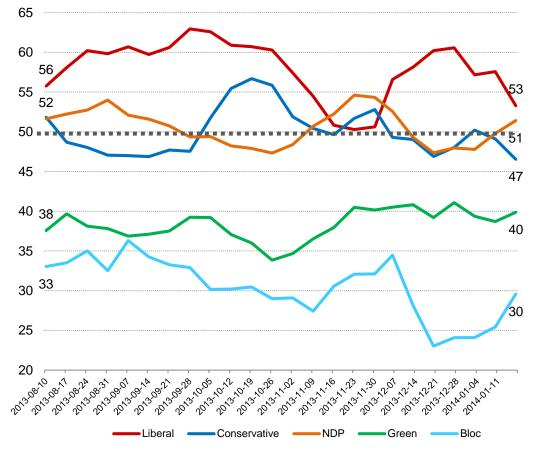
Ottawa: (613) 234-4666 x 237 Washington DC: (202) 697-9924 nnanos@nanosresearch.com



Download our app to get the latest Nanos Numbers streamed to your iPhone.



18 to 29 Weekly Index Tracking Scores (Four week rolling average ending January 17th, 2014, n=205)



The Nanos Party Power Index Tracking for the 30 to 39 age group is based on a composite of the following public opinion measures: the national ballot, which party individuals would consider voting for, the top two choices for Prime Minister, and whether each party leader has good leadership qualities. There are wider margins of accuracy for age subsamples.

Contact: Nik Nanos

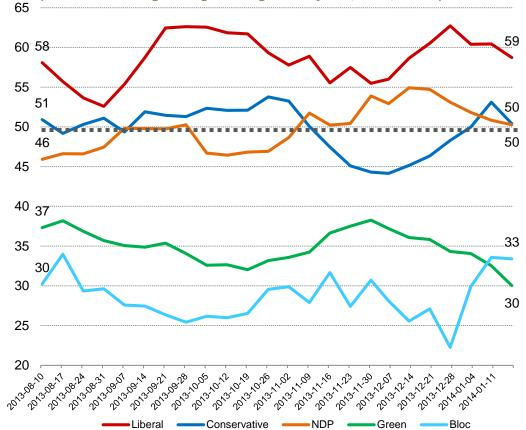
Ottawa: (613) 234-4666 x 237 Washington DC: (202) 697-9924 nnanos@nanosresearch.com



Download our app to get the latest Nanos Numbers streamed to your iPhone.



30 to 39 Weekly Index Tracking Scores (Four week rolling average ending January 17th, 2014, n=169)



The Nanos Party Power Index Tracking for the 40 to 49 age group is based on a composite of the following public opinion measures: the national ballot, which party individuals would consider voting for, the top two choices for PM, and whether each party leader has good leadership qualities. There are wider margins of accuracy for age subsamples.

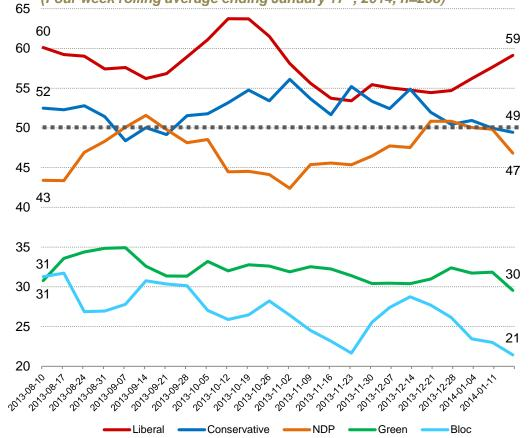
Contact: Nik Nanos

Ottawa: (613) 234-4666 x 237 Washington DC: (202) 697-9924 nnanos@nanosresearch.com

Download our app to get the latest Nanos Numbers streamed to your iPhone.



40 to 49 Weekly Index Tracking Scores (Four week rolling average ending January 17th, 2014, n=208)



The Nanos Party Power Index Tracking for the 50 to 59 age group is based on a composite of the following public opinion measures: the national ballot, which party individuals would consider voting for, the top two choices for Prime Minister, and whether each party leader has good leadership qualities. There are wider margins of accuracy for age subsamples.

Contact: Nik Nanos

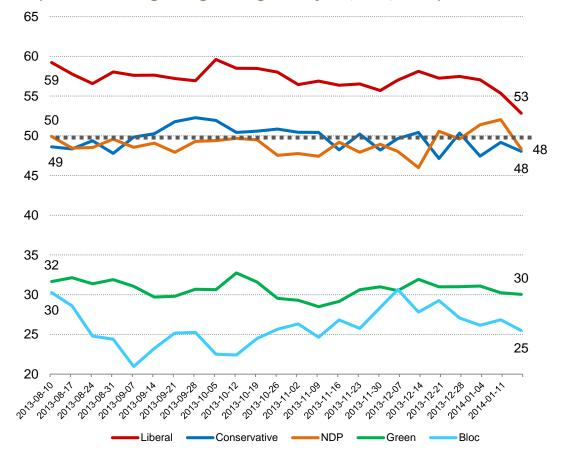
Ottawa: (613) 234-4666 x 237 Washington DC: (202) 697-9924 nnanos@nanosresearch.com



Download our app to get the latest Nanos Numbers streamed to your iPhone.



50 to 59 Weekly Index Tracking Scores (Four week rolling average ending January 17th, 2014, n=178)



The Nanos Party Power Index Tracking for the 60 plus age group is based on a composite of the following public opinion measures: the national ballot, which party individuals would consider voting for, the top two choices for Prime Minister, and whether each party leader has good leadership qualities. There are wider margins of accuracy for age subsamples.

Contact: Nik Nanos

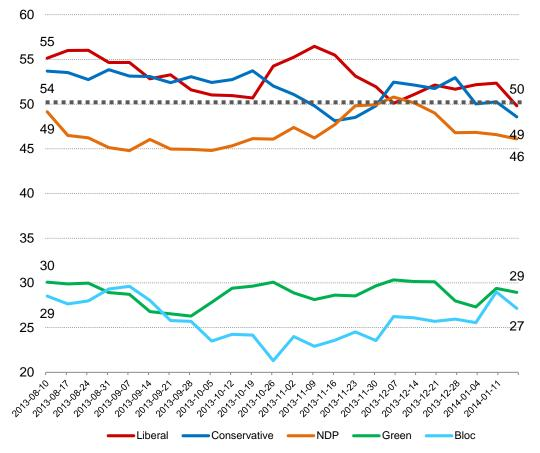
Ottawa: (613) 234-4666 x 237 Washington DC: (202) 697-9924 nnanos@nanosresearch.com



Download our app to get the latest Nanos Numbers streamed to your iPhone.



60 plus Weekly Index Tracking Scores (Four week rolling average ending January 17th, 2014, n=239)



Party Power Index Tracking by Gender

Nanos Weekly Tracking





The Nanos Party Power Index Tracking for males is based on a composite of the following public opinion measures: the national ballot, which party individuals would consider voting for, the top two choices for Prime Minister, and whether each party leader has good leadership qualities. There are wider margins of accuracy for gender subsamples.

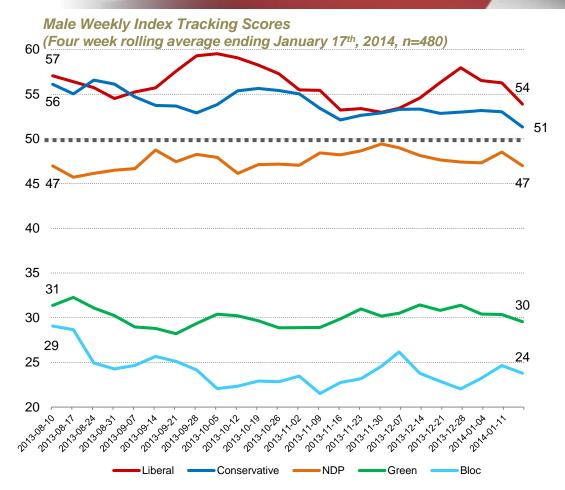
Contact: Nik Nanos

Ottawa: (613) 234-4666 x 237 Washington DC: (202) 697-9924 nnanos@nanosresearch.com



Download our app to get the latest Nanos Numbers streamed to your iPhone.





NANOS

 (\mathbf{n})

65

The Nanos Party Power Index Tracking for females is based on a composite of the following public opinion measures: the national ballot, which party individuals would consider voting for, the top two choices for Prime Minister, and whether each party leader has good leadership qualities. There are wider margins of accuracy for gender subsamples.

Contact: Nik Nanos

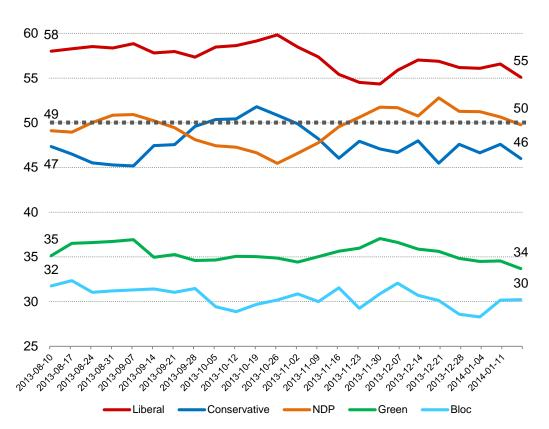
Ottawa: (613) 234-4666 x 237 Washington DC: (202) 697-9924 nnanos@nanosresearch.com



Download our app to get the latest Nanos Numbers streamed to your iPhone.



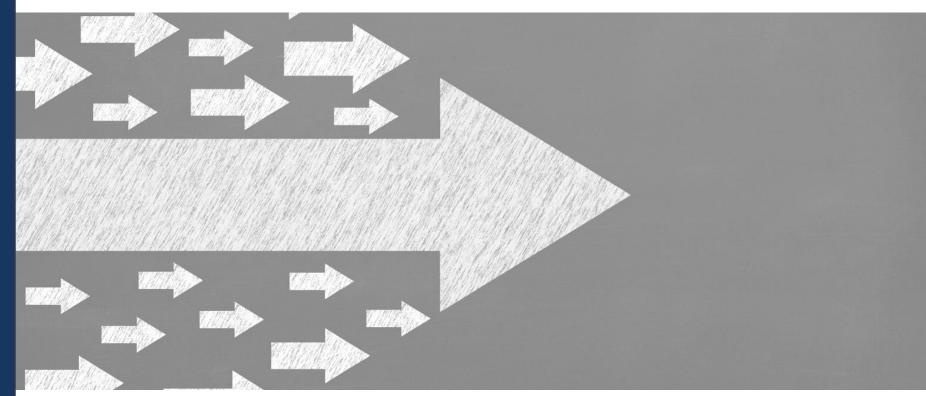
Female Weekly Index Tracking Scores (Four week rolling average ending January 17th, 2014, n=520)



) NANOS

National Political Tracking Numbers

Nanos Weekly Tracking





A proven track record of accuracy

National Ballot

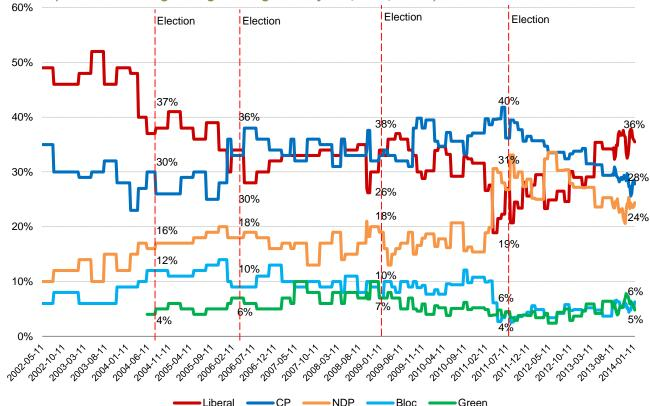
Question: For those parties you would consider voting for federally, could you please rank your top two current local preferences?

Contact: Nik Nanos

Ottawa: (613) 234-4666 x 237 Washington DC: (202) 697-9924 nnanos@nanosresearch.com

Download our app to get the latest Nanos Numbers streamed to your iPhone.

Weekly Tracking – First Ranked Choice (Four week rolling average ending January 17th, 2014, n=799)



ibera

National Issue

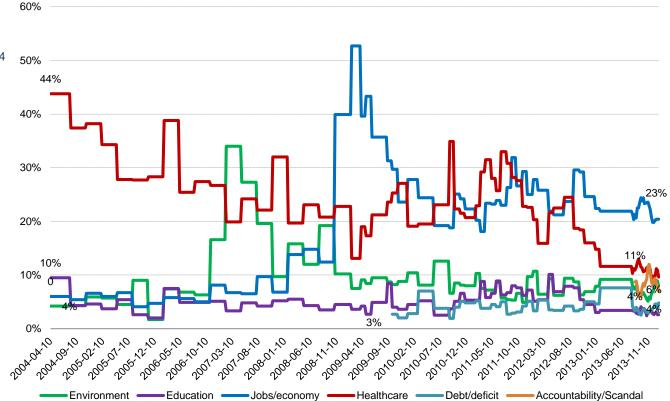
(n) NANOS

Question: What is your most important NATIONAL issue of concern?

Contact: Nik Nanos Ottawa: (613) 23

Ottawa: (613) 234-4666 x 237 Washington DC: (202) 697-9924 nnanos@nanosresearch.com

Download our app to get the latest Nanos Numbers streamed to your iPhone. Weekly Tracking (Four week rolling average ending January 17th, 2014, n=1,000)



Federal Party Accessible Voters

Nanos Weekly Tracking






A proven track record of accuracy

Consider Conservative(n) NANOS

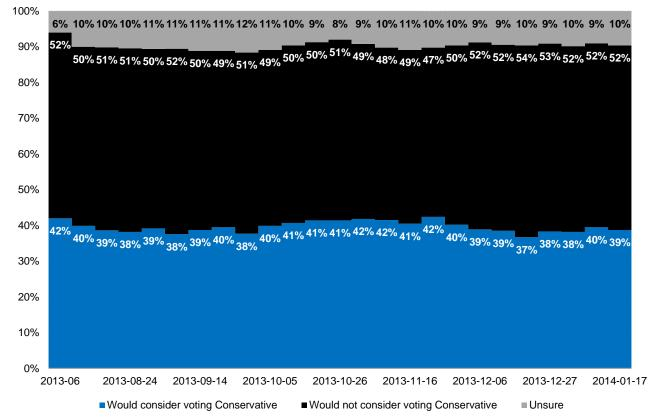
Question: For each of the following federal political parties, please tell me if you would consider or not consider voting for it. [RANDOMIZE] Conservative Party

Contact: Nik Nanos

Ottawa: (613) 234-4666 x 237 Washington DC: (202) 697-9924 nnanos@nanosresearch.com



National – Weekly Tracking (Four week rolling average ending January 17th, 2014, n=1,000)



Consider NDP

 Question: For each of the following federal political parties, please tell me if you would consider or not consider voting for it.

 [RANDOMIZE] NDP

Contact: Nik Nanos Ottawa: (613) 234-4666 x 237 Washington DC: (202) 697-9924 nnanos@nanosresearch.com

Download our app to get the latest Nanos Numbers streamed to your iPhone.



National – Weekly Tracking (Four week rolling average ending January 17th, 2014, n=1,000)

90% 30% ^{47% 48% 48%} 48% 47% 46% 44% 45% 45% ^{46% 48% 48% 49% 48% 49% 44% 44% 46% 48% 49% 49% 48% 47% 47%} 80% 70% 60% 50% 43% 43% 42% _{41%} 41% 42% 43% 43% 43% 43% ^{44%} 43% 42% 41% 40% 40% 42% 43% 43% 43% 40% 40% 40% 40% 41% 41% 30% 20% 10% 0% 2013-06 2013-08-24 2013-09-14 2013-10-05 2013-10-26 2013-11-16 2013-12-06 2013-12-27 2014-01-17 Would consider voting NDP Would not consider voting NDP ■ Unsure

12% 10% 10% 10% 11% 11% 12% 13% 12% 12% 11% 9% 10% 11% 12% 13% 13% 13% 12% 12% 12% 11% 12% 12% 12%

Consider Liberal

Question: For each of the following federal political parties, please tell me if you would consider or not consider voting for it. [RANDOMIZE] Liberal Party

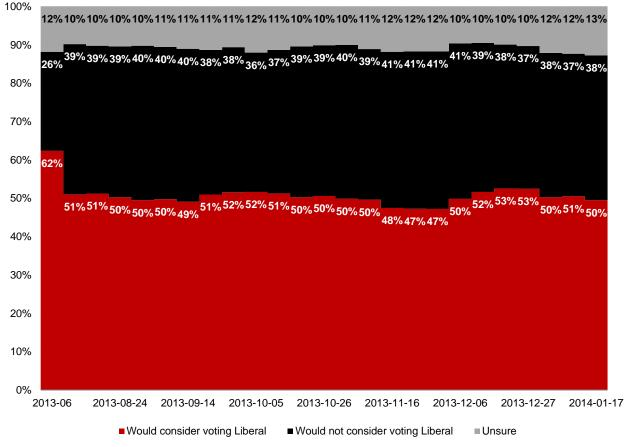
Contact: Nik Nanos

Ottawa: (613) 234-4666 x 237 Washington DC: (202) 697-9924 nnanos@nanosresearch.com

Download our app to get the latest Nanos Numbers streamed to your iPhone.



National – Weekly Tracking (Four week rolling average ending January 17th, 2014, n=1,000)



www.nanosresearch.com

Consider Bloc

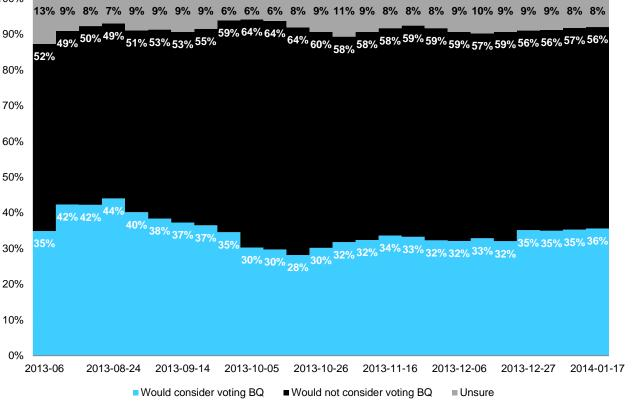
Question: For each of the following federal political parties, please tell me if you would consider or not consider voting for it. [RANDOMIZE] Bloc Québécois

Contact: Nik Nanos Ottawa: (613) 234-4666 x 237 Washington DC: (202) 697-9924 nnanos@nanosresearch.com

Download our app to get the latest Nanos Numbers streamed to your iPhone.



Quebec only – Weekly Tracking (Four week rolling average ending January 17th, 2014, n=248)



Consider Green

(n) NANOS

Question: For each of the following federalpolitical parties, please tell me if you wouldconsider or not consider voting for it.[RANDOMIZE] Green Party100%

Contact: Nik Nanos Ottawa: (613) 234-4666 x 237 Washington DC: (202) 697-9924 nnanos@nanosresearch.com

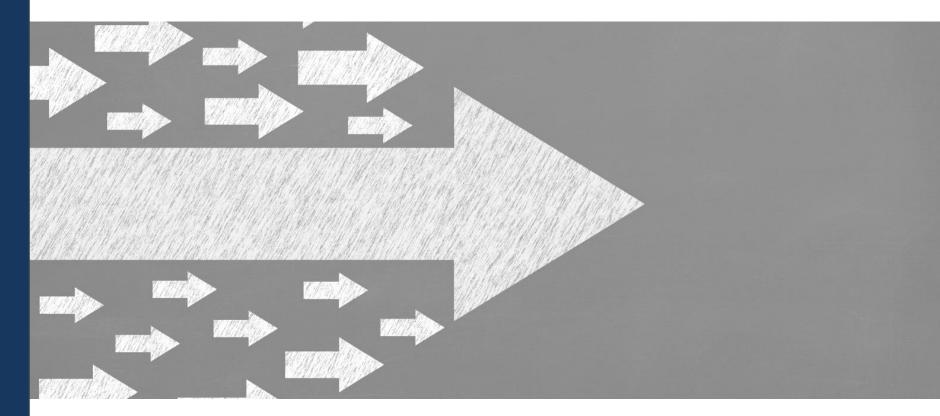
Download our app to get the latest Nanos Numbers streamed to your iPhone. National – Weekly Tracking (Four week rolling average ending January 17th, 2014, n=1,000)

16% 9% 10% 10% 11% 11% 12% 12% 12% 12% 11% 10% 10% 10% 10% 10% 10% 11% 10% 11% 10% 9% 11% 11% 11% 90% 63% 62% 62% 61% 62% 63% 63% 62% 63% 64% 66% 66% 63% 62% ^{61%} 60% 61% 62% ^{63% 64%} 63% 63% 63% 63% 46% 80% 70% 60% 50% 40% 38% 30% 30% 30% 29% 28% 27% 27% 27% 26% 26% 28%^{28%}27%^{27%}27%^{25%}24%^{26%26%26%26%} 27% 28% 24%24% 20% 10% 0% 2013-06 2013-08-24 2013-09-14 2013-10-05 2013-10-26 2013-11-16 2013-12-06 2013-12-27 2014-01-17 Would consider voting Green Would not consider voting Green ■Unsure

www.nanosresearch.com

Tracking on the Federal Political Leaders

Nanos Weekly Tracking





Winning solutions for decision-makers

Prime Minister

Question: Of the current federal political party leaders, could you please rank your top two current local preferences for Prime Minister? [ROTATE PARTY LEADERS]

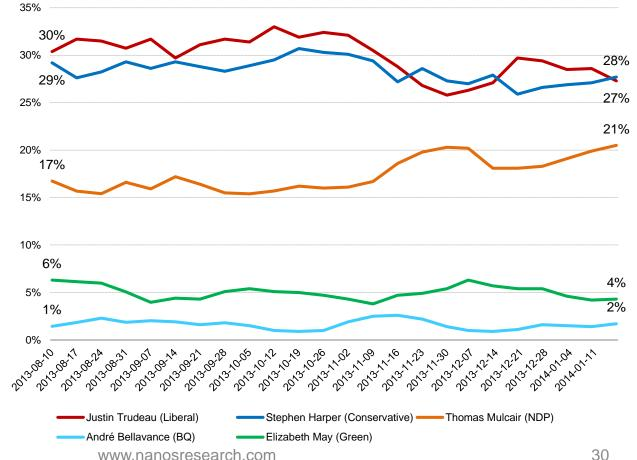
Contact: Nik Nanos

Ottawa: (613) 234-4666 x 237 Washington DC: (202) 697-9924 nnanos@nanosresearch.com

Download our app to get the latest Nanos Numbers streamed to your iPhone.



National – Weekly Tracking – First Ranked Choice (Four week rolling average ending January 17th, 2014, n=1,000)



Harper

Question: For each of the following federal political party leaders, do you think they have or do not have the qualities to be a good political leader? [RANDOMIZE] Stephen Harper

Contact: Nik Nanos

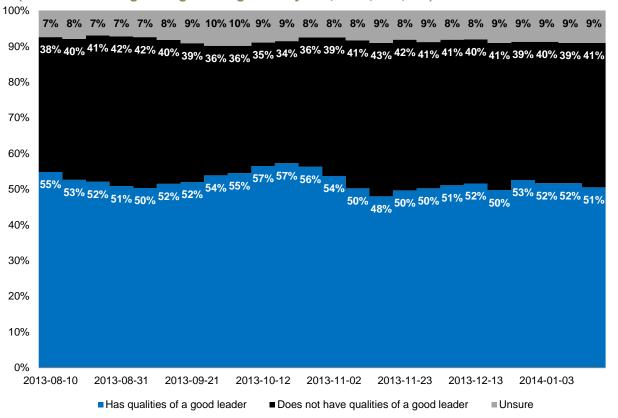
Ottawa: (613) 234-4666 x 237 Washington DC: (202) 697-9924 nnanos@nanosresearch.com

Download our app to get the latest Nanos Numbers streamed to your iPhone.



National – Weekly Tracking

(Four week rolling average ending January 17th, 2014, n=1,000)



Mulcair

Question: For each of the following federal political party leaders, do you think they have or do not have the qualities to be a good political leader? [RANDOMIZE] Thomas Mulcair

Contact: Nik Nanos

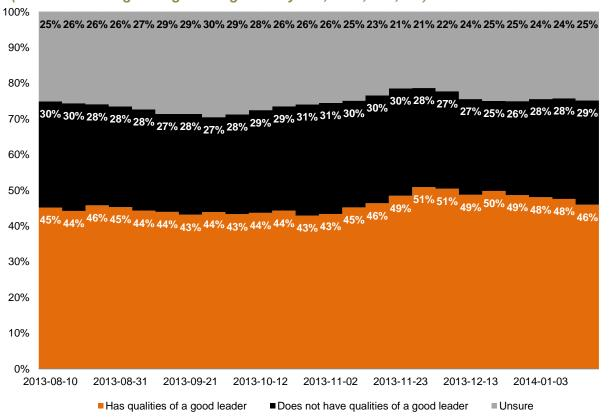
Ottawa: (613) 234-4666 x 237 Washington DC: (202) 697-9924 nnanos@nanosresearch.com



Download our app to get the latest Nanos Numbers streamed to your iPhone.



National – Weekly Tracking (Four week rolling average ending January 17th, 2014, n=1,000)



Trudeau

(n) NANOS

Question: For each of the following federal political party leaders, do you think they have or do not have the qualities to be a good political leader? [RANDOMIZE] Justin Trudeau

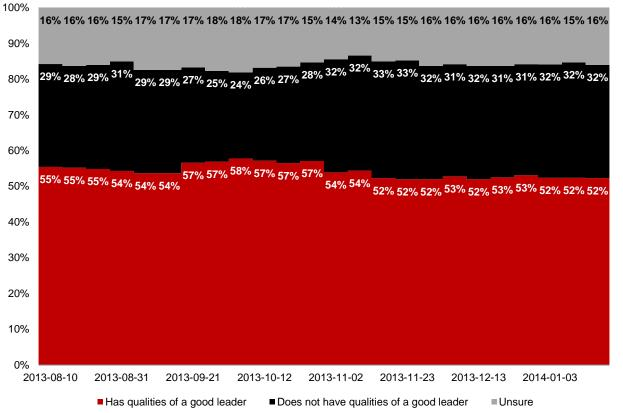
Contact: Nik Nanos

Ottawa: (613) 234-4666 x 237 Washington DC: (202) 697-9924 nnanos@nanosresearch.com



Download our app to get the latest Nanos Numbers streamed to your iPhone.





Bellavance

Question: For each of the following federal political party leaders, do you think they have or do not have the qualities to be a good political leader? [RANDOMIZE] André Bellavance

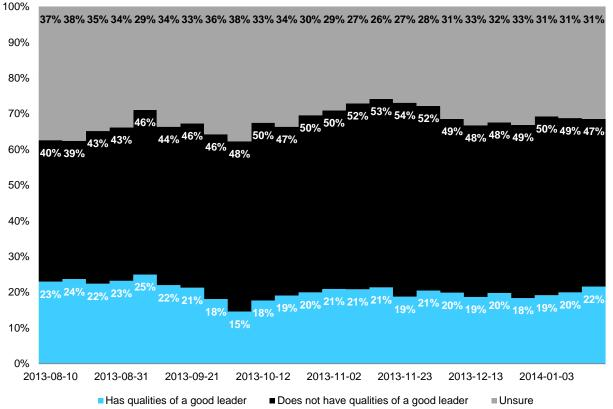
Contact: Nik Nanos

Ottawa: (613) 234-4666 x 237 Washington DC: (202) 697-9924 nnanos@nanosresearch.com

Download our app to get the latest Nanos Numbers streamed to your iPhone.



National – Weekly Tracking (Four week rolling average ending January 17th, 2014, n=248)



May

(n) NANOS

Question: For each of the following federal political party leaders, do you think they have or do not have the qualities to be a good political leader? [RANDOMIZE] Elizabeth May

Contact: Nik Nanos

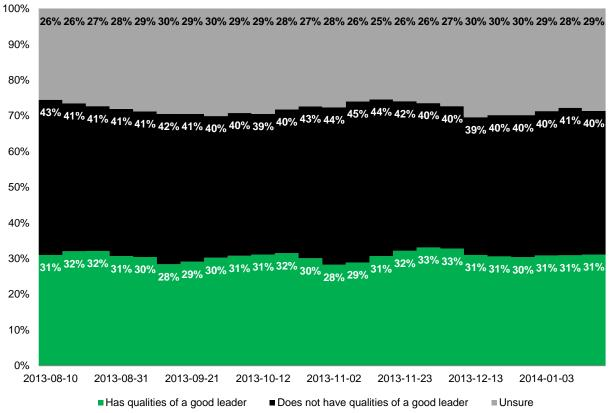
Ottawa: (613) 234-4666 x 237 Washington DC: (202) 697-9924 nnanos@nanosresearch.com



Download our app to get the latest Nanos Numbers streamed to your iPhone.



National – Weekly Tracking (Four week rolling average ending January 17th, 2014, n=1,000)



www.nanosresearch.com



Methodology

www.nanos.co

Survey Methodology

Download our app to get the latest Nanos Numbers streamed to your iPhone.



The Weekly Nanos Party Power Index Tracking is produced by the Nanos Research Corporation, headquartered in Canada, which operates in Canada and the United States. The data is based on random telephone interviews with 1,000 Canadians (land- and cell-lines), using a four week rolling average of 250 respondents each week, 18 years of age and over. The random sample of 1,000 respondents may be weighted using the latest census information for Canada. The interviews are compiled into a four week rolling average of 1,000 interviews, where each week the oldest group of 250 interviews is dropped and a new group of 250 interviews is added. The views of 1,000 respondents are compiled into a diffusion brand index for each party that goes from 0 to 100, where 0 means that the party has no brand strength and 100 means it has maximum brand strength. A score above 50 is an indication of brand strength for the party and its leader at this time.

The current report is based on a four week rolling average of Canadian opinion ending January 17th, 2014.

A random telephone survey of 1,000 Canadians is accurate 3.1 percentage points, plus or minus, 19 times out of 20.

About Nanos

Nanos is one of North America's most trusted research and strategy organizations. Our team of professionals is regularly called upon by senior executives to deliver superior intelligence and market advantage whether it be helping to chart a path forward, managing a reputation or brand risk or understanding the trends that drive success. Services range from traditional telephone surveys, through to elite in-depth interviews, online research and focus groups. Nanos clients range from Fortune 500 companies through to leading advocacy groups interested in understanding and shaping the public landscape. Whether it is understanding your brand or reputation, customer needs and satisfaction, engaging employees or testing new ads or products, Nanos provides insight you can trust.



View our brochure

Nik Nanos FMRIA

Chairman, Nanos Research Group Ottawa (613) 234-4666 ext. 237 Washington DC (202) 697-9924 nnanos@nanosresearch.com